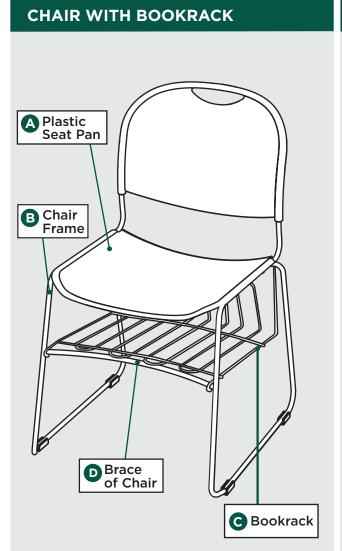
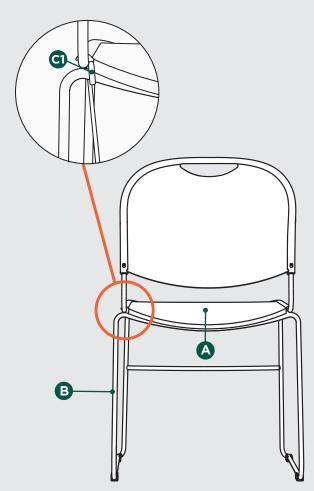


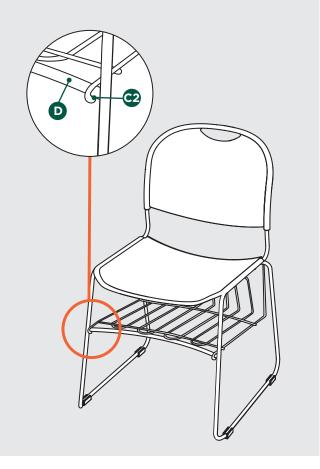
## National Public Seating ASSEMBLY INSTRUCTIONS BR85 | BOOKRACK INSTALLATION



Locate area between Plastic Seat Pan A and Chair Frame B and secure Rear Bookrack Hooks Co to Frame.



Secure Front Bookrack Hooks to Cross Brace of Chair D, starting with one side and then the other. Gentle pressure in an inward motion may be required to secure second side.



## Congratulations, your CHAIR WITH BOOKRACK is now assembled and ready to be used!

**Dear Customer,** Thank you for your purchase. Although extreme care goes into manufacturing & packaging of this product, mistakes are possible. If you encounter any missing parts or difficulty in assembly, please contact our customer service Toll Free at **1-800-261-4112** or **info@nationalpublicseating.com** for courteous & immediate resolution to your problem.