# **SWISS INSTRUMENTS**

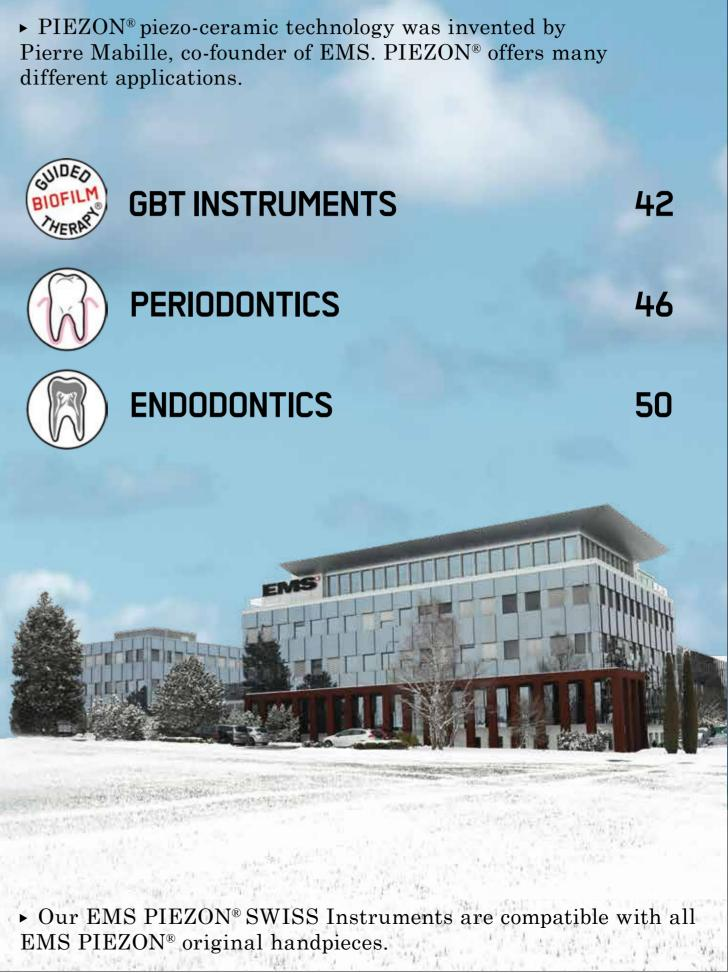
## **PIEZON**<sup>®</sup>

▶ The slogan "I feel good" was launched when EMS invented the PIEZON<sup>®</sup> NO PAIN PS Instrument.

"I FEEL GOOD"







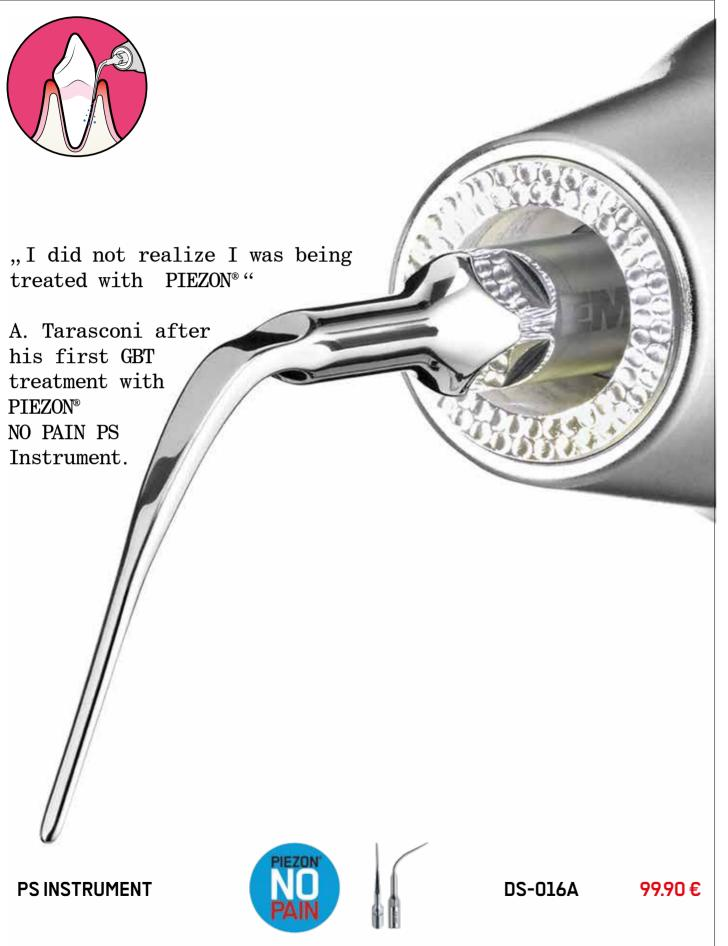
#### **DID YOU KNOW?**

The prestigious Swiss watchmaker Jaeger Lecoultre was the first supplier of EMS Swiss Instruments when EMS was still a startup long before the Company's EMS Research Center and Manufacture was built in Nyon, Switzerland.

LE SENTIER



# **PIEZON<sup>®</sup> PS INSTRUMENT**



## **NEARLY ALL SITUATIONS**



PIEZON

- Universal instrument
- Supra- and subgingivalBest interproximal
- access
- Optimum comfort
- Minimally invasive



## **ONLY USE THE ORIGINAL**

Following the FDI International Dental Federation statement on "Non Compliant Dental Products", please be aware that EMS devices have been designed and tested for the exclusive use with EMS PIEZON<sup>®</sup> instruments.

Using so-called "compatible" tips may harm your patient and cause damage to the handpiece connection.

One single EMS PS Instrument is designed for up to 3000 treatments. Minimal invasiveness = very limited wear. Its cost is less than EUR 0.05 per treatment.

DIEZONTED

Due to their tight tolerances, original instruments and handpieces deliver maximum lifetime and safe treatment. Warranties do not apply to handpieces damaged by non-original instruments.







# PERIODONTICS

### **PS INSTRUMENT**

Universal instrument for sub- and supragingival PIEZON®. Best interproximal access suitable in 95% of all cases.

## **PI INSTRUMENT**

Implant cleaning. The plastic covered instrument maintains the integrity of implant and restoration surfaces. Place the PI Instrument on the 120° file holder (see below).

## **FILE HOLDER 120°**

For PI Instruments and a whole lot more.

## **PINSTRUMENT**

Hard supra- and subgingival calculus removal up to 4 mm.



## **A INSTRUMENT**

Hard calculus removal, supragingival only.

## **PL1 INSTRUMENT**

Easier approximal, mesial and distal access, supra- and subgingival.

## **PL2 INSTRUMENT**

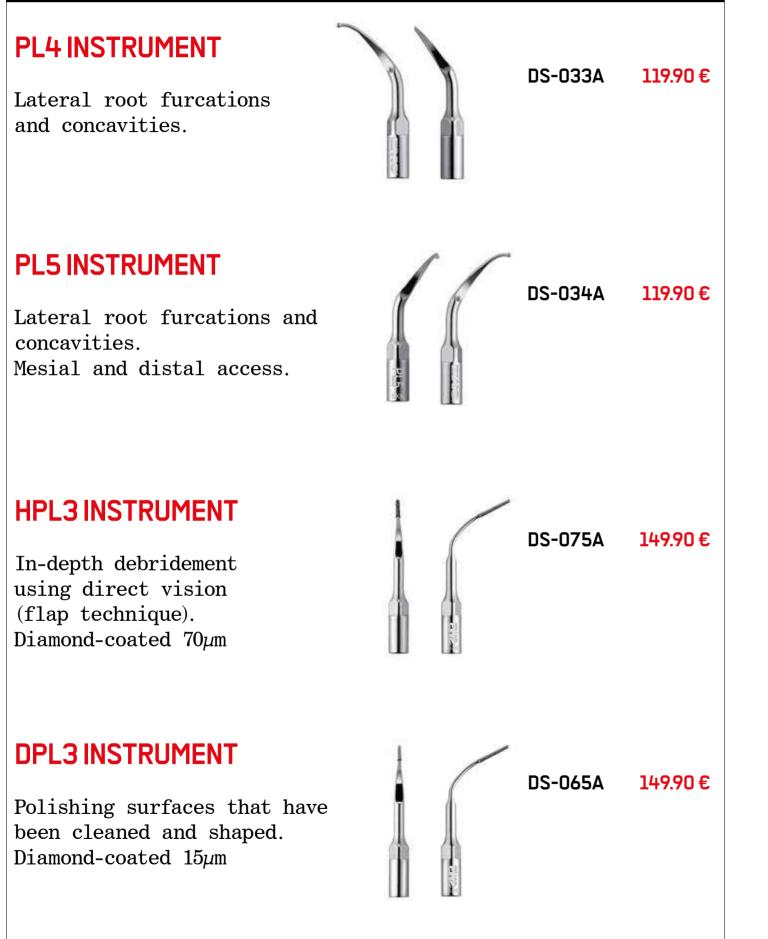
Easier approximal, mesial and distal access, supra- and subgingival.

#### **BINSTRUMENT**

Large deposit removal. For cleaning lingual surfaces with heavy stains and calculus.



# PERIODONTICS



### **PL3 INSTRUMENT**

Irrigation and disinfection of pockets.

## **PIEZON® APPLICATION**

Includes:

- A, P, PS Instruments
- Piezon<sup>®</sup> LED handpiece
- 4 spare Light Guides



**PIEZON® APPLICATION** 



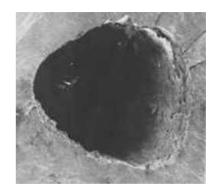


## **ENDODONTICS**

▶ PIEZON<sup>®</sup> is designed for endodontic procedures as a complement to rotary instrumentation. The table below is a step-by-step description of typical endodontic procedures. The added value of EMS PIEZON<sup>®</sup> is described for each step.

	STEP	APPLICATION	PIEZON® INSTRUMENT
	Option 1:	Pulp chamber access	/
	Option 2:	Cemented crown removal	EMS D
		Root canal cleaning and irrigation	EMS K-TYPE FILES EMS ESI
	Infected tissue removal in root canal	Access to root canal entry	EMS RT1
		Removal of broken files	EMS RT2 AND RT3
Y Y		Retrograde prepara- tion of root canal	EMS BERRUTI AND RE2
	Gutta-percha filling and sealing	Condensation of gutta-percha	EMS H

## **USE ORIGINAL EMS INSTRUMENTS ONLY**



▶ Comparison between root canal prepared with manual instruments (left) and the PIEZON<sup>®</sup> method (right).

## **PIEZON® ENDO APPLICATION**

▶ Start using common PIEZON<sup>®</sup> endo tools with our starter box application:

#### Includes:

- RT1 Instrument
- RT2 Instrument
- Endo complete set ISO
- Flat wrench
- 6 ESI 015 Instruments



#### **PIEZON® ENDO APPLICATION**

- T

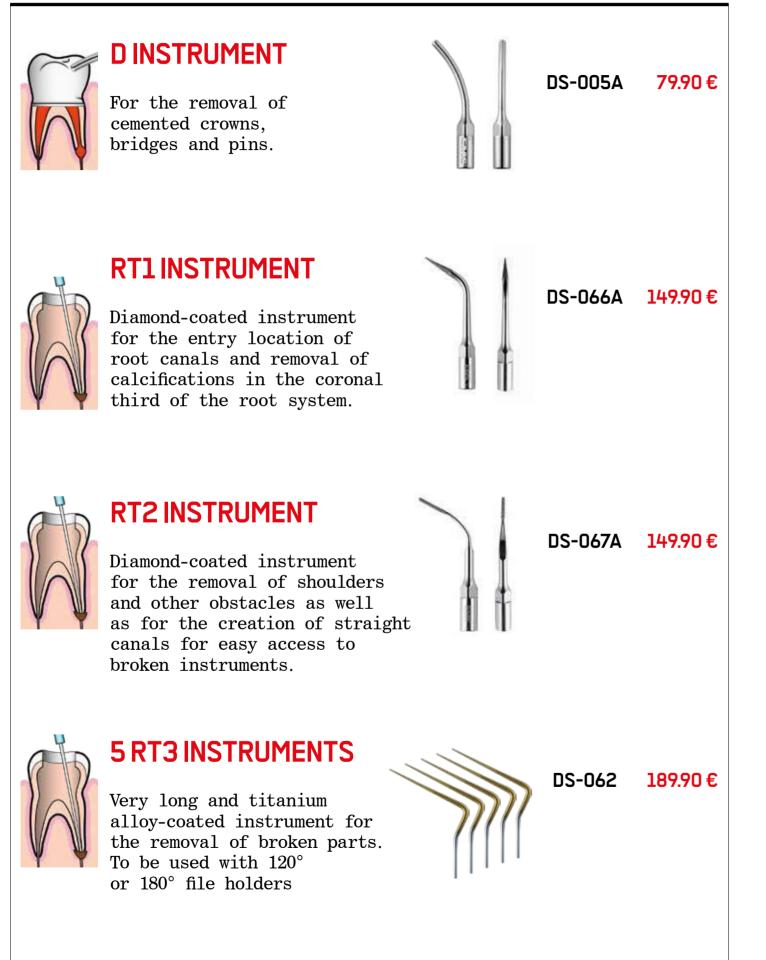
YYY



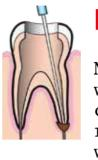




## PIEZON® AND ENDODONTIC APPLICATIONS



## PIEZON® AND ENDODONTIC APPLICATIONS



**ESI INSTRUMENT** 

Non-cutting NiTi instrument with safe round tip for effective cleaning and irrigation of the root canal system. To be used with  $90^{\circ}$  or  $120^{\circ}$  file holders.



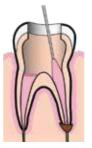
## 5 BERUTTI INSTRUMENTS

Diamond-coated instrument for retrograde root canal preparation. To be used with  $120^{\circ}$  or  $180^{\circ}$  file holders.



## **5 RE2 INSTRUMENTS**

Instrument for the preparation of retrograde root canal connecting isthmuses. To be used with  $120^{\circ}$  or  $180^{\circ}$  file holders



## **HINSTRUMENT**

For lateral thermal condensation of gutta-percha.

