#whdentalwerk (f) (☉) (m) (►) video.wh.com Now at your dealer or **wh.com**





Incredible inside & outside


New Lisa sterilizers Beyond expectations



Incredible inside

The new Lisa sterilizers from inside: isn't it wonderful? So many elements, so much incredible technology and so many parts, completely integrated, in the right place and ready to serve and fulfil the daily requirements of a high end B type sterilizer! Clearly this X-ray shows that everything works fine. However, we are very sure you will find something special in it. Call it new safety. New ergonomics. Revolutionary evolution.

Or let us make a suggestion: Call it Lisa, which equals full peace of mind in terms of infection prevention.



Incredible usability **EliSense**

Cycle status information, temperature information and all information to optimize both workflow and output at a glance.

X-ray image by Nick Veasey for W&H. Find out more about the incredible X-ray-work by artist Nick Veasey at nickveasey.com

Incredible traceability EliTrace

With EliTrace you will not only know exactly which cycles have been carried out at what time and date, but also which instruments were sterilized within this cycle.

Incredible performance **Eco Dry +**

Eco Dry + technology adapts the drying time to the mass of the load. This reduces the cycle time, increases the life span of your instruments and optimizes the energy consumption.



Incredible outside

The new Lisa sterilizers from outside: smooth surfaces, a fresh, ergonomic design – and an incredibly crystal clear colour display. Just a display – you might think. Well, in fact, you don't have to think anymore. Because the menu structure and the artificial intelligence behind it turns high end B type sterilizing into one of the most simple, comfortable and safest systems in the world. For full infection control within your daily work.

Incredible useability thanks to EliSense

Status Sense, Temperature Sense, Smart Sense: three incredible features, combined into EliSense for optimum workflow and output.

EliSense Smart Sense tells you

- > When to replace Multidem
- How to optimize drying
- > The status of the vacuum test temperature
- > When the next tests depending on
- local legal requirements are needed





EliSense Status Sense All the information you need

Cycle in progress The green lights flash.

Cycle finished The green lights are static.

Manual Cycle Stop Occurs every time you stop the cycle manually while progressing: The red lights flash.

Manual Cycle Stop finished The cycle error or manual stop has finished: The lights are static.

Chamber temperature cold The load can be handled: The blue lights are static.



EliSense Temperature Sense Safer work: EliSense doesn't only care for the well-being of the sterilizing process but also of yours: by warning you if you have already opened the door, but the load is still too hot to be touched.



Incredible usability **thanks to interface**

The new Lisa crystal clear colour touchscreen not only offers EliSense. It offers the entry to an intelligent menu structure with a wide range of options to make your daily work easier, faster, and more efficient.

Simple cycle selection

As soon as the Lisa is switched on, the home screen immediately displays the cycle selection.

Risk-free cycle selection

The custom cycle selection feature allows you to select which cycles are displayed on the home screen.

User guidance

Instruction is available with the help button in order to assist you during navigation.

Guided maintenance

A set of 3-D animations shows you the main maintenance operations step by step. Makes operation easy and straightforward.



Easy to use

The Lisa touch screen with intuitive menus offers a wide range of options to meet all your needs.

Intuitive navigation

Four logical groups of activities are displayed for swift and efficient navigation.



Incredible usability thanks to ergonomics

The revised design is setting optimized hygiene and ergonomic standards in modern dentistry.



Easy filling

A high capacity integrated funnel prevents water splashes during the water filling process.

Simple cleaning

Thanks to a smooth surface design with minimized gaps.

High convenience

An automatic water filling valve allows you to connect a demineralization system. Manual filling and draining are no longer required.

Fits everywhere

With the modular front feet, Lisa can be installed on the narrowest benches.

Practical design

Lisa can be built into a cabinet thanks to the optimized internal air circulation.

Effortless tank access

The tank cover can be easily removed without tools to clean the tank.



Incredible traceability thanks to EliTrace


Lisa sterilizers have always offered comprehensive traceability systems. With the new generation of Lisa sterilizers, we also now offer a new level of traceability: EliTrace. So in the future, you will not only know exactly which cycles have been carried out at what time and date, but also which instruments were sterilized within this cycle.



So as well as meeting possible upcoming legal requirements, this also gives you the opportunity to demonstrate to your patients the high hygiene standards of your practice. Besides this, there are some things which are too good to be changed: like the automatic documented sterilization protocol or the Lisa Mobile App, for Real Time Remote Monitoring.

High capacity

The high capacity USB drive automatically records the cycle reports for the entire life of Lisa.



Full traceability without extra software or computers: with Lisa EliTrace.

lisa

Step 1_Collecting data

The first step for full traceability is creating a data bank of all instruments and kits. This can be done directly by touching the screen - or via the extended Lisa Mobile App.

All types of instruments and kits are pre-installed. But there is also the possibility to create individual ones.

123

Step 2_Load identification There are three ways for load identification.

The first way: you preprint a certain amount of related barcode labels and put them into an organizer. When it comes to sterilizing, you simply attach the related barcode label to the pouch and scan it. Now the EliTrace system knows which instruments or kits are in the pouch.

The second way: you print one

label per instrument or kit, storing them so as to have them ready at any time. During loading, you scan and then print the final label to be added to the pouch.

The third way: directs you to the display, where you choose the related product or kit. Then you just need to press the print button on the display to get the related barcode label printed.





Step 3_Retrieval

After storing the sterilized instruments in their pouches, a simple scan of the barcode labels when at the dentist's chair shows you and your patient when the instruments or kits have been successfully sterilized.



Incredible traceability thanks to extended documentation

The new Lisa offers the possibility to trace back to the single instrument without any paper handling, dedicated computer or software. Find out why:



Customized to your needs Lisa's traceability menu offers a wide range of options to customize your own traceability system to your exact needs.

User identification

Allows you to digitally record the user who loaded and unloaded the sterilizer. Users are identified by a 6-digit PIN.

High capacity data logger

The high capacity USB drive automatically records the cycle reports for the entire life of Lisa.

Load release confirmation

This option digitally records the end user name and their confirmation of the successful sterilizationand/or test cycle.

Easy and practical

Lisa enables you to select the number of labels to be printed by LisaSafe either automatically or manually.

Convenient and economical

The Ethernet connection allows 4 Lisa sterilizers to share one LisaSafe label printer.



The Lisa Mobile App offers full optimization of traceability in your practice. This means greater security of the link between the sterilization cycle and the patient file.

Lisa Mobile App Lisa sterilizers on your mobile phone



EliTrace Database via Mobile App

Create the database for EliTrace via the Lisa Mobile App.

Real Time Remote Monitoring

Monitor up to 4 sterilizers with your smartphone or tablet in real time from any place within your practice.

Additional backup

The cycle database is also saved in your smartphone or tablet. This guarantees you an extra backup and enables you to check any cycle report at any time.

Barcode scanner onboard

Lisa Mobile App is able to retrieve cycle reports from a barcode label printed by LisaSafe. The barcode can be read with the smartphone camera.

User management

You are able to create and delete users and link pictures to them. The user list will be automatically updated on the sterilizer.

Incredible performance thanks to Eco Dry +

The advanced patented Eco Dry + technology adapts the drying time to the mass of the load. This reduces the cycle time, increases the life span of your instruments and optimizes the energy consumption.

🥑 eco dry +

Time saving

Type B cycles process and perfectly dry 2 KG OF LOAD IN LESS THAN 30 MINUTES.


Extends service life

Automatic adjustment of the drying time depending on the load reduces the heat exposure time. This extends the service life of your instruments.

Energy saving

The optimization of the drying time means reduced energy consumption. Making Lisa the »green solution«.

Reprocessing in less than 15 minutes!



Sterilization in 13 minutes

Wipe

disinfection

in 1 minute

Disinfect your instruments

before cleaning

and servicing by wiping them.

10"

With the Lisa fast cycle, the instruments can be removed from the sterilizer ready for use after only 13 minutes.



Technical



	LISA 17	LISA 22	
Series: Type:	Lisa VA131-17	Lisa VA131-22	
Chamber size:	17	22	
Power supply:	200–240 V AC; 50/60 Hz; 10 A	200–240 V AC; 50/60 Hz; 10 A	
Power consumption:	2.0–2.4 kW		
Overall dimension (w x h x d):	465 x 452 x 634 mm		
Weight (empty):	46 kg	47.5 kg	
Main/Used water tanks:	4.8/4.8		
Working range:	7 to 15 cycles		
Usable space in chamber (w x h x d) ⁽¹⁾ :	195 x 195 x 312 mm	195 x 195 x 400 mm	
Connection types:	1 Ethernet port, 5 USB ports, integrated automatic water filling valve		
(1) Usable space is referred to standard rack configuration.			

Lisa sterilizers were designed, certified and validated with the most stringent directives and standards:				
93/42/EEC Medical Device Directive	EN 13060 Small steam sterilizers	IEC 61010-1 Safety requirements		
2014/68/EU Pressure Equipment Directive	IEC 61326-1 Electromagnetic compatibility	IEC 61010-2-040 Specific requirements for steam sterilizer		
IEC 61770 Electric appliances connected to the water mains				

> The sterilizer can be validated according to EN ISO 17665-1

B-Prion 1	134	B-Universal 121	Fast cycle	
134°C		121°C	134°C	
18.5'		20.5'	3.5'	
🕖 eco dry +	Typical load	🅖 eco dry +	🥖 eco dry +	
utomatic from 36' to 57'	43'	40' to 67'	13' to 20'	
utomatic from 36' to 61'	43'	40' to 72'	13' to 21'	
y/typical 2 kg/maximum porous 1.5 kg y/typical 2 kg/maximum porous 2 kg			max. unwrapped 2 kg max. unwrapped 2 kg	
maximum 9 kg				
Helix/Bowie and Dick/Vacuum				
lder, 8 GB USB drive, door opening tool, factory test				

Safe, complete reprocessing thanks to W&H

Sterilization, hygiene and maintenance are increasingly important in the dental practice. W&H offers best practice hygiene protocols as a complete solution for processing your straight and contraangle handpieces and turbines.



W&H offers a wide range of accessories for optimization of the sterilization process. Minor extras lead to major results. Work in the practice is easier and your team saves time.

disinfectors

Maintenance devices

Sealing devices

It is all about **your demands**

For years W&H has been known as pioneer in terms of sterilization. Our biggest aim is to develop innovative, reliable and fast sterilizers, that fit perfectly into the individual practice environment and workflow. With our range of sterilizers we are able to offer the perfect sterilizer for each demand.

Find out more about our sterilizer family: now at your local dental dealer or at **wh.com**



W&H Sterilization Srl. Via Bolgara, 2 24060 Brusaporto (BG), Italy t +39 035-66 63 000 f +39 035-50 96 988 office.sterilization@wh.com wh.com