MIRKO COLEMBERG

CONSULTANT / MCT COLEMBERG.CH GMBH <u>MIRKO@COLEMBERG.CH</u> BLOG.COLEMBERG.CH / CONFIGMGR.CH @MIRKOCOLEMBERG

Peter Daalmans

CONSULTANT/ MVP IT-Concern <u>Peter.Daalmans@it-concern.nl</u> ConfigMgrBlog.com / wmug.nl @pdaalmans

Ten reasons to move to ConfigMgr 2012 R2 SP1



Configuration Manager



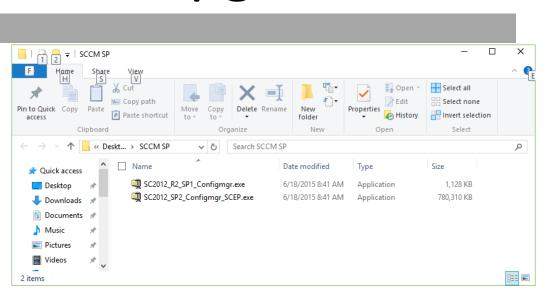
Agenda



- What and how do we need to upgrade?
- Ten reasons why to move to SCCM 2012 R2 SP1
- Reasons not to upgrade, yet....

Hey what do we need to upgrade?

- What do we need?
 - SCCM 2012 SP2?
 - SCCM 2012 R2 SP1?



- SCCM 2012 SP2 is the update itself
- SCCM 2012 R2 SP1 is a small package that enables (hidden) features in SCCM 2012 SP2 when coming from SCCM 2012 SP1
- You may want to install SCCM 2012 R2 CU5 before upgrading if you have over 10.000 deployments for legacy software packages. (scug.be/sccm)

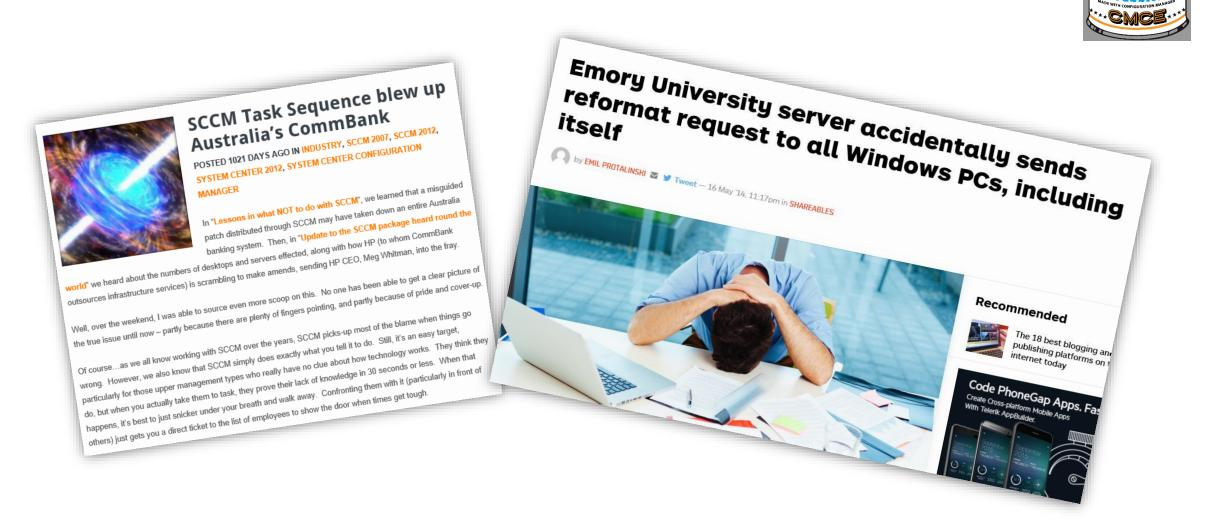
Hey what do we need to upgrade?

Starting point	Step 1	Step 2	Result
Fresh install	SCCM 2012 SP2		SCCM 2012 SP2
Fresh install	SCCM 2012 SP2	SCCM 2012 R2 SP1	SCCM 2012 R2 SP1
Fresh Install	SCCM 2012 R2	SCCM 2012 SP2	SCCM 2012 R2 SP1
SCCM 2012 SP1	SCCM 2012 SP2		SCCM 2012 SP2
SCCM 2012 SP1	SCCM 2012 SP2	SCCM 2012 R2 SP1	SCCM 2012 R2 SP1
SCCM 2012 R2	SCCM 2012 SP2		SCCM 2012 R2 SP1

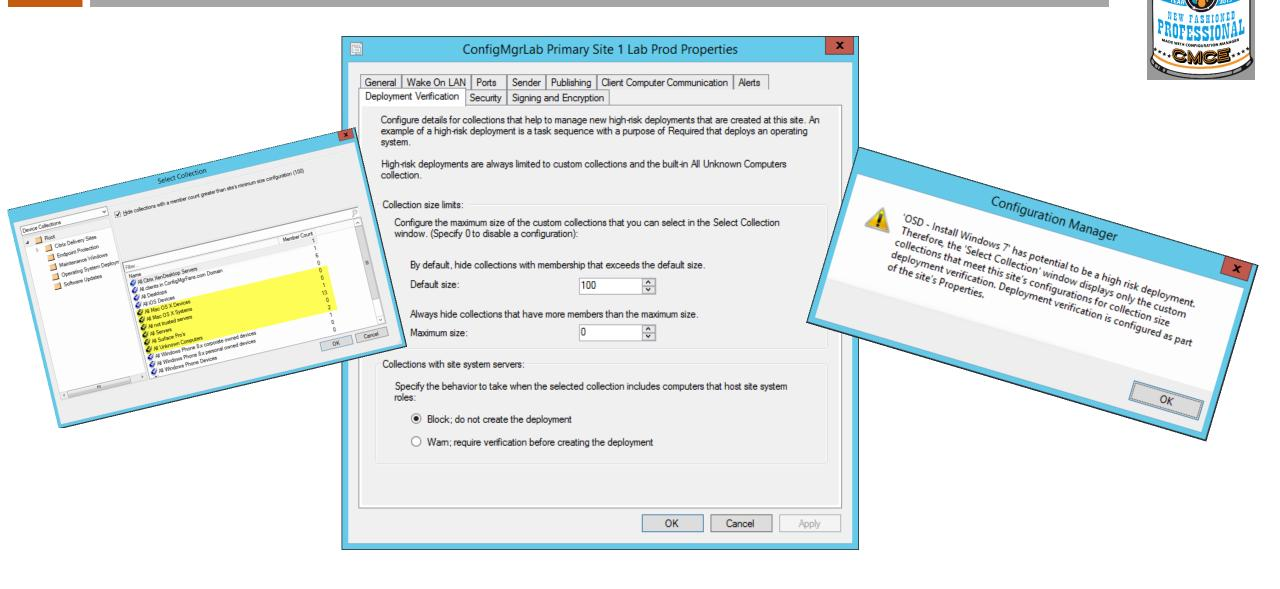
source: <u>http://blogs.technet.com/b/michaelgriswold/archive/2015/05/14/sccm-2012-sp2-and-r2sp1-from-here-to-there.aspx</u>



10. Monkey safety

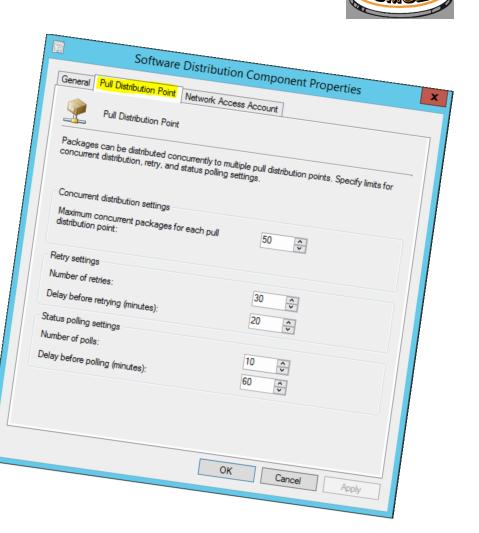


10. Monkey safety



9: Content Management

- RDC only used for files larger than 16KB.
- Pull-distribution points now have their own controls for concurrent distribution settings
- HTTPS source distribution points, a PKI enabled client on the computer that hosts the pull distribution point.
- Pull DP get automatic another Pull DP in the List
- If a content upload from a Site Server to a DP fails, it's now BITS regulated



8: Remote Device Actions

CONFIGURATION MANAGER

➢When managing mobile devices with SCCM you are now able to:

- ➢ passcode of a device
- View status of remote lock and reset passcode
- >What already was available;
 - ➢Block / unblock access of device to SCCM
 - ► Retire / Wipe a device

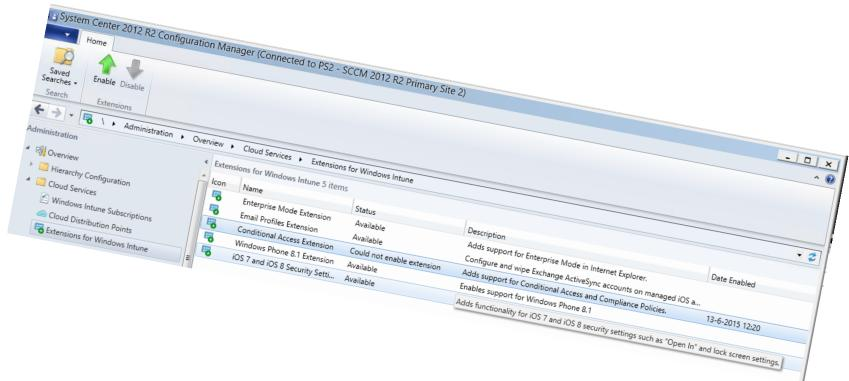
7: Where are my Intune Extensions?



The Extensions for Windows Microsoft Intune are merged in SCCM 2012 R2 SP1

≻New capabilities will arrive via the Extensions for Microsoft Intune

again



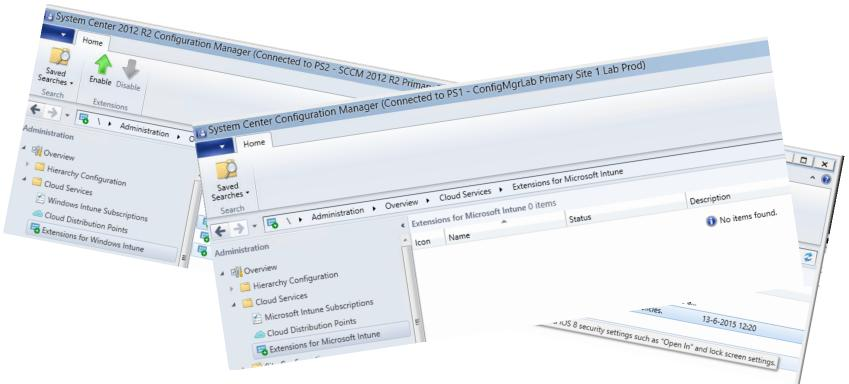
7: Where are my Intune Extensions?



The Extensions for Windows Microsoft Intune are merged in SCCM 2012 R2 SP1

≻New capabilities will arrive via the Extensions for Microsoft Intune

again





• You can now deploy Windows 10 to compatible devices in your hierarchy.

Wipe-and-Load

Traditional process

- Capture data and settings
- Deploy (custom) OS image
- Inject drivers
- Install apps
- Restore data and settings

Still an option for all scenarios

In-Place

Let Windows do the work

- Preserve all data, settings, apps, drivers
- Install (standard) OS image
- Restore everything

Recommended for existing devices (Windows 7/8/8.1)

Provisioning

Configure new devices

- Transform into an Enterprise
 device
- Remove extra items, add organizational apps and config

New capability for new devices

Windows Imaging and Configuration Designer			-	×
File 👻 🄁 Deploy 🗸				
Start Page				
Create	Recent projects			
(↓ New provisioning package		ProEnt Provisioning package Windows Common		
New desktop image customization	Demo Provisioning package Windows Common	Open		
	Test_1 Provisioning package Windows Common			





Windows 10 Will Change the Way You Deploy and Manage Windows

Configuration Manager & Intune, We've Got You Covered

Upgrade <u>vs</u> Refresh

Continue to use refresh (wipe and load) when...

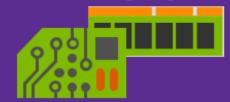
Configuration Drift/Change

Domain membershipLocal AdministratorsBulk application swap



Fundamental Change

- Disk partitioning
- BIOS -> UEFI
- x86 -> x64
- Base OS language



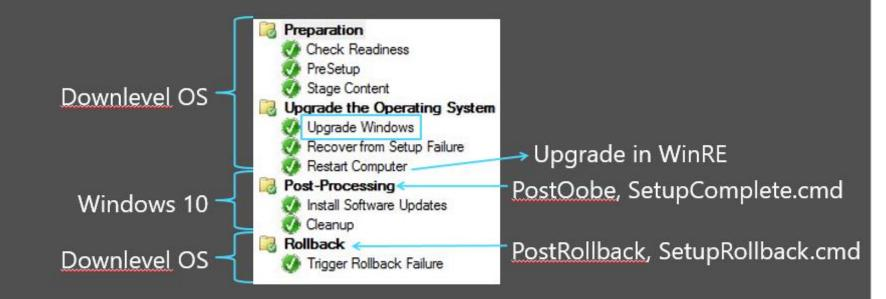
Custom Requirements

- WinPE offline operation
- Custom base image
- 3rd party disk encryption





Sample Task Sequence



Setup.exe /Auto Upgrade /Quiet /NoReboot /DynamicUpdate Disable /PostOobe SetupComplete.cmd /PostRollback SetupRollback.cmd



5: TS Support from Product Group



- Upgrade TS from Product Group
- ➤Scripts to run
- ➢New Setup.exe parameter
- During the TS deployed to a client (not PXE!)

Installation	Progress
1	Contoso Running: Windows 10 Upgrade
_	tion: Upgrade Windows

Installation Progress					
1	Contoso Running: Windows 10 Upgrade				
Running action: PreSetup					

Content for the win10 in-place upgrade Part1 Content for the win10 in-place upgrade Part2

5: TS Support from Product Group

	Windows vNext Upgrade 0	Copyright (c) Microsoft	. All rights reserved. CHQC			
	Win	dows vNext Upgra	de Task Sequence Editor			
1	Add • Remove	Properties Options				
ſ	Preparation	Туре:	Group			
	Preparation Check Readiness PreSetup Stage Content Upgrade the Operating System Upgrade Windows	Name: Description:	Preparation			
	 Recover from Setup Failure Restart Computer Post-Processing Install Software Updates Cleanup Rollback 	No settings are requi	red for this action.			



Content for the win10 in-place upgrade Part1

Content for the win10 in-place upgrade Part2

4: Automatic Client Upgrade



• Ability to exclude the servers

Create Settings Search Search	Set Security Scopes Classify Properties	Hierarchy Settings Properties General Client Approval and Conflicting Records Automatic Client Upgrade
← → ▼ 🖷 \ ► Administration ► Overvi	iew 🔸 Site Configuration 🔸 Sites 🔹 😴	Configure client installation settings.
Administration <	Sites 2 items	
 Overview 	Search Search Add Criteria -	Upgrade client automatically when new client updates are available Do not upgrade servers
Hierarchy Configuration	Icon Name Type Server Nam	
Cloud Services	🔋 CHQ - Contoso Headqu Primary site CM1.corp.c	Automatically upgrade clients within days: 7
 Site Configuration Site Set Client Client Secur Hierarchy Settings Distribution Points Distribution Point Groups Migration Site Servicing 	MD1 - MDT test Site Secondary site MDT1.corp	Last modified by: comp\administrator Latest version: 5.00.8239.1000 The count of Configuration Manager clients by client versions report can be used to view overall client compliance in the hierarchy. • These settings apply to all clients in the hierarchy. • Automatic client upgrades will not be installed until clients are assigned to a site that is the same version as the top-level site in the hierarchy. • Clients in slow or unreliable boundaries will not be upgraded automatically.
	General	Applied to Windows operating systems only. You can download clients for additional operating systems from the <u>Microsoft Download Center.</u>
Assets and Compliance	Site Code: CHQ Server Name: CM1.corp.contoso.com Install Directory: C:\Program Files\Microsoft Configur Manager	
Monitoring	Build Number: 8239	OK Cancel Apply

3: Preferred Management Points



		Hierar	chy Settings Prope	erties	x			
General C	lient Approval and	d Conflicting Records	Automatic Client Upgrad	de				
	Configure the settings for all sites in the hierarchy.							
Specify	Use a fallback site Specify a site in the hierarchy to which clients are assigned when they are installed by using automatic site assignment and they are not in a boundary group that has an assigned site.							
Fallbac	ck site:	CHQ-Contoso Headq	uarters		~			
Clients	s prefer to use ma	nagement points spec	fied in boundary groups		,			
				OK Cance	L Apply			
				UK Cance	Apply			

	Corp Boundary Group Properties						
neral References Security							
Site assignment							
✓ Use this boundary group for site assignment							
	mines the ConfigMgr site computer resources are assigned to during discovery. It also gr site that performs client push installation.						
Assigned site:	CHQ-Contoso Headquarters						
Select site system servers							
specified.							
and connecting clients is fas Site system servers:	ection to identify whether the network connection speed between the site system server st or slow.						
and connecting clients is fas Site system servers:	Site Connection						
and connecting clients is fas Site system servers: Filter Server Name	Site Connection						



2: Mobile Application Management



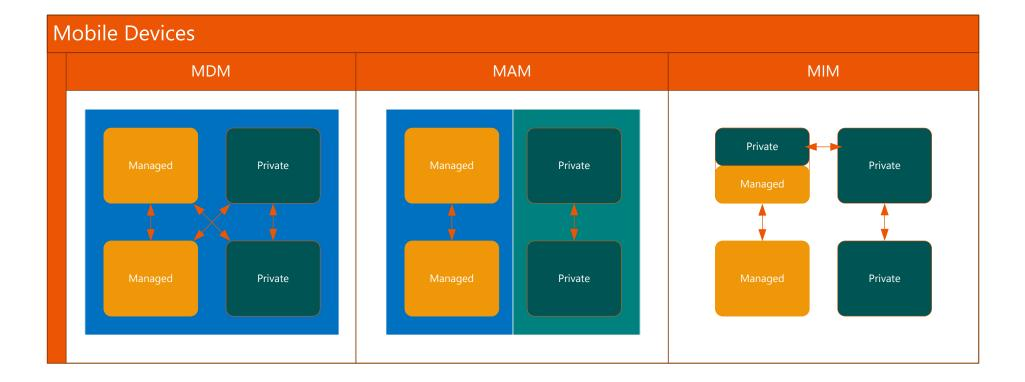
- Support for Mobile Application Management for
 - iOS Apps in the Store / LOB apps
 - Android Apps in the Store / LOB apps
 - See for a complete MAM enabled Store apps: <u>http://ref.ms/mam</u>

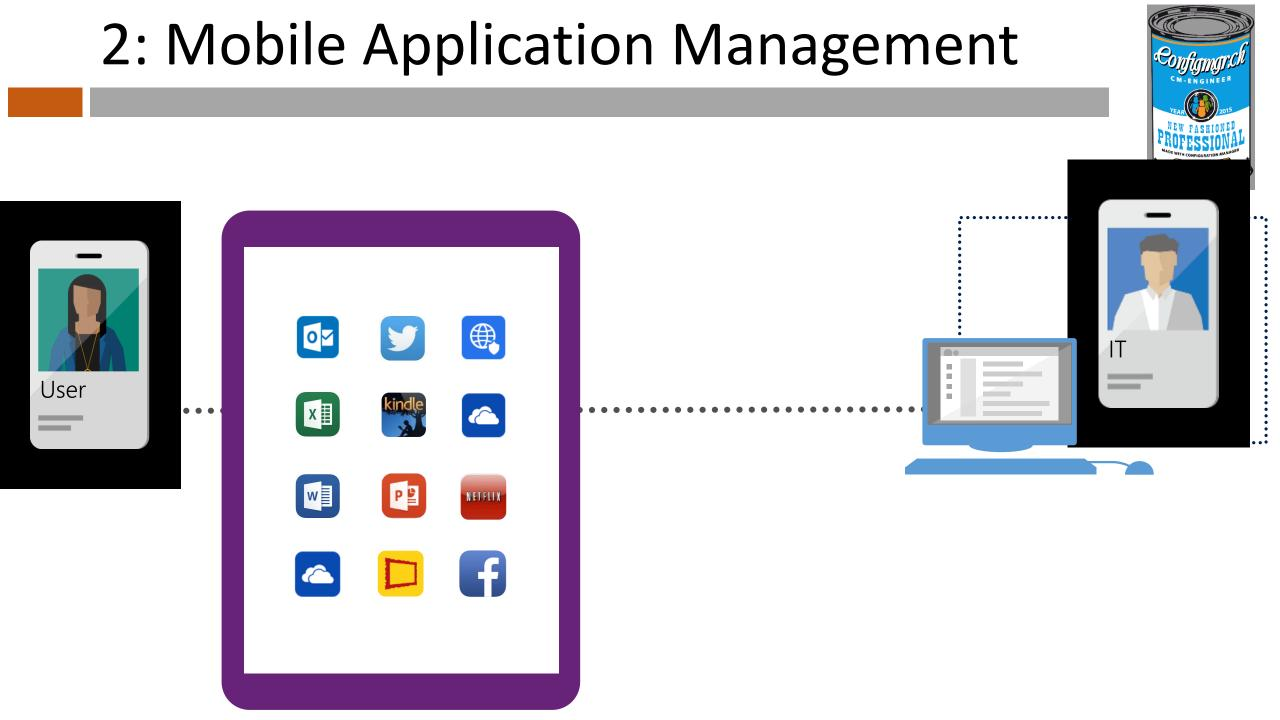
Also:

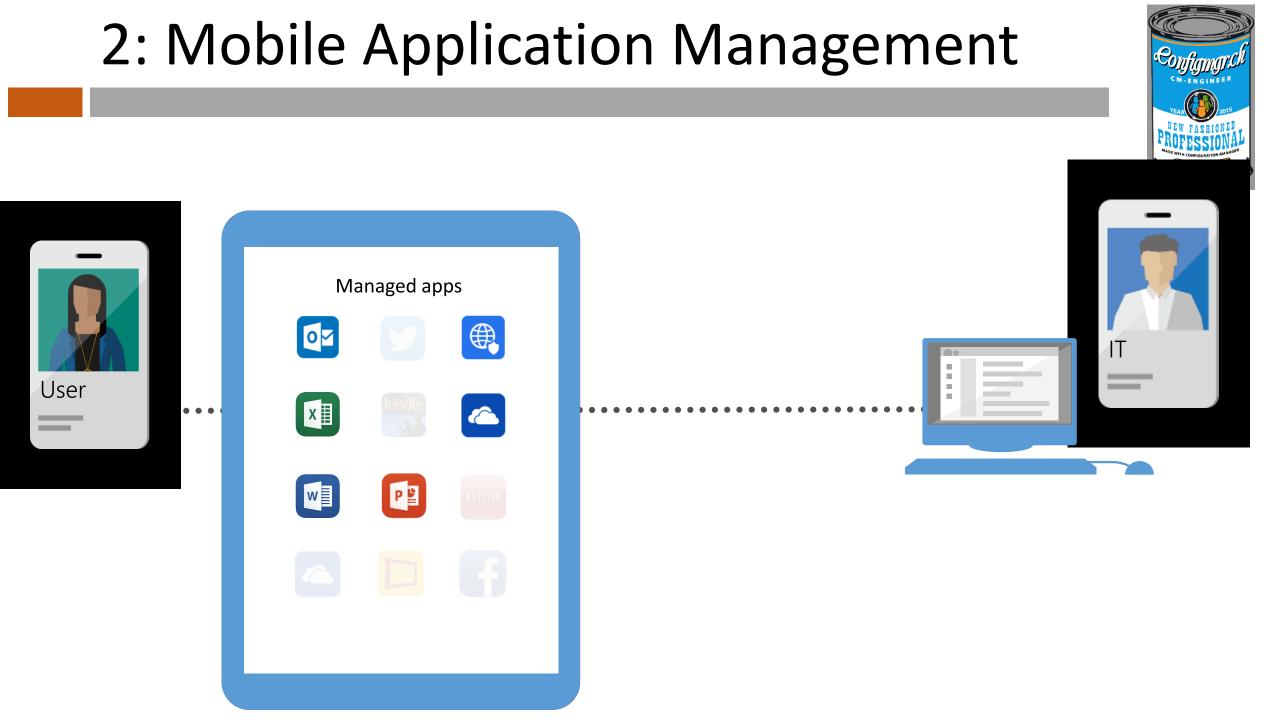
- Support for required install from iOS apps from the Apple Store
- Support for Samsung KNOX

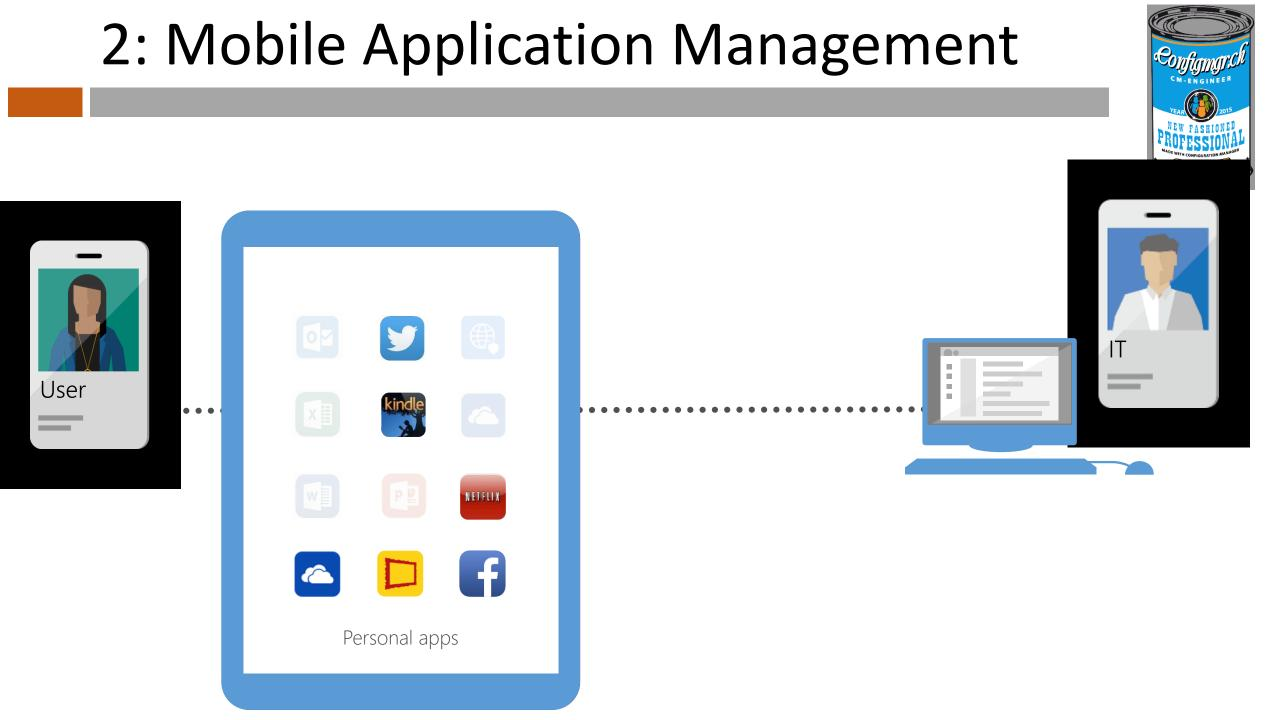
2: Mobile Application Management







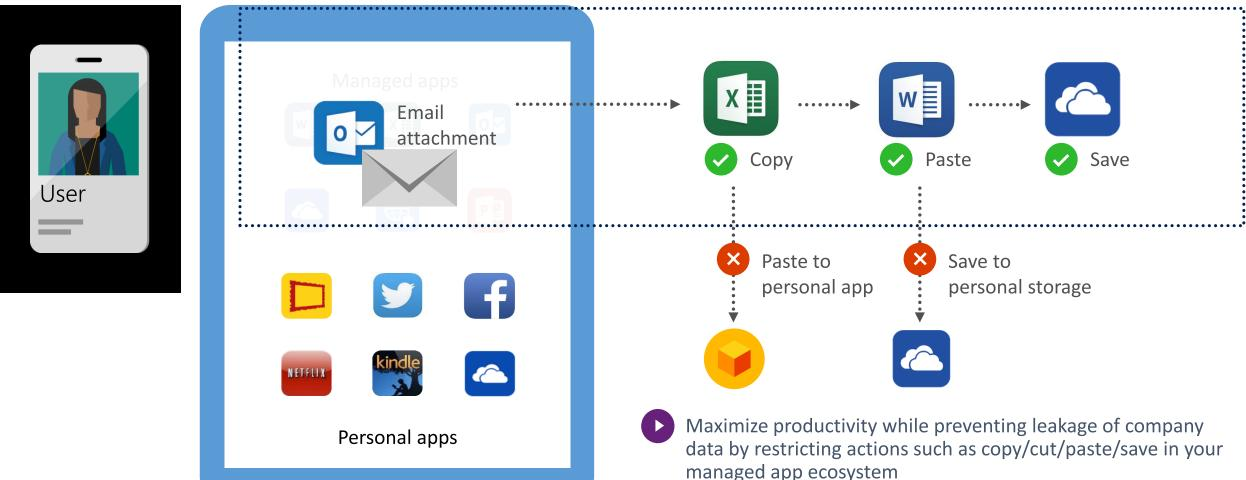




2: Mobile Application Management Managed apps 0 w 4T . User . . . P Œ Extend these capabilities to existing line-of-business apps using NETFLIX the Intune app wrapper Enable secure viewing of content using the Managed Browser, Personal apps PDF Viewer, AV Player, and Image Viewer apps

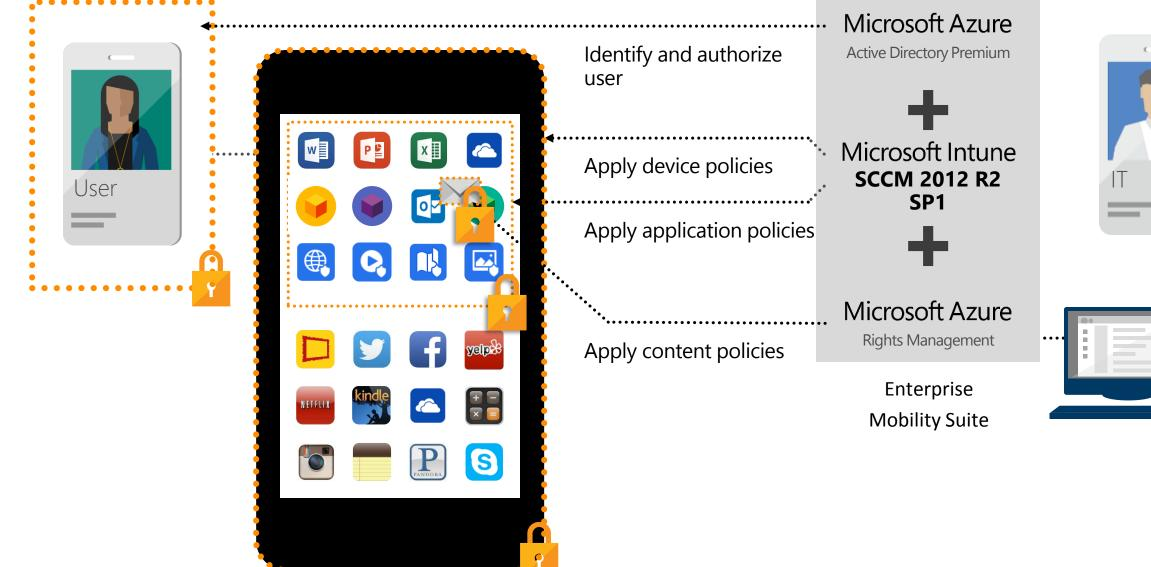
2: Mobile Application Management





2: Mobile Application Management

Consolidation: Multiple layers of data protection





- Windows 10 ADK support. (Install it first before SP2)
- Importing drivers new view. <u>Problem with timeout</u>
- notifies if you implement a TS with a OS that could cause damage.
- Multi Restarts during the Install
- RBA for standalone media.
- Enhanced audit messages for operating system deployment.
- OS Installer Package renamed to OS Upgrade Packages.
- TS USB media now supports larger than 32GB.

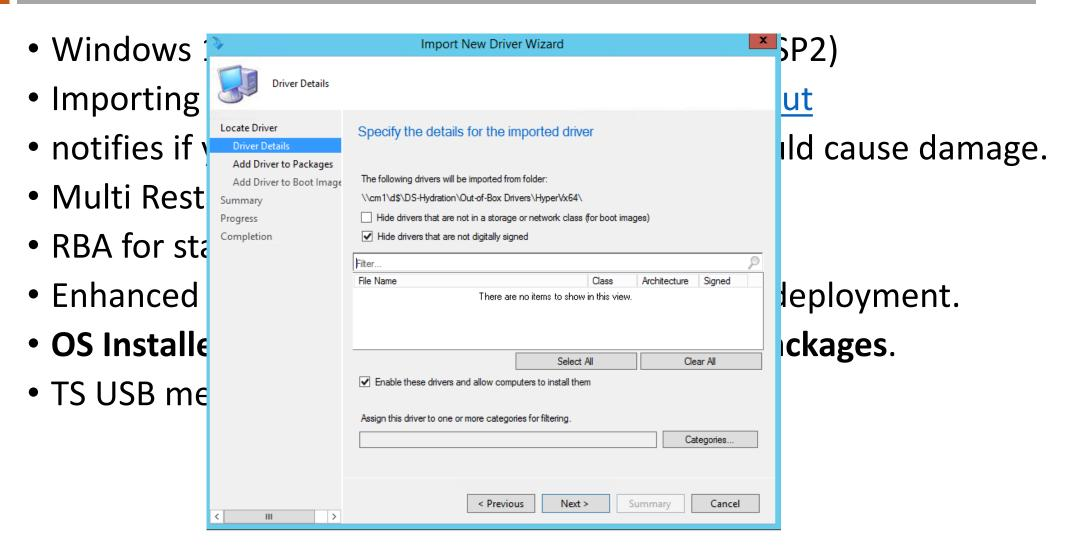


- Windows 10 ADK support. (Install it first before SP2)
- Importing drivers new view. Problem with timeout
- notifies if
- Multi Rest
- Validate Driver Information
 Validating file permissions and getting driver attributes ...

Ild cause damage.

- RBA for standalone media.
- Enhanced audit messages for operating system deployment.
- OS Installer Package renamed to OS Upgrade Packages.
- TS USB media now supports larger than 32GB.









- Importing
- notifies if
- Multi Rest
- RBA for sta
- Enhanced
- OS Installe
- TS USB me

Ð	Import New Driver Wizard				x	5P2)
Driver Details						ut
Locate Driver Driver Details Add Driver to Packages	Specify the details for the imported drive	er				Ild cause damage.
Add Driver to Boot Image	The following drivers will be imported from folder:					
Summary	$\label{eq:linear} $$ \ 1^{s}\ 0^{-1}d^{-$					
Progress	Hide drivers that are not in a storage or network class	for boot ima	ges)			
Completion	Hide drivers that are not digitally signed					
	Filter				P	
	File Name	Class	Architecture	Signed		
	✓ synth3dvsc.inf	System	x86, x64	No	^	lenlovment
	✓ wdmvsc.inf	System	x86, x64	No		
	✓ wfcvsc.inf	SCSIAd		No		
	wgencounter.inf	SYSTEM	x86, x64	No	~	leployment. I ckages .
	Select	Ali	Cle	ear All		
	 Enable these drivers and allow computers to install the 	n				
	Assign this driver to one or more categories for filtering.					
			Ca	tegories		
< III >	< Previous Next :	S	ummary	Cancel		



OSD - Install	Windows 8.1 plus App-v 5.1 Task Sequence Editor	_	x	
Add - Remove	Properties Options			
Check Readiness	Disa <u>b</u> le this step			
Use Toolkit Package Capture Files and Settings Install Operating System	Retry this step if computer unexpectedly restarts			
Restart in Windows PE Partition Disk 0	Number of times to retry: 2			
Set OSDPreserveDriveLetter varia Apply Operating System	Co <u>n</u> tinue on error			
Apply Windows Settings	Add Condition - X Remove X Remove All			
Apply Device Drivers Setup Operating System	There are no items to show in this view.			
Setup Windows and Configuration Install Updates				
Install Software Updates				

Why not to move to SCCM 2012 R2 SP1

CONTROLOGIO CM-ENGINEER CM-ENGINEER CM-ENGINEER CM-ENGINEER CM-ENGINEER CM-ENGINEER CM-ENGINEER CM-ENGINEER CM-ENGINEER

- When using distributed views (blog by Brian Mason)
- <u>App-V 5.0 SP2 HF4 apps</u>
- object replication manager
- <u>smsstatesystem has errors</u>
- Driver import, Konsole timeout
- <u>Deployment properties</u>
- <u>Client stop responding</u>

Help to improve SCCM and Intune

- Share your voice / ideas!
- <u>http://microsoftintune.uservoice.com/</u>
- <u>http://configurationmanager.uservoice.com/</u>





Questions





Weitere Infos



Digicomp Kurse neu

https://www.microsoft.com/learning/en-us/course.aspx?ID=20695A&Locale=en-us

https://www.microsoft.com/learning/en-us/course.aspx?ID=20696A&Locale=en-us

Danke



Herzlichen Dank

Mirko Colemberg @mirkocolemberg @configmgr_ch #cmce_ch blog.colemberg.ch

Bewertung der Session: Configmgr.ch

- Xing: <u>https://www.xing.com/net/cmce</u>
- Facebook: <u>https://www.facebook.com/groups/411231535670608/</u>
- Linkedin: <u>http://www.linkedin.com</u>
- Twitter: <u>https://twitter.com/configmgr_ch</u>

Nächster Event: Donnerstag 29. Oktober Digicomp Zürich