



E-Mail: <u>Sales@brahelectric.com</u> www.Brahelectric.com

PRODUCT DATA SHEET



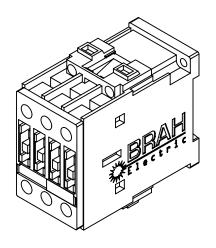
PART NUMBER – B3RT1024: BRAH Electric, aftermarket direct replacement contactors for Siemens 3RT1024, Sirius line, type 3RT, 3P, 3PH, 12A, 600V, 3HP @ 230V, 7.5HP @ 460V, 10HP @ 575V, complete with 120V AC coil, AC magnetic contactor, suitable for use with 3RT series motor control systems

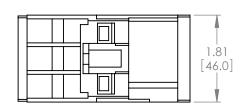
PRODUCT SPECIFICATIONS

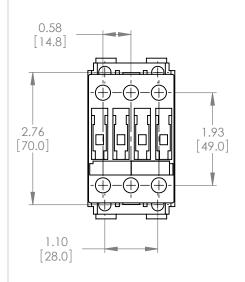
		TYPE	VALUE (UNIT	S) NOTES	COMMENTS
MAGNETIC CONTACTOR PART NO. B3RT1024		PHASE	3		
		POLES	3		
		VOLTAGE	600 (VAC)		
Voltage Selection Chart B3RT1024-XXXX		AMPERAGE	12 (A)	AC 3	
		COIL VOLTAGE MIN	4. 4		
B3RT1024 12	0VAC		120 (V)		
B3RT1024-1AB01 24	VAC	COIL VOLTAGE MAX	120 (\(\(\) \)		
B3RT1024-1AK61 12	0VAC	00/2 702//102 //// ()	120 (V)		
B3RT1024-1AP61 24	0VAC	MIN HP. RATING	3 (HP)	@ 230V	
B3RT1024-1AV61 48	0VAC	MAX HP RATING	10 (HP)	@ 575 (V)	

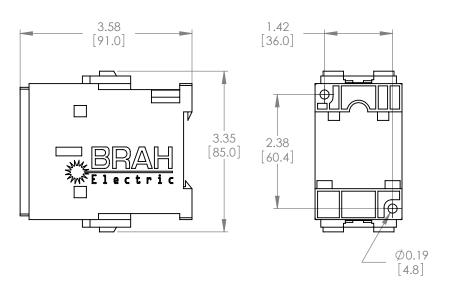
Warranty: All Products sold by BRAH Electric are guaranteed to be free of defect for a period of one year, under the condition that the product has been installed and operated properly. All items proven defective within the one year period will be replaced by BRAH Electric. In the event that we cannot provide a direct replacement, your monies will be refunded in full. We are not responsible for any consequential losses or damages outside of the defective product as well as any replacements or repairs performed by another party without our written authorization from BRAH Electric.

	REVISIONS						
ZON	REV.	DESCRIPTION	DATE	APPROVED			









WWW.BRAHELECTRIC.COM, 855-355-2724

* NOTE: BRAH ELECTRIC CONTACTOR B3RT1024 IS AN AFTERMARKET DIRECT REPLACMENT FOR TELEMECANIQUE 3RT1024, 3RT SERIES. SUITABLE FOR USE WITH 3RT SERIES MOTOR CONTROL SYSTEMS

THIRD ANGLE PROJECTION

PROPRIETARY AND CONFIDENTIAL

THE INFORMATION CONTAINED IN THIS DRAWING IS THE SOLE PROPERTY OF BRAH ELECTRIC. ANY REPRODUCTION IN PART OR AS A WHOLE WITHOUT THE WRITTEN PERMISSION OF BRAH ELECTRIC IS PROHIBITED.

UNLESS OTHERWISE NOTED

ALL DIMENSIONS ARE IN INCHES METRIC UNITS ARE DISPLAYED BENEATH IN [MM.]

MATERIAL

MOLDED PLASTIC CASE

N/A

DO NOT SCALE DRAWING



MAGNETIC CONTACTOR

SIZE DWG. NO. B3RT1024 REV. A

SCALE:1:2 WEIGHT: 3.2 LBS SHEET 1 OF 1