www.Brahelectric.com



# PRODUCT DATA SHEET



RATING PLUGS
Picture is for reference only,
Actual Kit may vary slightly

### PART NUMBER- BE-04SB400:

BE-04SB400, BRAH Electric, SB Series, type 04SB, substitute fixed rating plug element, rated for 400A, suitable for use with 400A – SBA, SBH, SBS insulated case circuit breaker frame types, for use with SB-EC, TL solid state electronic trip units, direct substitute rating plug for Siemens OEM 04SB400.

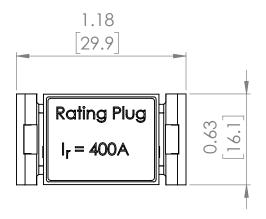
# **PRODUCT SPECIFICATIONS**

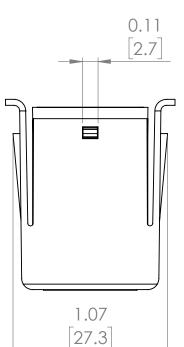
Manufacturer	BRAH Electric	
Sub-Category	Rating Plugs	
Family	SB Series	
Туре	04SB	
Type For	SBA, SBH, SBS	
OEM Manufacturer	Siemens	
OEM Part Number	04SB400	
Amperage Min	400	
Amperage Max	400	
Trip type	SB-EC, TL	

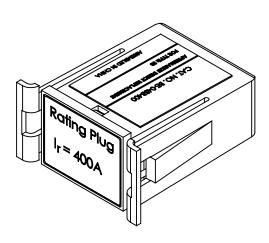
Warranty: All Products sold by BRAH Electric are guaranteed to be free of defect for a period of two years, under the condition that the product has been installed and operated properly. All items proven defective within the one year period will be replaced by BRAH Electric. In the event that we cannot provide a direct replacement, your monies will be refunded in full. We are not responsible for any consequential losses or damages outside of the defective product as well as any replacements or repairs performed by another party without our written authorization from BRAH Electric.

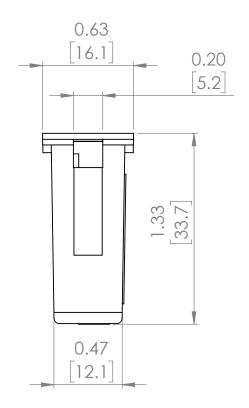
# **PRODUCT DIMENSIONS**

	REVISIONS					
ZONE REV. DESCRIPTION DATE APPRO	/( )NI= I	REV.	DESCRIPTION	DATE	APPROVED	









NOTE: BRAH ELECTRIC COILS
ARE A DIRECT REPLACEMENT
FOR SIEMENS SB SERIES,
400 AMP RATING PLUG, TYPE
04SB, SUITABLE FOR SIEMENS
SB SERIES 400 AMP INSULATED
FRAME TYPES SBA, SBH, SBS
EQUIPPED WITH SB-EC or TL
SERIES SOLID STATE
ELCTRONIC TRIP UNITS.

# WWW.BRAHELECTRIC.COM,

*855-355-2724* 



#### PROPRIETARY AND CONFIDENTIAL

THE INFORMATION CONTAINED IN THIS DRAWING IS THE SOLE PROPERTY OF BRAH ELECTRIC. ANY REPRODUCTION IN PART OR AS A WHOLE WITHOUT THE WRITTEN PERMISSION OF BRAH ELECTRIC IS PROHIBITED.

UNLESS OTHERWISE NOTED

ALL DIMENSIONS ARE IN INCHES
METRIC UNITS ARE DISPLAYED
BENEATH IN [ MM. ]

MATERIAL

FINISH

DO NOT SCALE DRAWING



**RATING PLUGS** 

SCALE:2:1 WEIGHT: SHEET 1 OF 1