

PRODUCT DATA SHEET



Contactors

Picture is for reference only, Actual Kit may vary slightly

Coil Voltage Selection Chart BLC2D50XXX

BLC2D50	110/120VAC
BLC2D5010	110/120VAC
BLC2D5010-B6	24VAC
BLC2D5010-B7	24VAC
BLC2D5010-G6	110/120VAC
BLC2D5010-G7	110/120VAC
BLC2D5010-M6	220VAC
BLC2D5010-M7	220VAC
BLC2D5010-Q6	380VAC
BLC2D5010-R7	440VAC
BLC2D5010-T6	480VAC
BLC2D5010-U6	240VAC
BLC2D5010-U7	240VAC

PART NUMBER- BLC2D5010-R7:

BRAH Electric, Tesys D, LC2D5010-R7, 80 amp, 600 volt, 3 pole, reversing contactor, complete with 440VAC control coil, 1 normally open auxiliary contact, suitable for use with Telemecanique TeSys D type LC2D, direct substitute contactor for Telemecanique OEM LC2D5010-R7

PRODUCT SPECIFICATIONS

Manufacturer	BRAH Electric		
Sub-Category	Telemecanique		
Family	Tesys D		
Type	LC2D, BLC2D		
Coil Voltage Min	440		
Coil Voltage Max	440		
Voltage	600		
Amperage	80		
Poles	3		
Phase	3		

Warranty: All Products sold by BRAH Electric are guaranteed to be free of defect for a period of two years, under the condition that the product has been installed and operated properly. All items proven defective within the one year period will be replaced by BRAH Electric. In the event that we cannot provide a direct replacement, your monies will be refunded in full. We are not responsible for any consequential losses or damages outside of the defective product as well as any replacements or repairs performed by another party without our written authorization from BRAH Electric.

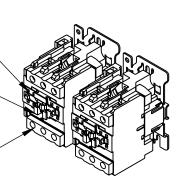
REVISIONS					
ZONE	REV.	DESCRIPTION	DATE	APPROVED	



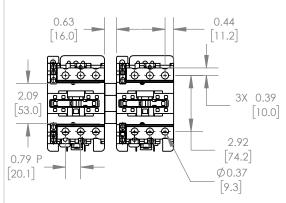
STOPS FOR ATTACHING FRONT MOUNTED ACCESORIES

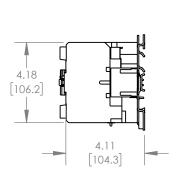
MOUNTING HOLES

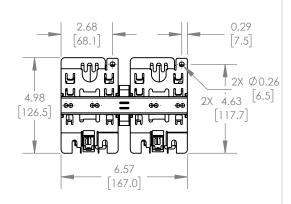
LOAD SIDE WIRE TERMINALS

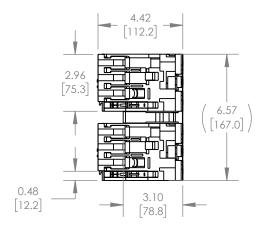


MOUNTING FIXTURES

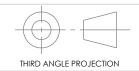








*NOTE: BRAH ELECTRIC CONTACTOR BLC2D5010-R7 IS AN AFTERMARKET DIRECT REPLACMENT FOR LC2D5010-R7, SERIES. SUITABLE FOR USE WITH LC2-D SERIES MOTOR CONTROL SYSTEMS



PROPRIETARY AND CONFIDENTIAL

THE INFORMATION CONTAINED IN THIS DRAWING IS THE SOLE PROPERTY OF BRAH ELECTRIC. ANY REPRODUCTION IN PART OR AS A WHOLE WITHOUT THE WRITTEN PERMISSION OF BRAH ELECTRIC IS PROHIBITED.

UNLESS OTHERWISE NOTED

ALL DIMENSIONS ARE IN INCHES METRIC UNITS ARE DISPLAYED BENEATH IN [MM.]

MATERIAL

MOLDED PLASTIC CASE

N/A

DO NOT SCALE DRAWING



MAGNETIC CONTACTOR

SCALE:1:5 WEIGHT: 3.2 LBS SHEET 1 OF 1