

Email - sales@brahelectric.com

www.brahelectric.com

## PRODUCT DATA SHEET



**Definite Purpose Contactor** 



ANSI/UL 508 Recognized component

**S** File: E486769

#### **ELITE SERIES**

## PART NUMBER - BDP1P40AXX(X)V

BRAH Electric UL approved, Definite purpose contactor, type BDP, Single phase, 1 Pole, 40 amp, Lug style terminal connection, complete with AC 50/60Hz coil; auxiliary contacts and selector switches sold separately.

## **PART NUMBER LEGEND**

## BDP1P40AXX(X)V

XX(X) V – Represents coil
Voltage Rating
24 V
120 V
240 V
277 V
380 V
480 V

(i.e. BDP1P40A120V)

## **Mechanical Data**

**Contact Termination:** 

40 FLA (Full Load Ampere) Models

Type: Box Lug with dual 0.250" (6.35mm) quick connects

Wire Size: 14-4 Cu/Al AWG Tightening Torque: 40 in.- lbs.

NOTE: Contactor with terminals of two-piece design are shipped with terminal screws left "up" to facilitate customer wiring. The customer must tighten the screws to the specified torque to achieve a reliable electric connection.

## **Contact Ratings**

FULL LOAD	NUMBER OF POLES	LINE VOLTAGE	LOCKED ROTOR AMPS	RESISTIVE AMPS RATING	MAXIMUM HORSEPOWER	
AMPS					VOLTAGE	SINGLE PHASE
		240/277	240	50	120	2
40	1	480	200	50	240	3
		600	160	50		

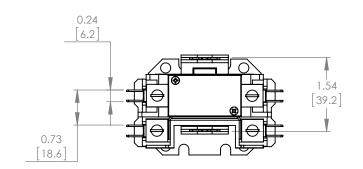
## **Coil Data**

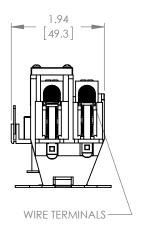
	1-POLE MODELS					
Nominal Coil Voltage	24	120	208/240	277	380	480
Maximum Pickup Volts	18	88	177	221	-	-
Drop–Out Volts Range	6-15	20-70	40-140	50-165	-	-
Nominal Inrush VA@50 Hz	22.5	22.5	22.5	22.5	-	-
Nominal Inrush VA@60 Hz	20	20	20	20	-	-
Nominal Sealed VA@50 Hz	7	7	7	7	-	-
Nominal Sealed VA@60 Hz	5.25	5.25	5.25	5.25	-	-
Nominal DC Resistance-Ohms	16.5	420	1850	2650	-	-

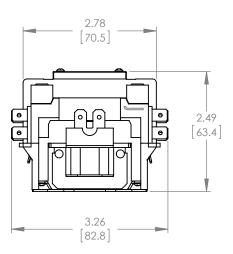
Warranty: All Products sold by BRAH Electric are guaranteed to be free of defect for a period of two years, under the condition that the product has been installed and operated properly. All items proven defective within the two year period will be replaced by BRAH Electric. We are not responsible for any consequential losses or damages outside of defective product as well as any replacements or repairs performed by another party without a written authorization from BRAH Electric.

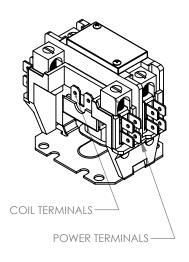
## PRODUCT DIMENSIONS

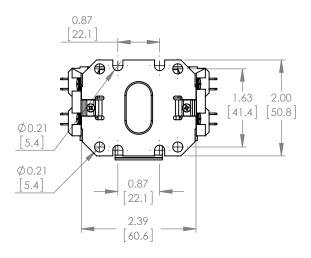
REVISIONS						
ZONE	REV.	DESCRIPTION	DATE	APPROVED		



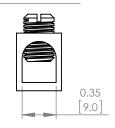






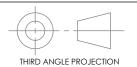


## **Termination**



Standard on 40 FLA Lug accepts 14-4 Cu/Al AWG

#### WWW.BRAHELECTRIC.COM, *855-355-2724*



# PROPRIETARY AND CONFIDENTIAL

THE INFORMATION CONTAINED IN THIS DRAWING IS THE SOLE PROPERTY OF BRAH ELECTRIC. ANY REPRODUCTION IN PART OR AS A WHOLE WITHOUT THE WRITTEN PERMISSION OF BRAH ELECTRIC IS PROHIBITED.

#### UNLESS OTHERWISE NOTED

ALL DIMENSIONS ARE IN INCHES METRIC UNITS ARE DISPLAYED BENEATH IN [ MM. ]

MATERIAL MOLDED PLASTIC CASE FINISH

DO NOT SCALE DRAWING



#### **DEFINITE PURPOSE CONTACTOR**

SIZE	DWG.	NO.	BDP1P40AXX(X	) ∨	A REV
SCAL	E:1:2		WEIGHT:	SHEET 1 OF 1	