

PRODUCT DATA SHEET

Email - sales@brahelectric.com www.brahelectric.com



Definite Purpose Contactor



ANSI/UL 508 Recognized component

S File: E486769

Mechanical Data

Contact Termination:

25 FLA (Full Load Ampere) Models

Type: #10-32 Screw with quad 0.250" (6.35mm) quick connects Wire Size: 16-8 AWG (Stranding must be split for 8AWG wire)

Tightening Torque: 25 in.-lbs.

NOTE: Contactor with terminals of two-piece design are shipped with terminal screws left "up" to facilitate customer wiring. The customer must tighten the screws to the specified torque to achieve a reliable electric connection.

Contact Ratings

FULL	NUMBER OF POLES	LINE VOLTAGE	LOCKED ROTOR AMPS	RESISTIVE AMPS RATING	MAXIMUM HORSEPOWER		
LOAD AMPS					VOLTAGE	SINGLE PHASE	THREE PHASE
					110/120	2	-
		240/277	150	35	200/208	-	7.5
25	3	480	125	35	240/277	5	10
		600	100	35	480	-	15
					600	-	20

Coil Data

	3-POLE MODELS					
Nominal Coil Voltage	24	120	208/240	277	380	480
Maximum Pickup Volts	18	88	177	220	-	384
Drop–Out Volts Range	6-15	20-70	40-140	65-185	-	150-270
Nominal Inrush VA@50 Hz	60	60	60	60	-	65
Nominal Inrush VA@60 Hz	53	53	53	53	-	53
Nominal Sealed VA@50 Hz	6.0	6.0	6.0	6.0	-	6.0
Nominal Sealed VA@60 Hz	5	5	5	5	-	5
Nominal DC Resistance-Ohms	7	180	720	950	-	3100

Warranty: All Products sold by BRAH Electric are guaranteed to be free of defect for a period of two years, under the condition that the product has been installed and operated properly. All items proven defective within the two year period will be replaced by BRAH Electric. We are not responsible for any consequential losses or damages outside of defective product as well as any replacements or repairs performed by another party without a written authorization from BRAH Electric.

ELITE SERIES

PART NUMBER - BDP3P25AXX(X)V

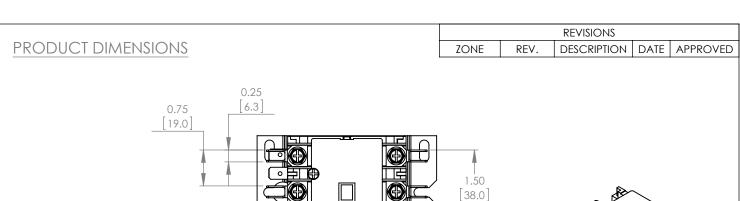
BRAH Electric UL approved, Definite purpose contactor, type BDP, Three phase, 3 Pole, 25 amp, screw style terminal connection, complete with AC 50/60Hz coil; auxiliary contacts and selector switches sold separately.

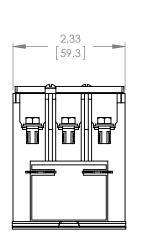
PART NUMBER LEGEND

BDP3P25AXX(X)V

Ī	XX(X) V – Represents coil
	Voltage Rating
I	24 V
ĺ	120 V
ĺ	240 V
ĺ	277 V
ĺ	380 V
Ī	480 V
•	

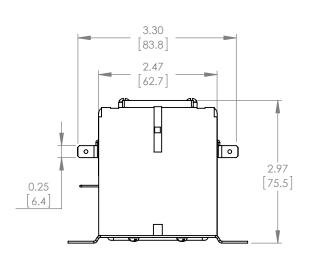
(i.e. BDP3P25A120V)

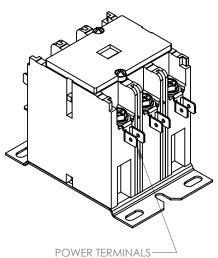


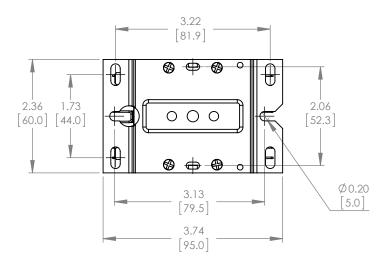


0.63

16.0







Termination

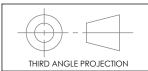


Standard on 25 FLA #10-32 CombinationPhillips, slotted & 5/16 Hex Head #12 Washer

WWW.BRAHELECTRIC.COM, 855-355-2724

0.03

0.8



PROPRIETARY AND CONFIDENTIAL

THE INFORMATION CONTAINED IN THIS DRAWING IS THE SOLE PROPERTY OF BRAH ELECTRIC. ANY REPRODUCTION IN PART OR AS A WHOLE WITHOUT THE WRITTEN PERMISSION OF BRAH ELECTRIC IS PROHIBITED.

UNLESS OTHERWISE NOTED

ALL DIMENSIONS ARE IN INCHES METRIC UNITS ARE DISPLAYED BENEATH IN [MM.]

MATERIAL MOLDED PLASTIC CASE

FINISH

DO NOT SCALE DRAWING



DEFINITE PURPOSE CONTACTOR

SIZE	DWG.	BDP3P25AXX(X	() V	RE'
SCALE:1:2		WEIGHT:	SHEET 1 OF 1	