

PRODUCT DATA SHEET



Definite Purpose Contactor



ANSI/UL 508 Recognized component

UL File : E486769

Mechanical Data

Contact Termination:

75 FLA (Full Load Ampere) Models

Type: Box Lug with dual 0.250" (6.35 mm) quick connects

Wire Size: 14-1/0 Cu/Al AWG

Tightening Torque: 50 in.-lbs.

NOTE: Contactor with terminals of two-piece design are shipped with terminal screws left "up" to facilitate customer wiring. The customer must tighten the screws to the specified torque to achieve a reliable electric connection.

Contact Ratings

FULL LOAD AMPS	NUMBER OF POLES	LINE VOLTAGE	LOCKED ROTOR AMPS	RESISTIVE AMPS RATING	MAXIMUM HORSEPOWER		
					VOLTAGE	SINGLE PHASE	THREE PHASE
75	3	240	450	93	-	110/120	5
		480	375	93	63	200/208	10
		600	300	93	-	240/277	15
						480	-
						600	-

Coil Data

	3-POLE MODELS					
Nominal Coil Voltage	24	120	208/240	277	380	480
Maximum Pickup Volts	18	88	177	220	-	384
Drop-Out Volts Range	6-15	20-70	40-110	60-185	-	150-270
Nominal Inrush VA@50 Hz	285	285	285	285	-	285
Nominal Inrush VA@60 Hz	240	240	240	240	-	240
Nominal Sealed VA@50 Hz	42	42	42	42	-	42
Nominal Sealed VA@60 Hz	27	27	27	27	-	27
Nominal DC Resistance-Ohms	63	15.6	63.5	84	-	255

Warranty: All Products sold by BRAH Electric are guaranteed to be free of defect for a period of two years, under the condition that the product has been installed and operated properly. All items proven defective within the two year period will be replaced by BRAH Electric. We are not responsible for any consequential losses or damages outside of defective product as well as any replacements or repairs performed by another party without a written authorization from BRAH Electric.

ELITE SERIES

PART NUMBER – BDP3P75AXX(X)V

BRAH Electric UL approved, Definite purpose contactor, type BDP, Three phase, 3 Pole, 75 amp, Lug style terminal connection, complete with AC 50/60Hz coil; auxiliary contacts and selector switches sold separately.

PART NUMBER LEGEND

BDP3P75AXX(X)V

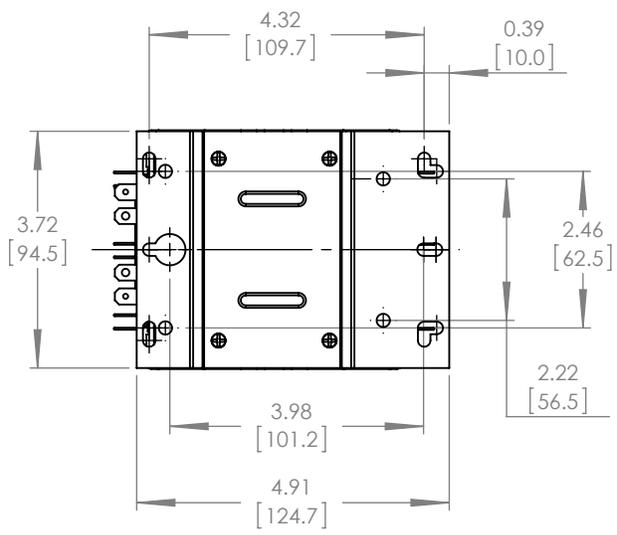
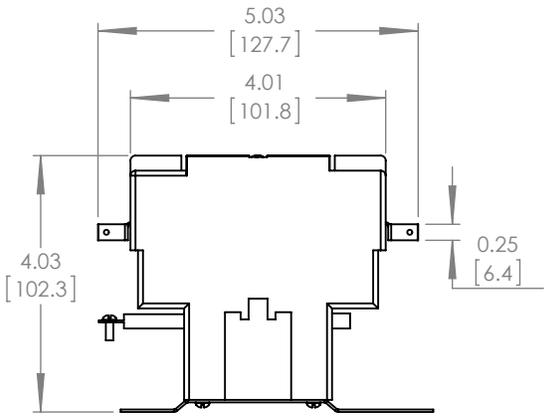
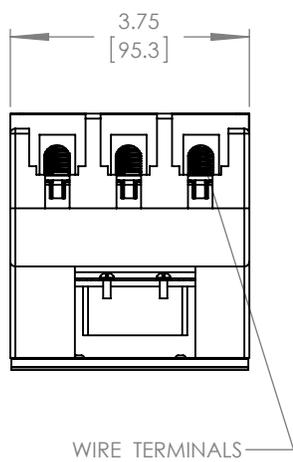
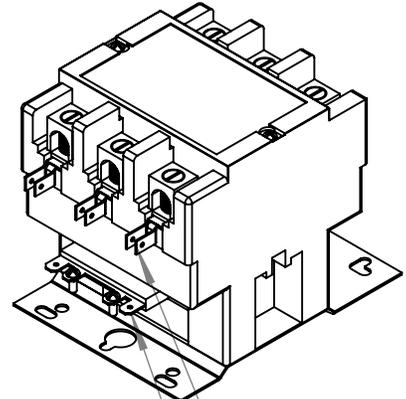
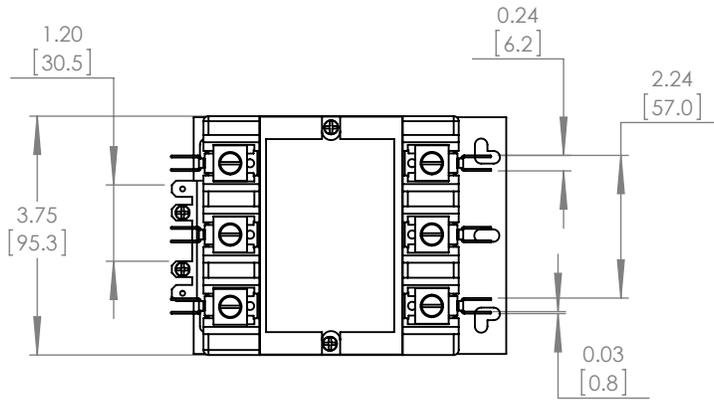
XX(X) V – Represents coil Voltage Rating
24 V
120 V
240 V
277 V
380 V
480 V

(i.e. BDP3P75A120V)

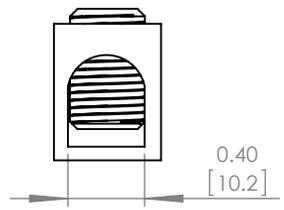
PRODUCT DIMENSIONS

REVISIONS

ZONE	REV.	DESCRIPTION	DATE	APPROVED
------	------	-------------	------	----------



Termination



Standard on 75 FLA
Lug accepts 14-1/0
Cu/Al AWG

WWW.BRAHELECTRIC.COM, 855-355-2724

<p>THIRD ANGLE PROJECTION</p>	<p>UNLESS OTHERWISE NOTED ALL DIMENSIONS ARE IN INCHES METRIC UNITS ARE DISPLAYED BENEATH IN [MM.]</p>	
	<p>PROPRIETARY AND CONFIDENTIAL THE INFORMATION CONTAINED IN THIS DRAWING IS THE SOLE PROPERTY OF BRAH ELECTRIC. ANY REPRODUCTION IN PART OR AS A WHOLE WITHOUT THE WRITTEN PERMISSION OF BRAH ELECTRIC IS PROHIBITED.</p>	
<p>SIZE A DWG. NO. BDP3P75AXX(X)V</p>		<p>REV. A</p>
<p>SCALE: 1:3</p>		<p>WEIGHT:</p>
<p>SHEET 1 OF 1</p>		<p></p>