

Email - sales@brahelectric.com

www.brahelectric.com

PRODUCT DATA SHEET



Definite Purpose Contactor



ANSI/UL 508 Recognized component

% File: E486769

Mechanical Data

Contact Termination:

30 FLA (Full Load Ampere) Models

Type: #10-32 Screw with quad 0.250" (6.35mm) quick connects **Wire Size:** 16-8 AWG (Stranding must be split for 8AWG wire)

Tightening Torque: 25in.-lbs

NOTE: Contactor with terminals of two-piece design are shipped with terminal screws left "up" to facilitate customer wiring. The customer must tighten the screws to the specified torque to achieve a reliable electric connection.

Contact Ratings

FULL	NUMBER OF POLES	LINE VOLTAGE	LOCKED ROTOR AMPS	RESISTIVE AMPS RATING	MAXIMUM HORSEPOWER		
LOAD AMPS					VOLTAGE	SINGLE PHASE	THREE PHASE
30	4	240/277	180	40	110/120	2	-
		480	150	40	200/208	-	10
		600	120	40	240/277	5	10
					480	-	15

Coil Data

	4-POLE MODELS					
Nominal Coil Voltage	24	120	208/240	277	380	480
Maximum Pickup Volts	19.2	93	177	220	-	384
Drop-Out Volts Range	6-15	20-70	40-140	50-185	-	150-270
Nominal Inrush VA@50 Hz	68	68	68	58	-	48
Nominal Inrush VA@60 Hz	60	60	60	52	-	52
Nominal Sealed VA@50 Hz	14	14	14	11	-	11
Nominal Sealed VA@60 Hz	9	9	9.5	9.5	-	9
Nominal DC Resistance-Ohms	5	148	520	750	-	2700

<u>Warranty</u>: All Products sold by BRAH Electric are guaranteed to be free of defect for a period of two years, under the condition that the product has been installed and operated properly. All items proven defective within the two year period will be replaced by BRAH Electric. We are not responsible for any consequential losses or damages outside of defective product as well as any replacements or repairs performed by another party without a written authorization from BRAH Electric.

ELITE SERIES

PART NUMBER - BDP4P30AXX(X)V

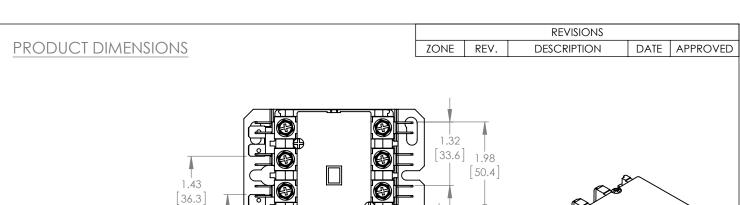
BRAH Electric UL approved, Definite purpose contactor, type BDP, Three phase, 4 Pole, 30 amp, screw style terminal connection, complete with AC 50/60Hz coil; auxiliary contacts and selector switches sold separately.

PART NUMBER LEGEND

BDP4P30AXX(X)V

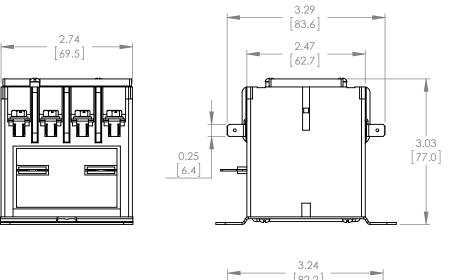
XX(X) V – Represents coil
Voltage Rating
24 V
120 V
240 V
277 V
380 V
480 V

(i.e. BDP4P30A120V)



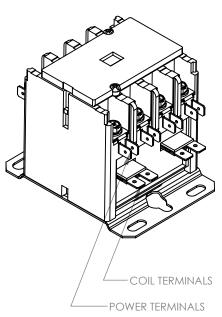
0.03

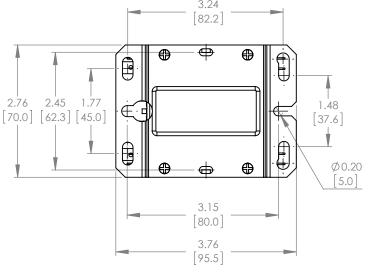
0.8



0.63

[16.0]





Termination



Standard on 30 FLA #10-32 CombinationPhillips, slotted & 5/16 Hex Head #12 Washer

WWW.BRAHELECTRIC.COM, 855-355-2724



PROPRIETARY AND CONFIDENTIAL

THE INFORMATION CONTAINED IN THIS DRAWING IS THE SOLE PROPERTY OF BRAH ELECTRIC. ANY REPRODUCTION IN PART OR AS A WHOLE WITHOUT THE WRITTEN PERMISSION OF BRAH ELECTRIC IS PROHIBITED.

UNLESS OTHERWISE NOTED

ALL DIMENSIONS ARE IN INCHES METRIC UNITS ARE DISPLAYED BENEATH IN [MM.]

MATERIAL MOLDED PLASTIC CASE

DO NOT SCALE DRAWING



DEFINITE PURPOSE CONTACTOR

SIZE	DWG.	NO. BDP4P30AXX(X)V	REV.
SC AI	F-1-2	WEIGHT: SHEET 1	OE 1