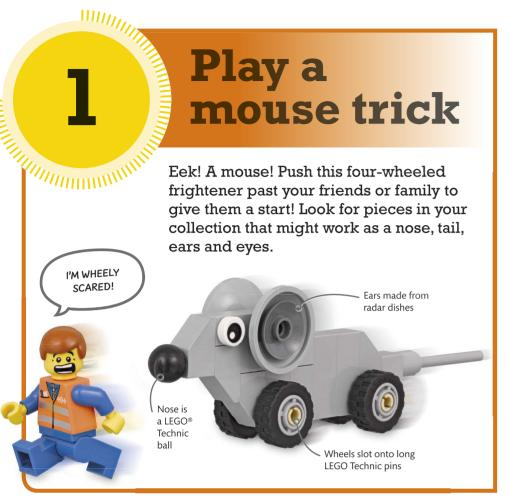


| | | | | | | 2 3 |||||||



Get the party started with a dance floor that doubles as a stand for your MP3 player. It won't just put you in the mood to dance - it also lets you easily see what song is playing, or watch the music video that goes with it.

> A broad base stops the build from tipping over

THE RESERVE THE PARTY OF THE PA

Make a music stand

Make a cradle

for your music

player using

Make sure the build is tall enough for

your music player

ON THE DANCE FLOOR

A smooth disco dance floor for smooth disco dancers can be made from multicoloured tiles. You don't have to build a dance floor, though. You could build a stage with a LEGO® version of your favourite band, or even a mini concert hall - build whatever you like!





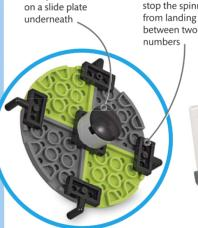


Want to be a mountaineer? Start small by scaling this LEGO mountain in a fun two-player game! All you need is six minifigures (three for each player) and enough bricks to build a mountaintop that has the same number of steps on each side.

SPINNER

The spinner moves

You can make your own spinner for working out the number of steps to move on each turn. This one has sections numbered one to four, held together with plates in the middle and at the edges. Use a LEGO Technic axle on the top to spin it on a smooth, flat surface.



Plates with bars I CAN SEE MY stop the spinner HOUSE FROM HERE!



Each player lines up their three minifigures at the base of the mountain.

Players take turns spinning the spinner and move any one of their minifigures the number of steps up the mountain shown on the spinner.

If one of your climbers lands in a space directly opposite a minifigure on the other side (excluding the very top level), the other player has to send that minifigure back to the bottom!

The winner is the first player to get all three of their minifigures to the top of

> has seven steps up from the bottom I WISH I'D REMEMBERED MY GLOVES!

Your mountain can be

any size, but this one

The spinner has landed on four - a minifigure can move four steps up!

Differently angled slopes make realistic rocky sides 4 5

A box full of

cotton wool

makes a bubbly

swimming bath

for a minifigure

Strike a pose

What do minifigures get up to when they think no one is looking? Why not grab your camera and find out! You can create all kinds of funny and interesting scenes with just one or two minifigures and some everyday household objects - all of which will seem giant-sized to a minifigure!



SETTING THE SCENE

Pose your

minifigures in a way that tells a story

Play up the size difference between the real world and the LEGO one. A minifigure would need mountain-climbing gear to reach the top of a real chair, and a team of friends just to pick up a pencil! Look for items around your home that could form the basis of a fun scene.



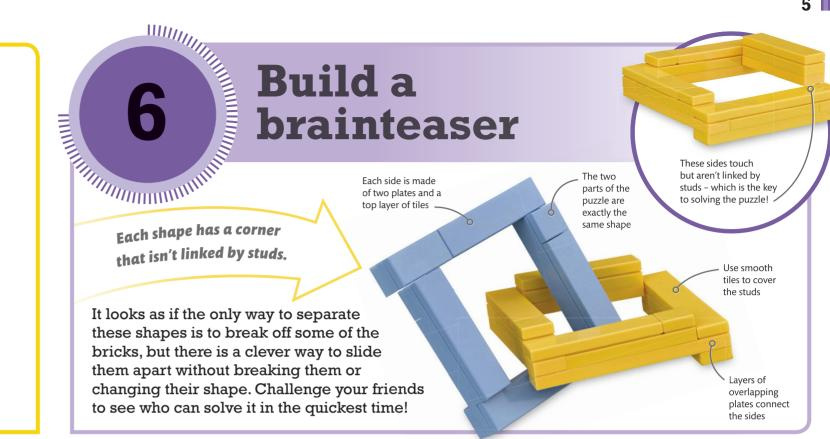
Share a heart with your best friend on page 177.

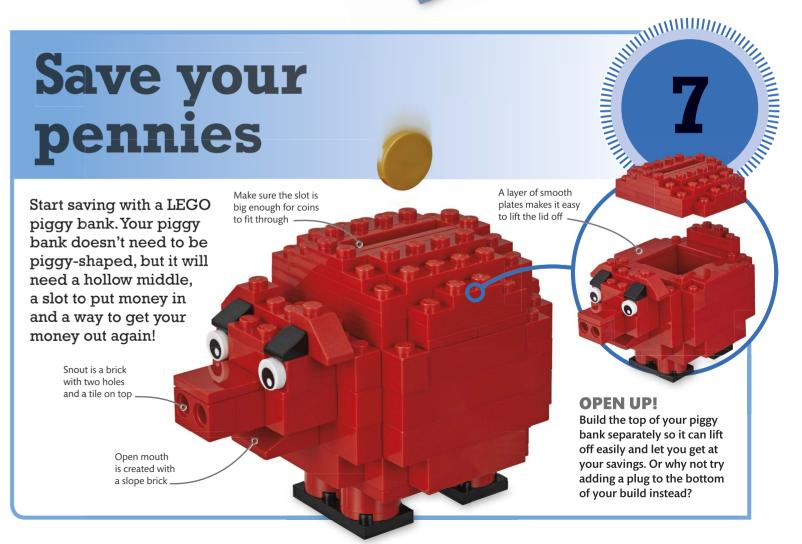
THIS WATER


LOOKS

FUNNY...

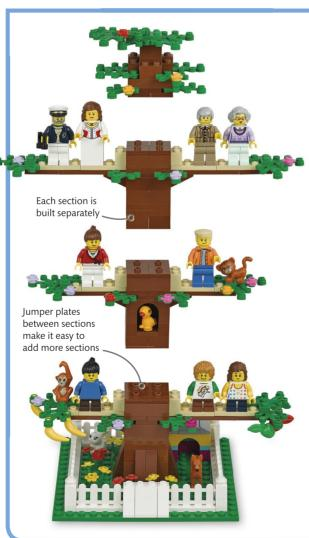


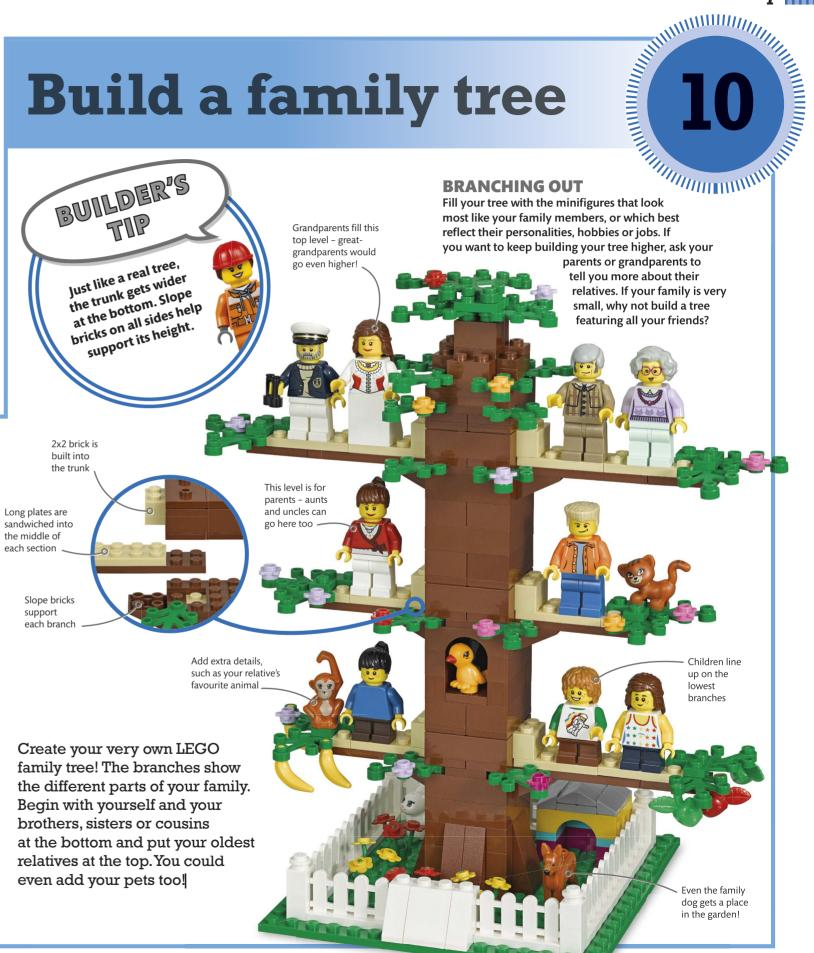








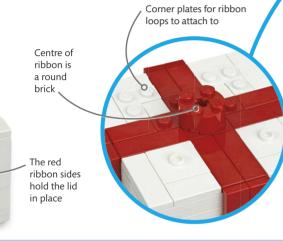




Build a family tree

Make a gift box

Design a gift box that is so pretty, you might not want to give it away. If that is the case, you could also use it as a seasonal decoration, or as a secret place where you and your best friend can leave messages for each other!





ALL WRAPPED UP

The ribbon is what makes this box really special. At the sides, it is made with smooth tiles fixed to bricks with side studs. The loops of the bow on top are made from four curved bricks, with two single bricks at the pointed ends.



Set a timer to two minutes. Players take turns rolling the two sheep onto a soft surface, scoring points depending on how they land.

A sheep on its side is worth one point; a sheep on its back is worth two points; a sheep with its face down is worth three points; and a sheep standing on its feet is worth four points.

The winner is the player who gets the most points in two minutes.



The sheep should be small enough to fit in your hand


Baa-nish boredom with this fun and easy-to-play game. Any number of players can take part: all you need is two LEGO sheep and a soft surface, such as a carpet.


This slope brick allows the sheep to come to rest face down

Play the sheep roll game




Want even more LEGO[®] inspiration? Try these books!














12 Ways to Beat Boredom with LEGO® Bricks is an extract taken from 365 Things to Do with LEGO® Bricks

Models built by Joshua Berry, Jason Briscoe, Stuart Crawshaw, Naomi Farr, Alice Finch, Rod Gillies, Kevin Hall, Barney Main and Drew Maughan Photography by Gary Ombler

Page design copyright © 2020 Dorling Kindersley Limited

LEGO, the LEGO logo, the Minifigure and the Brick and Knob configurations are trademarksof the LEGO Group. ©2020 The LEGO Group.

Manufactured by Dorling Kindersley under licence from the LEGO Group.