

# MAZDA CX-60 SPECIFICATIONS

#### **GRADE OVERVIEW**



**SP** e-SKYACTIV G 3.3 Hybrid All-Wheel Drive



**Homura**e-SKYACTIV PHEV All-Wheel Drive
e-SKYACTIV G 3.3 Hybrid All-Wheel Drive



**Takami**e-SKYACTIV PHEV All-Wheel Drive

#### **EXTERIOR AND INTERIOR COLOURS**



Soul Red Crystal Metallic (46V)



Machine Grey Metallic (46G)



Rhodium White Metallic (51K)



Jet Black Mica (41W)



Deep Crystal Blue Mica (42M)



Sonic Silver Metallic (45P)



Platinum Quartz Metallic (47S)



Leather, Black SP, Homura



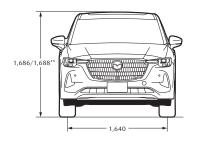
Nappa Leather, Pure White Takami

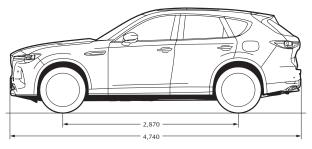
#### **SPECIFICATIONS**

MODEL MAZDA CX-60					
Drivetrain			i-Activ AWD		
Engine			e-SKYACTIV G 3.3 M Hybrid Boost	e-SKYACTIV PHEV	
DIMENSIONS & WEIGHTS					
Overall length		mm	4,740	4,740	
Overall width (excluding mirrors)		mm	1,890	1,890	
Overall height		mm	1,688	1,686	
Wheelbase		mm	2,870	2,870	
Track	Front / Rear	mm	1,640 / 1,645	1,640 / 1,645	
Ground clearance	Laden / Unladen	mm	175 / 179	175 / 182	
Turning circle	Kerb to kerb	m	10.8	10.8	
Luggage capacity (VDA)	All seats upright, up to window line (incl. under floor storage)	ı	477 / 570	477 / 570	
	2nd-row seats folded down, up to roof (incl. under floor storage)	ı	1,148 / 1,726	1,148 / 1,726	
Gross vehicle mass (GVM)		kg	2,500	2,683	
Kerb weight - total		kg	1,921 -1,949**	2,139	
Towing capacity	Unbraked / Braked	kg	750 / 2,500	750 / 2,500	
Tow-ball download maximum		kg	150	150	

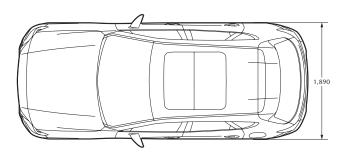
<sup>\*\*</sup>Subject to model grade

#### DIMENSIONS Unit: mm









#### **SPECIFICATIONS**

MODEL			MAZDA CX-60			
Drivetrain Fuel			i-Activ AWD Petrol			
ENGINE			e-SKYACTIV G 3.3 M Hybrid Boost	e-SKYACTIV PHEV		
Туре			In-line 6 cylinder 24-valve DOHC S-VT petrol turbo	In-line 4 cylinder 16-valve DOHC S-VT petrol + electric motor		
Displacement		сс	3,283	2,488		
Bore x stroke		mm	86.0 x 94.2	89.0 x 100.0		
Compression ratio			12.0:1	13.0:1		
Maximum power		kW/rpm	209/5,000-6,000	241/6,000		
Maximum torque		Nm/rpm	450/2,000-3,500	500/4,000		
Recommended fuel	ype		Unleaded 91RON or greater (up to E10)	Unleaded 95RON or greater		
Fuel tank capacity		1	58	50		
Fuel consumption (I,	′100km)*	Combined	7.9	1.5		
CO <sub>2</sub> emissions (g/kr	n)*	3P-WLTP	178	34		
EV driving range (km	n)	WLTP	-	61		
Charging			-	AC portable charger (240V/10A) with Type 2 connection		
TRANSMISSION			SKYACTIV-DRIVE	SKYACTIV-DRIVE		
Туре			8-speed automatic	8-speed automatic		
Gear ratios	1st		5.258	5.258		
	2nd		3.303	3.303		
	3rd		2.129	2.129		
	4th		1.705	1.705		
	5th		1.300	1.300		
	6th		1.000	1.000		
	7th		0.822	0.822		
	8th		0.628	0.628		
	Reverse		4.034	4.034		
Final gear ratio			3.692	4.444		
STEERING						
Туре			Rack and pinion	Rack and pinion		
Power steering type			Electric Power-Assisted Steering	Electric Power-Assisted Steering		
SUSPENSION						
Туре	Front		Double wishbone	Double wishbone		
	Rear		Multi-link	Multi-link		
BRAKES						
Туре	Front		Ventilated discs	Ventilated discs		
	Rear		Ventilated discs	Ventilated discs		
Diameter	Front	mm	347	347		
	Rear	mm	328	328		
TYRES & WHEELS						
Tyre size			235/50R20	235/50R20		
Wheel size			20 x 7.5J	20 x 7.5J		
Spare wheel			Steel (temporary)	Steel (temporary)		

<sup>\*</sup>Mazda Fuel Consumption and Emissions figures are based on the WLTP test programme. This data is useful in comparing the fuel consumption of different vehicles, however it may not be the fuel consumption achieved in practice. This will depend on traffic and road conditions, accessories fitted and how the vehicle is driven.

The details and specifications described are subject to change without notice. Please consult your local Mazda dealer for exact information.

#### **EQUIPMENT**

O: Standard Δ: Optional —: Not available

MODEL Drivetrain		MAZDA CX-60				
		i-Activ AWD				
Engine		e-SKYACTIV G 3.3 M Hybrid Boost		e-SKYACTIV PHEV		
Grade		SP	Homura	Homura	Takami	
MECHANICAL						
Mi-Drive	Modes: Normal, Sport, Off-Road, Towing*	0	0	_	_	
	Modes: Normal, Sport, Off-Road, Towing*, EV	_	_	0	0	
EXTERIOR						
Tyres and wheels	235/50R20 with 20 x 7.5J alloy wheels (Black metallic)	0	0	0	_	
	235/50R20 with 20 x 7.5J alloy wheels (Black metallic machined)	_	_	_	0	
Headlamps	LED with High Beam Control (HBC) and auto on/off	0	_	_	_	
	Adaptive LED (ALH) with auto on/off	_	0	0	0	
	Daytime running lights	LED	LED	LED	LED	
Parking Aids	Parking sensors, front and rear	0	0	0	0	
	Reverse camera	0	0	0	0	
	360° View Monitor	0	See-Through View	See-Through View	See-Through View	
Front grille	Honeycomb in piano black, black chrome signature wing	0	0	0	_	
	Bar Type in piano black, chrome signature wing	_	_	_	0	
Bumpers and trim	Front and rear full body coloured lower bumper mouldings, dark side signature	0	0	0	-	
	Front and rear full body coloured lower bumper mouldings, chrome side signature	_	_	_	0	
	Chrome window surround	_	_	_	0	
Privacy glass	Rear side and rear windows	0	0	0	0	
xterior mirrors	Piano black, power adjustment, heated, auto folding with memory	0	_	_	_	
	Piano black, power adjustment, heated, auto fold and dim (driver) with memory	_	0	0	_	
	Body coloured, power adjustment, heated, auto fold and dim (driver) with memory	_	_	_	0	
Sunroof	Panoramic glass, power sliding and tilt	_	0	0	0	
Tailgate operation	Remote operated power tailgate (open/close)	0	_	_	_	
	Hands free power tailgate (open/close)	_	O	0	0	

 $<sup>\</sup>ensuremath{^{*}}\textsc{Towing}$  Mode only active when fitted with a Mazda Genuine Towing Kit.

#### **EQUIPMENT**

O: Standard Δ: Optional —: Not available

MODEL		MAZDA CX-60			
ivetrain		i-Activ AWD			
Engine		e-SKYACTIV G 3.3 M Hybrid Boost		e-SKYACTIV PHEV	
Grade		SP	Homura	Homura	Takami
INTERIOR					
Rear view mirror	Auto dimming	Frameless	Frameless	Frameless	Frameless
nfotainment	AM/FM radio with Radio Data System (RDS)	0	0	0	0
	Bluetooth® hands-free phone and audio capability	0	0	0	0
	Audio system	8 speakers	Bose®, 12 speakers	Bose®, 12 speakers	Bose®, 12 speakers
	Infotainment screen	12.3-inch touchscreen	12.3-inch touchscreen	12.3-inch touchscreen	12.3-inch touchscreen
	Satellite navigation	0	0	0	0
	Apple CarPlay® & Android® Auto	0	0	0	0
	Wireless mobile phone charging (Qi)	0	0	0	0
Multi-information meter displa	y 12.3-inch TFT display	0	0	0	0
Mazda Driver Personalisation	Includes exterior mirrors, steering wheel and other vehicle settings	0	_	_	_
System	Includes Seat, Active Driving Display, exterior mirrors, steering wheel and other vehicle settings	-	0	0	0
	Ingress/ Egress support & automatic driver position guide	_	0	0	0
ower outlet	220V/150W AC, rear centre console	0	0	0	0
Active Driving Display (ADD)	Colour windscreen	0	0	0	0
Air conditioning	Dual zone climate control with rear vents	0	0	0	0
iteering wheel	Leather	0	0	0	_
	Leather with contrast stitching	_	_	_	0
	Paddle shift gear control	0	0	0	0
	Heated	_	0	0	0
	Electric adjustment with memory	_	0	0	0
Console and Door Panel trim	Mesh metal film console, Vinyl leather dashboard panel	0	0	0	_
	White Maple Wood console, Woven fabric with detailed stitching dashboard panel	_	_	_	0
SEATS					
nterior trim	Leather	0	0	0	_
	Nappa leather	_	_	_	0
Seats (front)	Rake, slide, height, tilt adjust	Driver & passenger	Driver & passenger	Driver & passenger	Driver & passenger
	Lumbar adjustment	Driver	Driver	Driver	Driver & passenger
	Power adjustment	10-way (driver) 8-way (passenger)	10-way (driver) 8-way (passenger)	10-way (driver) 8-way (passenger)	10-way (driver) 10-way (passenger)
	Memory function (2-position)	Driver	Driver	Driver	Driver
	Heated	0	0	0	0
	Ventilated	_	_	_	0
eats (rear)	Centre fold down armrest (2nd row)	0	0	0	0
	Heated (2nd row, outer)	_	0	0	0
	Reclining function (2nd row)	0	0	0	0
	Split fold backrest (2nd row)	40/20/40	40/20/40	40/20/40	40/20/40

The details and specifications described are subject to change without notice. Please consult your local Mazda dealer for exact information.

#### **EQUIPMENT**

O: Standard Δ: Optional —: Not available

MODEL		MAZDA CX-60				
Drivetrain		i-Activ AWD				
Engine		e-SKYACTIV G 3.3 M Hybrid Boost		e-SKYACTIV PHEV		
Grade	Grade		Homura	Homura	Takami	
SAFETY <sup>†</sup>						
Airbags SRS	Front (Driver & Passenger); Side (Front & Rear); Far-side (Driver); Curtain (Front & Rear); Knee (Driver)	О	0	О	0	
Anti-lock braking system (ABS)		0	0	0	0	
Blind Spot Monitoring (BSM)	Rear Cross Traffic Alert (RCTA)	0	0	0	0	
	Vehicle exit warning function	0	0	0	0	
Child restraint anchor points	ISOFIX x2, top tether x3	0	0	0	0	
Cruise Control	Mazda Radar Cruise Control (MRCC) with automatic Stop & Go function	0	0	0	0	
Cruising & Traffic Support (CTS)		_	0	0	0	
Driver Attention Alert (DAA)	Driver Attention Alert (DAA)		0	0	0	
Driver Monitoring (DM)	Driver Monitoring (DM)		0	0	0	
Dynamic Stablity Control (DSC)		0	0	0	0	
Emergency Stop Signalling system (ES	S)	0	0	0	0	
Front Cross Traffic Alert (FCTA)		0	0	0	0	
Hill Descent Control (HDC)		0	0	0	0	
Hill Launch Assist (HLA)	Hill Launch Assist (HLA)		0	0	0	
Intelligent Speed Assist (ISA)		0	0	0	0	
Lane Departure Warning (LDW)	Lane Departure Warning (LDW)		0	0	0	
Lane-keep Assist System (LAS)	with Blind Spot Assist	0	0	0	0	
Smart Brake Support (SBS)	Front (SBS) with Turn Across Traffic	0	0	0	0	
	Rear (SBS-R)	0	0	0	0	
	Rear Crossing (SBS-RC)	0	0	0	0	
Smart Keyless Entry		0	0	0	0	
Traction Control System (TCS)		0	0	0	0	
Traffic Sign Recognition (TSR)		0	0	0	0	
Tyre Pressure Monitoring System (TPMS)		0	0	0	0	

<sup>†</sup> Driver assist technology only and should not be used in place of skilled and safe driving practices. It is the driver's sole responsibility to monitor vehicle surroundings and conditions and comply with all applicable laws at all times.

## MAZDA**CARE**

Mazdacare\* is a comprehensive programme designed to make owning your new CX-60 as worry-free as possible.



# 5 YEAR/100,000 KILOMETRE SERVICING AT NO EXTRA COST<sup>^</sup>

Your new CX-60 includes 5 years or 100,000km (whichever occurs first) of Mazdacare Genuine Mazda Scheduled Servicing at no extra cost. Each service is carried out by a Mazda factory-trained Service Specialist using the latest in vehicle diagnostic equipment, to help maintain optimum driving performance and protect your investment.





## 5 YEAR/UNLIMITED KILOMETRE NEW VEHICLE WARRANTY†

The quality built into your new CX-60 is backed by a 5 year, unlimited kilometre manufacturer's warranty.

- 5 year/unlimited kilometre Comprehensive New Vehicle Warranty.
- 5 year/unlimited kilometre Corrosion and Anti-Perforation Warranty.



# 5 YEAR/UNLIMITED KILOMETRE MAZDA ON CALL ROADSIDE ASSISTANCE

Included in your Mazdacare cover is the back-up and motoring support offered through Mazda On Call. Whether it's a flat battery, keys locked in vehicle, accident support or a flat tyre, we've got you covered, anywhere, day or night, any time of the year. Our support centres are ready to help with any advice you may need. Call 0800 800 626.

†Visit mazda.co.nz/passenger-vehicle-warranty to see full disclosure of items covered by the 5 year/unlimited km New Passenger Vehicle Warranty.

For more information on Mazdacare, go to mazda.co.nz/services/mazdacare

<sup>\*</sup> Your Mazdacare support programme is effective from the date of first registration.

<sup>^</sup>Mazda New Zealand covers all routine service maintenance costs including parts, lubricants and labour for the duration of the programme when service is performed by an authorised Mazda Dealer.

