

Kimball





WORK|ABLE

Designed by Brian Graham

There are a lot less walls in the workplace today. With teams and workloads continuing to grow, we're being challenged to maximize every inch of space. Now, more than ever, the walls and surfaces need to do more "to earn their place".

San Francisco designer, Brian Graham, partnered with Kimball to create a solution that leverages the wall and makes it as functional as it can be.

"I am very excited about Work|Able being applied in so many different scenarios," Graham explained. "With the increasing importance of open-plan environments, Work|Able provides the opportunity to take a wall or space that once wasn't utilized and give it purpose."

With a modern approach to utilize the wall in its entirety, Work|Able was designed as a forward-thinking solution with increased features that easily integrate with technology. As real estate continues to shrink, smaller enclaves and tight spaces are becoming incredibly valuable.

"I wanted to create something that a designer can tailor to a specific look,



a specific customer need. I want them to think of it as a kit-of-parts that can be used over and over on different projects by dialing the look and the feel up or down depending on what the expression is," Graham added.

Work|Able reflects a broader array of visual expressions. Materials like

"With the increasing importance of open-plan environments, Work|Able provides the opportunity to take a wall or space that once wasn't utilized and give it purpose."

pegboard, chalkboard, cork, and PET are paired with unique work tools, accessories and work surfaces to create an aesthetic that is simple and honest, yet effective and progressive.

This type of flexibility, combined with the honest design of Work|Able, delivers a fully functional solution that integrates seamlessly into any space.

"From something as intimate as making the space between your work surface and your overhead more functional, to allowing your opposite wall to grow in scale. The possibilities are endless with this solution," Graham concluded.







STATEMENT OF LINE

Please reference the price list for full statement of line and material options.

TILES Please reference the price list for additional Tiles.



tixed by w.s.





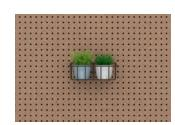


Acoustical PET

Fabric







Back-Painted Glass

Chalkboard Tile

Cork Tile

Pegboard Tile

WORKSURFACES







Rectangular

Rectangular with Soft-Radius Corners

Asymmetric with Soft-Radius Corners

WORKSURFACE SUPPORTS





Painted Metal









Rectangular with Soft-Radius Corners with Softened Vinyl Rim

Butcher Block with Bull Nose Edge

Plywood

NARRATE® WORK TOOLS Please reference the Narrate price list for additional Narrate Work Tools.







Plastic Work Tools: Accessory Tray



Plastic Work Tools: Pencil Cup

ACCESSORY SHELVES Please reference the price list for additional Shelves.









4" Round Shelf

6" Oval Shelf

12" Oval Shelf with Utility Cup

18" Oval Shelf







6" Shelf with Planter


9" x 24" Shelf

12" x 24" Shelf

PEGBOARD ACCESSORIES Please reference the price list for additional Pegboard Accessories.








Small Basket

Large Basket

Vertical File Holder



Single Hook







ACCESSORIES

Plastic Jar









11

Markerboard/Flip Chart Holder

Traxx-Mount TV Bracket

Wire Manager

Perks® Power/USB Module with 6' Cord



WORK|ABLE

Designed by Brian Graham