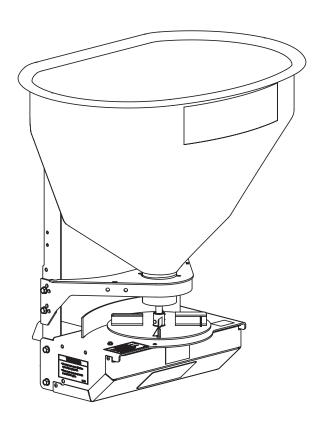
February 1, 2023 Lit. No. 30757, Rev. 03

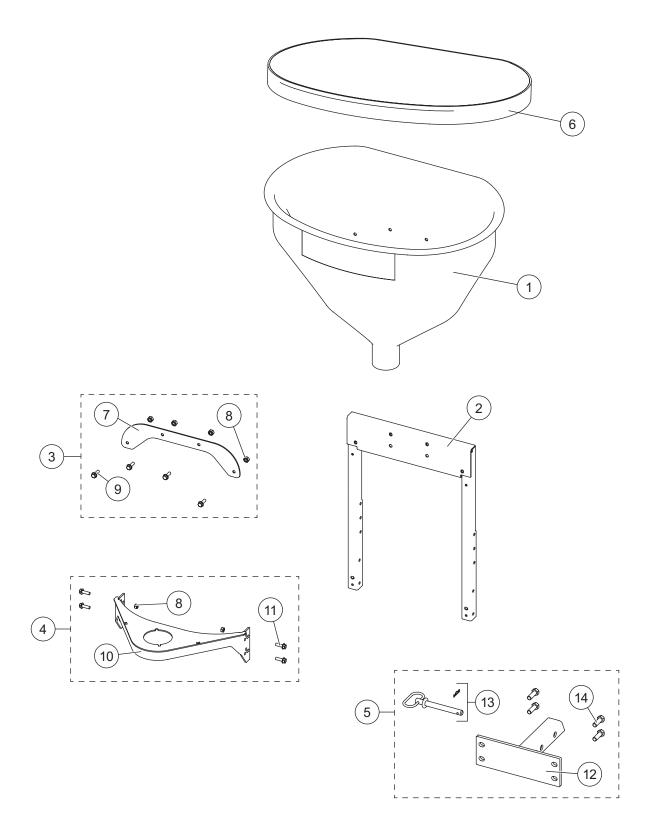


# 30860 Hopper and Drive Components LOW-PRO 300 Tailgate Spreaders Parts List



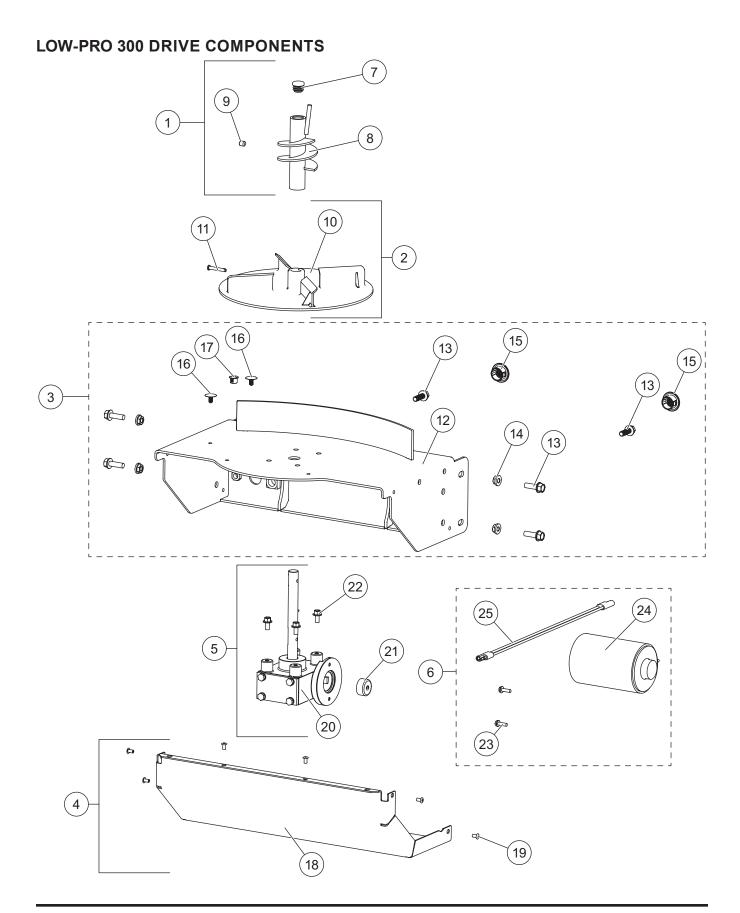
This Parts List is for WESTERN® LOW-PRO 300 tailgate spreaders with serial numbers beginning with 210801 and higher.

### **LOW-PRO 300 HOPPER COMPONENTS**



# **LOW-PRO 300 TAILGATE SPREADERS**

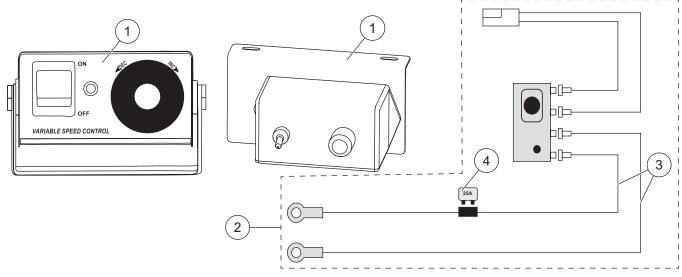
			LOW-PRO 300 Ho	pper	Compone	nts		
Item	Part	Qty	Description	Item	Part	Qty	Description	
1	75929	1	Hopper, LOW PRO 300 (red)	5	75619	1	Receiver Kit	
2	75572	1	Hopper Frame	6	WSC-020	1	Hopper Cover	
3	75570	1	Hopper Support Kit	ns	75563	1	FCC Compliance Label Kit	
4	75617	1	Hopper Throat Kit					
Item 3 75570 Hopper Support Kit								
7		1	Backing Plate	9		4	5/16-18 x 1 Serrated Flange Hex	
8		4	5/16-18 Serrated Flange Hex Locknut				Cap Screw SS	
Item 4	Item 4 75617 Hopper Throat Kit							
8		4	5/16-18 Serrated Flange Hex Locknut	11		4	5/16-18 x 1 Serrated Flange Hex	
10		1	Throat Support				Cap Screw G5	
Item 5 75619 Receiver Kit								
12		1	Hitch, 2" Receiver Utility	14		4	1/2-13 x 1-1/2 Hex Cap Screw G5	
13	75620	1	5/8 x 5-1/2 Hitch Pin w/Hairpin					
			Cotter					
	ns = not shown G = 0			Grade			SS = Stainless Steel	



## **LOW-PRO 300 TAILGATE SPREADERS**

Item	Part	Qty	Description	Item	Part	Qty	Description
1	75615	1	Auger Kit	4	75624	1	Transmission Enclosure Cover Kit
2	75618	1	Spinner Kit	5	75625	1	Transmission Kit
3	75628	1	Transmission Enclosure Kit	6	75418	1	Motor Kit
Item 1			75615 A	uger	Kit		
7		1	Auger Cap	9		1	5/16-18 x 3/8 Set Screw
8		1	Auger				
Item 2	2		75618 S	oinner	Kit		
10		1	Spinner, Poly	11		1	3/16 x 1-1/4 Clevis Pin
Item 3	3		75628 Transmiss	ion Er	nclosure	Kit	
12		1	Transmission Mount	17		1	1/2 Cap Plug
13		6	5/16-18 x 1 Serrated Flange Hex	ns	D6192	1	Label – Warning, Hands & Feet
			Cap Screw G5	ns	D6402	1	Label – Warning, Maximum Weight
14		4	5/16-18 Serrated Flange Hex Locknut	ns	D6194	1	Label – Warning, Read Manual
15		2	Break-Thru Plug	ns	11100	1	Label – Warning, Rear Camera
16		2	1/4 Retainer				
Item 4	ļ.		75624 Transmission	Enclo	sure Co	ver Ki	t
18		1	Transmission Enclosure Cover	19		6	3/16 x .354 Rivet
Item 5	5		75625 Trans	smissi	ion Kit		
20		1	Transmission 14.5:1	22		4	1/4-20 x 1/2 Serrated Flange Hex
21		1	Motor Drive Coupler				Cap Screw SS
Item 6	5		75418 N	lotor l	Kit		
23		2	#10-32 x 5/8 Serrated Flange Hex	24		1	3 x 3.8 12V DC Motor
			Cap Screw G5	25		1	Motor Connector Adapter
			ns = not shown	-		SS	S = Stainless Steel

### **ELECTRICAL COMPONENTS**



LOW-PRO 300 Electrical Components								
Item	Part	Qty	Description	Item	Part	Qty	Description	
1	75419	1	Spreader Control	2	75424	1	Spreader Control Harness Kit	
Item 2	Item 2 75424 Spreader Control Harness Kit							
3		1	Wiring Harness	ns		1	ON/OFF Switch	
4		1	25A Breaker	ns		1	Rubber Switch Boot	
ns = not shown								

### **LOW-PRO 300 TAILGATE SPREADERS**



Western Products PO Box 245038 Milwaukee, WI 53224-9538 www.westernplows.com

**A DIVISION OF DOUGLAS DYNAMICS, LLC** 

Copyright © 2023 Douglas Dynamics, LLC. All rights reserved. This material may not be reproduced or copied, in whole or in part, in any printed, mechanical, electronic, film, or other distribution and storage media, without the written consent of Western Products. Authorization to photocopy items for internal or personal use by Western Products outlets or spreader owner is granted.

Western Products reserves the right under its product improvement policy to change construction or design details and furnish equipment when so altered without reference to illustrations or specifications used. Western Products or the vehicle manufacturer may require or recommend optional equipment for spreaders. Do not exceed vehicle ratings with a spreader. Western Products offers a limited warranty for all spreaders and accessories. See separately printed page for this important information. The following is a registered (®) trademark of Douglas Dynamics, LLC: WESTERN®.

Printed in U.S.A.