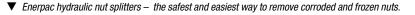
### **NC-Series, Hydraulic Nut Splitters**

### ENERPAC. 🖉

Shown from left to right: NC3241, NC1019, NC1924




- · Compact and ergonomic design, easy to use
- Unique angled head design
- Two blade design (NC-D models) for time saving operation nuts are split from two sides in one action
- Single-acting, spring return cylinder
- · Heavy duty chisels can be reground
- Nut splitters include spare chisel, spare set screw and wrench used to secure the chisel.
- CR400 female half coupler is standard.





# The safest and easiest way to remove corroded and frozen nuts



tool, gauge, gauge adaptor, couplers and hose) for your ordering convenience.

Nut Splitter Model Nr.	Hand Pump Model Nr.	Nut Splitter Set Model Number
NC1924	P392	STN1924H
NC2432	P392	STN2432H
NC3241	P392	STN3241H



#### **High Pressure Hoses**

Enerpac offers a complete line of high quality hydraulic hoses. To ensure the integrity of your system, specify only genuine Enerpac hydraulic hoses.



#### GA45GC Gauge Adaptor Assembly

Protect yourself from system overloading by simply ordering one part number for a pre-assembled gauge, adaptor block and coupler.

Page:

Page:	142

128

### **Single-Acting Hydraulic Nut Splitters**



#### Frozen or Corroded Nuts

Often nuts are difficult to remove, while loosening using tightening tools is possible, it generally

requires larger equipment and is time consuming.

The use of cutting torches or hammers and chisels can cause damage to the joint components, requires significantly longer setup and operational time, and can present a potential safety risk. **Hydraulic Nut Splitters** 

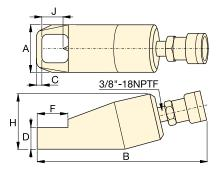
Nut splitting with the Enerpac Hydraulic Nut Splitters is the safest method. It takes less time and avoids costly damage to joint components. The head design fitted with heavy-duty chisels permits the splitting of nuts on a wide variety of applications. With the two blades models nuts are split from two side in one action.



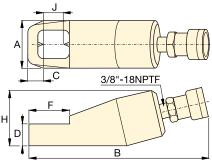


Bolt Range: M6 - M48 Hexagon Nut Range: 10 - 75 mm Capacity: 49 - 882 kN Maximum Operating Pressure: 700 bar

For Nut Splitter Model Nr.	Replacement Chisel Model Numbers								
	Moving	Static							
NC1019	NCB1019	-							
NC1924	NCB1924	-							
NC2432	NCB2432	-							
NC3241	NCB3241	-							
NC4150	NCB4150	-							
NC5060	NCB5060	-							
NC6075	NCB6075	-							
NC1924D	NCB1924	NCB1924D							
NC2432D	NCB2432	NCB2432D							
NC3241D	NCB3241	NCB3241D							



**Single Blade Models (NC)** 



**Double Blade Models (NC-D)** 



	Bolt Range	Hexagon Nut Range	Maximum Cutting Force	0il Capacity	Model Number	Dimensions (mm)									
	(mm)	(mm)	ton (kN)	(cm <sup>3</sup> )		A	В	С	D	F	Н	J	(kg)		
	M6 - M12	10 - 19	<b>5</b> (49)	15	NC1019	40	170	7	19	28	48	21	1,2		
	M12 - M16	19 - 24	<b>10</b> (98)	20	NC1924 *	54	191	10	26	40	62	25	2,0		
	M16 - M22	24 - 32	<b>15</b> (147)	60	NC2432 *	64	222	13	29	51	72	33	3,0		
	M22 - M27	32 - 41	<b>20</b> (196)	80	NC3241 *	75	244	17	36	66	88	43	4,4		
	M27 - M33	41 - 50	<b>35</b> (343)	155	NC4150	94	288	21	45	74	105	54	8,2		
	M33 - M39	50 - 60	<b>50</b> (490)	240	NC5060	106	318	23	54	90	128	60	11,8		
	M39 - M48	60 - 75	<b>90</b> (882)	492	NC6075	156	393	26	72	110	181	80	34,1		
	M12 - M16	19 - 24	<b>10</b> (98)	20	NC1924D	54	168	22	25	50	66	26	3,8		
	M16 - M22	24 - 32	<b>15</b> (147)	60	NC2432D	64	275	25	31	65	78	33	5,4		
	M22 - M27	32 - 41	<b>20</b> (196)	80	NC3241D	77	305	31	37	80	90	43	7,2		

Ordering Notes: Maximum allowable hardness to split is 44HRc. Not to be used on square nuts or stainless steel.

\* Available as Tool-Pump Set, see note on page 310.

### **NSC, NSH-Series, Nut Splitters**

### ENERPAC. 🖉

▼ Shown from left to right: NSH1927, NSC1927



Designed to meet the challenges of bolted pipe-line flange joints



#### NSC-Series Nut Splitters with integral hand pump

Powered by a built-in hydraulic hand pump, the NSC-Series are a ready-to-use tool – no need for hose, separate hand pump or couplings.

Nut splitters (up to NSH6575)

come in a carry case for portability

- NSC-Series with built-in small hand pump useful for subsea applications and working at heights
- Quick and easy cutting tip replacement
- Drop-tested revolving anchor point and safety lanyard
- Revolving composite handle for vibration and shock isolation
- Nut Splitters include set of hexagon keys and following spare parts: - cutting tip,
  - tip retention screw,
  - spare alignment screw
- CR400 female half coupler is standard (NSH).



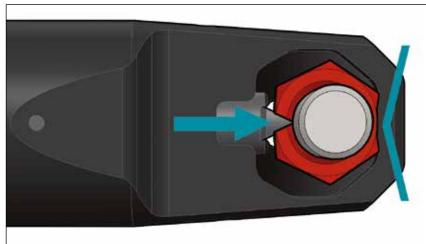
### Safety Lanyard FSC1

Carry Case

and easy storage.

Standard Safety Lanyard with each nut splitter. Includes steel cable with carabiners.

The sharp cutting tip and opposing convex reaction point encourages more efficient splitting by spreading the nut open rather than squashing the nut onto the stud. This makes it easier to rotate the nut for the second cut.





### **Single-Acting Integral & Hydraulic Nut Splitters**



### **Frozen or Corroded Nuts**

Often nuts are difficult to remove, while loosening using tightening tools is possible, it generally

requires larger equipment and is time consuming.

The use of cutting torches or hammers and chisels can cause damage to the joint components, requires significantly longer setup and operational time, and can present a potential safety risk.

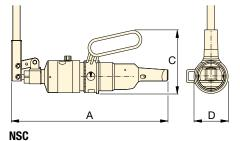
#### **Hydraulic Nut Splitters**

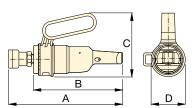
Nut splitting with the Enerpac Hydraulic Nut Splitters is the safest method. It takes less time and avoids costly damage to joint components. The head design fitted with heavy-duty chisels permits the splitting of nuts on a wide variety of applications.

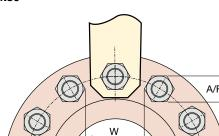


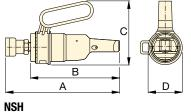


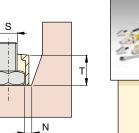
Bolt Range: M12 - M48 Hexagon Nut Range: 19 - 75 mm Capacity: 120 - 500 kN (12 - 50 ton) Maximum Operating Pressure: 700 bar (NSH-Series)

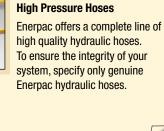














### **Joint Separation Tools**

Flange Spreading Wedges (FSC, FSH, FSM-Serie) provide quick and easy joint separation using hydraulic or mechanical force.

Page:

Page:

**์128** 

308

### ▼ NUT SPLITTER SPECIFICATIONS

Bolt Range	Hexagon Nut Range	Maximum Cutting Force	Oil Capacity	Model Number	Nut Splitter Type	Dimensions (mm)								À	Cutting Tip Service Kit Model Nr.					
	A/F					A	A   B		A   B		BC		D	Н	N	S	Т	W		
(mm)	(mm)	ton (kN)	(cm <sup>3</sup> )							max.	min.	max.		min.	(kg)					
M12 - M18	19 - 27	<b>12</b> (120)	-	NSC1927	Integral	353	-	152	81	18	11,5	24,5	26,5	53,5	5,8	NSH1927CTK				
M16 - M22	24 - 32	<b>15</b> (150)	Ι	NSC2432	pump	370	-	152	81	25	9,0	26,6	32,0	57,5	6,3	NSH2432CTK				
M12 - M18	19 - 27	<b>12</b> (120)	46	NSH1927		258	213	152	81	18	11,5	24,5	26,5	53,5	3,5	NSH1927CTK				
M16 - M22	24 - 32	<b>15</b> (150)	46	NSH2432		265	220	152	81	25	9,0	26,5	32,0	57,5	4,0	NSH2432CTK				
M24 - M30	36 - 46	<b>20</b> (200)	80	NSH3646	Hydraulic	290	239	169	93	34	16,0	39,0	44,0	83,5	6,9	NSH3646CTK				
M33 - M42	50 - 65	<b>36</b> (360)	230	NSH5065		377	322	210	185	45	23,0	49,5	52,0	108,0	10,9	NSH5065CTK				
M42 - M48	65 - 75	<b>50</b> (500)	328	NSH6575		396	345	220	202	54	27,0	61,0	65,0	135,0	24,5	NSH6575CTK				

Ordering Notes: Maximum allowable hardness to split is ASTM A194 Gr 2H. Not to be used on square nuts or stainless steel.

### **NSH-Series, Hydraulic Nut Splitters**

### ENERPAC. 🖉

Shown: NSH31 with NSPH3, NSH41 with NSPH4



- Designed to fit standard BS/ANSI flanges
- Blade positioning scale to eliminate bolt damage
- Adjustable cutting depth
- Ergonomically designed and positioned handle
- Interchangeable power heads with cutting blade
- Single-acting spring return power head (NSPH)
- Double-acting power head (NSPH-D) for subsea operation
- Nut splitters include spare chisel, spare set screw and wrench used to secure the chisel
- CR400 female half coupler standard on NSPH
- CR400 + CH604 couplers standard on NSPH-D.

### **ATEX certified**

• All NSH-tools are CE - ATEX certified.

## Versatile, reliable and trouble free operation



### **Blade Positioning Scale**

The pwer head can be adjusted to preset the blade cutting distance in order to prevent damage to the bolt thread as the nut is cut.

The blade positioning scale can be used with the following bolt and nut forms:

- Unified bolt threads (UN) with heavy series hexagon nuts;
- Metric bolt threads (M) with standard series hexagon nuts.



### **Steel Hand Pumps**

The **P80** and **P84** two speed hand pumps are ideal to operate nut splitters. The P84 can be used to power the double-acting tools.

### Page: 78

128



### High Pressure Hoses

Enerpac offers a complete line of high quality hydraulic hoses. To ensure the integrity of your system, specify only genuine Enerpac hydraulic hoses.

Page:

### Single- and Double-Acting Hydraulic Nut Splitters



### Hydraulic Nut Splitters

These Hydraulic Nut Splitters are the ideal tools for removing seized and corroded nuts,

eradicating the need for unsafe grinding or flame cutting.

They are designed with a single acting spring return cylinder and boast a 360 degree rotation, lockable handle improving operator safety.

The heavy duty blades can also be easily removed to enable replacement blades to be fitted.

#### **Operator Safety**

To improve operator safety an ergonomic, adjustable handle is available which can be easily fitted to the Nut Splitter. This lightweight, durable accessory can prevent injuries such as trapped fingers by eliminating the need to hold the tool itself.

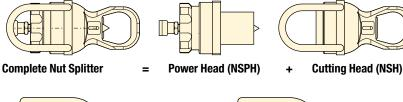
### ATEX Certified: Ex II 2 G c T6

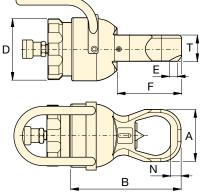
These Nut Splitters are tested and certified to conform to the 94/9/EC "ATEX Directive". The explosion protection is for Equipment Group II, Equipment Category 2 (Hazardous Zone Area 1) in Gas and/or Dust atmospheres.

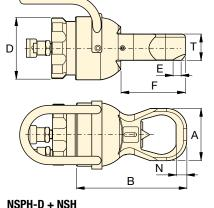




Bolt Range: M45 - M90 Hexagon Nut Range: 70 - 130 mm Maximum Operating Pressure: 700 bar









#### Joint Separation Tools

Flange Spreading Wedges (FSC, FSH, FSM-Serie) provide quick and easy joint separation using hydraulic or mechanical force.

**์**308

Page:

 For Power Head
 Cutting Tip

 Model Nr.
 Service Kit

 Model Nr.
 Model Nr.

 NSPH3
 NSPH3D
 NSPH3CTK

 NSPH4
 NSPH4D
 NSPH4CTK

#### ▼ NUT SPLITTER SPECIFICATIONS

NSPH + NSH

Bolt Range	Hexagon Nut Range	Maximum Cutting Force	Oil Capacity	Model Numbers Nut Splitter Components						Dimensions (mm)							
				Cutting Power Heads				Á			+ Power Head						
(mm)	(mm)	ton (kN)	(cm³)	Head	(kg)	Single- acting	Double- acting	(kg)	А	В	D	Е	F	Ν	Т	(kg)	
M45 - M52	70 - 80	<b>105</b> (1025)	550	NSH31	20	NSPH3	NSPH3D	22	132	308	190	7	189	28	81	42	
M45 - M56	70 - 85	<b>105</b> (1025)	550	NSH32	21	NSPH3	NSPH3D	22	145	323	190	15	200	30	81	43	
M45 - M64	70 - 95	<b>105</b> (1025)	550	NSH33	22	NSPH3	NSPH3D	22	160	331	190	11	200	32	81	44	
M45 - M70	70 - 100	<b>105</b> (1025)	550	NSH34	22	NSPH3	NSPH3D	22	174	342	190	11	204	35	81	44	
M76 - M80	110 - 115	<b>178</b> (1733)	1100	NSH41	32	NSPH4	NSPH4D	38	189	365	235	4,5	230	36	111	70	
M76 - M90	110 - 130	<b>178</b> (1733)	1100	NSH42	44	NSPH4	NSPH4D	38	219	393	235	3	246	36	111	82	

Ordering Notes: Maximum allowable hardness to split is ASTM A194 Gr 2H. Not to be used on square nuts or stainless steel.

