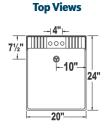
One convenient box...everything you need to install a Mustee laundry tub









Model Style Width (A) Length (B) Drain (C)

19CF UTILATUB® COMBO

Single 24" 18-Gallon Capacity



19CFT UTILATUB® COMBO WITH TOP COVER*

24"

231/2"

25"

Single

10"

10"



18-Gallon Capacity Three holes predrilled

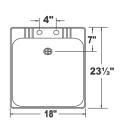
Three holes predrilled

*Includes Top Cover 19.204A (See page 37)

General: Furnish and install as shown on plans, UTILATUB® Laundry/Utility Tub Model 19CF as manufactured by E. L. Mustee & Sons, Inc. Model 19C shall be one piece molded construction using structural thermoplastic with matched metal molds under extreme heat and pressure. Tub to include integrally molded drain assembly, stopper, floor hardware, faucet, supply lines, P-Trap, top cover and Teflon* tape. Shall meet ANSI Specification Z 124-2017 Color: White.







12C UTILATUB® COMBO

Single

18-Gallon Capacity

Two holes predrilled

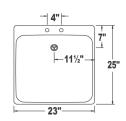




General: Furnish and install as shown on plans, UTILATUB* Laundry/Utility Tub Model 12C as manufactured by E.L Mustee & Sons, Inc. Model 12C-shall be one-piece molded Co-PolyPure™ tub, complete with drain, faucet, supply lines, P-Trap, Teflon* tape. Color: White with satin finish.







14CP UTILATUB® COMBO

14CP Single

20-Gallon Capacity Two holes predrilled





General: Furnish and install as shown on plans, UTILATUB* Laundry/Utility Tub Model 14CP as manufactured by E.L Mustee & Sons, Inc. Model 14CP-shall be one-piece molded Co-PolyPure™ tub, complete with drain, faucet, supply lines, P-Trap, Teflon® tape. Color: White with satin finish.