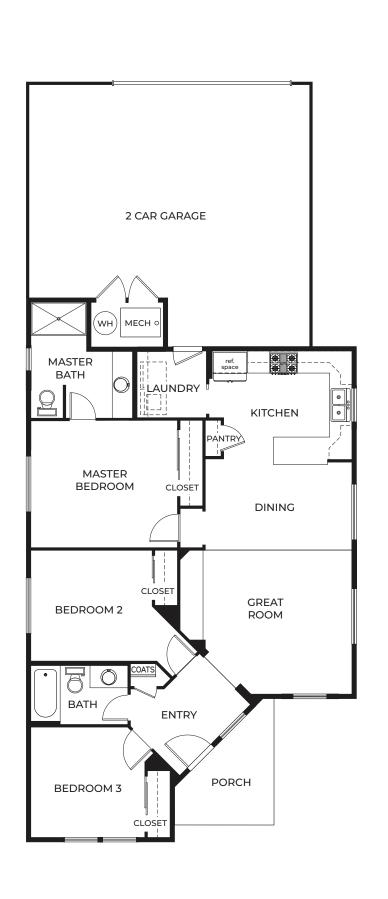


🔁 2 Car, Rear Entry Garage

## Specific Area Dimensions

Great Room	13'-3" x 13'
Dining Room	13'-3" x 8'
Kitchen	12'-11" x 9'-9"
Master Bedroom	13'-2" x 11'-5"
Bedroom 2	10'-3" x 9'-11"
Bedroom 3	10'-10" x 10'
Garage	26' x 24'



 These measurements are for informational purposes only. See blueprints for specific details.

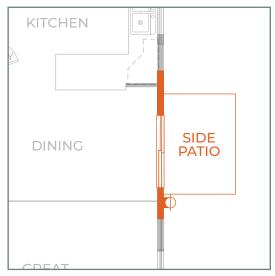


info@greenstonehomes.com | greenstonehomes.com

Greenstone<sup>™</sup> reserves the right to make changes or modifications to plans, elevations, specifications, materials, features, colors, and other guidelines without notice. Prices and product availability are subject to change. All maps, images, and renderings are conceptual and are not to scale.



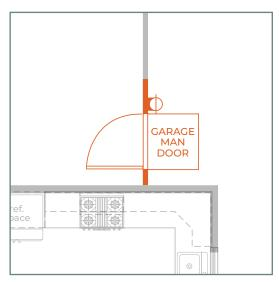
## Additional Options



Patio with Sliding Door



Fireplace with Built-ins



Garage Man Door



Stackable W/D with Hookups