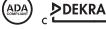
CIT367YG **36-INCH LIBERTY® INDUCTION COOKTOP**



MASTERPIECE® SERIES, TITANIUM GRAY GLASS, FRAMELESS





🗋 Home Connect

ALSO AVAILABLE:

CIT367YGS - Titanium Gray Glass with Stainless Steel Frame CIT367YM - Silver Mirrored Finish, Frameless CIT367YMS - Silver Mirrored Finish with Stainless Steel Frame

FEATURES & BENEFITS

- \star 3 extra-large Liberty® cooking zones allows more space and flexibility in placing larger cookware
- \star HeatShift[®] feature has three preset heat zones that allows you to change the power level by simply moving the pot across the cooking zone
- ★ MoveMode® feature allows easy transfer of settings without having to reset power levels when moving a pot across the cooktop
- \star CookSmart[®] with 5 pre-set temperature levels to effortlessly pan fry a wide range of foods
- 🖈 Connected Experience powered by Home Connect™ easily monitor and view the status of your cooktop from the app, and get remote diagnostics when you need help

GENERAL PROPERTIES	
Controls	Touch Controls
Home Connect™ (Wi-Fi Enabled)	Yes
ELEMENT PERFORMANCE	
Power of Full Surface Heating Element	3,300 W
Power of Full Surface Heating Element (In Boost)	3,700 W
Power of Front Left Heating Element	2,200 W
Power of Front Left Heating Element (In Boost)	3,600 W
Power of Back Left Heating Element	2,200 W
Power of Back Left Heating Element (In Boost)	3,600 W
Power of Center Heating Element	3,300 W
Power of Center Heating Element (In Boost)	3,600 W
Power of Front Right Heating Element	2,200 W
Power of Front Right Heating Element (In Boost)	3,600 W
Power of Back Right Heating Element	2,200 W
Power of Back Right Heating Element (In Boost)	3,600 W
Burners With Booster	All 5
ELEMENT SIZE	
Dimension of Front Left Heating Element	7 1/2 " x 9"
Dimension of Back Left Heating Element	7 1/2 " x 9"
Dimension of Center Heating Element	11 1/4 " x 9 1/2 "
Dimension of Back Right Heating Element	7 1/2 " x 9"
Dimension of Front Right Heating Element	7 1/2 " x 9"
TECHNICAL DETAILS	
Watts (W)	10,800 W
Circuit Breaker (A)	50 A
Volts (V)	208 / 240 V
Frequency (Hz)	60 Hz
Plug Туре	No Plug
Conduit	39" Flexible 3-Wire
Energy Source	Electric
DIMENSIONS & WEIGHT	
Overall Appliance Dimensions (HxWxD) (in)	3/8 "+3 7/8 " x 37" x 21 1/4 "
Required Cutout Size (HxWxD) (in)	3 7/8 " × 34 3/4 " × 19 7/8 "
Minimum Distance From Counter Front (in)	2 1 /2"
Minimum Distance From Rear Wall (in)	2 3 /8"
Net Weight (lbs)	55 lbs
WARRANTY	
Limited Warranty, Entire Appliance, Parts and Labor	2 Year

CIT367YG 36-INCH LIBERTY® INDUCTION COOKTOP MASTERPIECE® SERIES, TITANIUM GRAY GLASS, FRAMELESS



ACCESSORIES (OPTIONAL)

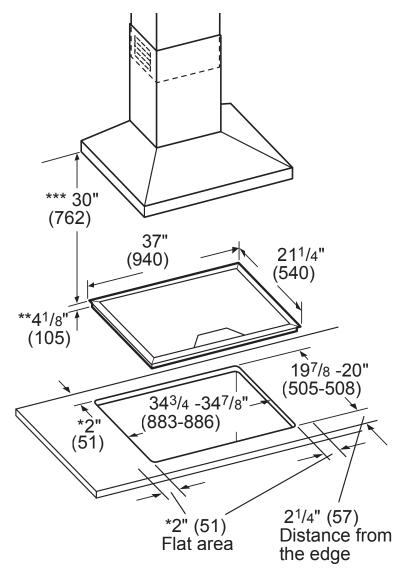


CHEFSPAN08 10" Stainless Steel Pan



TGRILLPANX Non-Stick Induction Grill 9" x 17"

36-INCH COOKTOP AND CUTOUT DIMENSIONS



NOTE: The work surface should be horizontal and level. The stability of the countertop should be confirmed even after making the cutout.

- * Minimum clearance from cutout to wall
- ** Installed depth includes a gap of 1" (26 mm) for ventilation
- *** Minimum clearance between the cooktop surface and lower edge of the exhaust hood.

measurements in inches (mm)



TROASTERT Stainless Steel Roaster Pan 10" x 16"



TEPPAN1016 Griddle Style Teppanyaki 10" x 16"



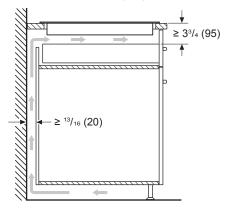
INSTALLATION ABOVE A THERMADOR WALL OVEN



When installing an oven or oven with a drawer in combination with a cooktop, a minimum distance between the cabinet floor and countertop (B) is required. Reference the table for dimensions. Refer to the oven installation guide for all other measurements.

VENTILATION CLEARANCE REQUIREMENTS

Measurements in inches (mm)



These warranties give you specific legal rights and you may have other rights that vary from state to state. Full warranty and limited warranty from date of installation. For complete warranty details, refer to your Use & Care manual, or ask your dealer.

Specifications are for planning purposes only. Refer to installation instructions and consult your countertop supplier prior to making counter opening. Consult with a heating and ventilation engineer for your specific ventilation requirements. For the most detailed information, refer to installation instructions accompanying product or write to Thermador indicating the model number. Specifications are correct at time of printing. Thermador reserves the right to change product specifications or design without notice. Some models are certified for use in Canada. Thermador is not responsible for products that are transported from the U.S. for use in Canada.

1 800 735 4328 | USA THERMADOR.COM | CANADA THERMADOR.CA | ©2022 BSH HOME APPLIANCES CORPORATION. ALL RIGHTS RESERVED.