

HAWK Talon

Tight Area Floor Machine Scrubber, Edger Spotting, Tight Spaces, Baseboards, Stairs

Operation • Care • Service



This machine is built for intensive professional use in an commercial environment. The manufacturer reserves the right to make changes to improve the design of the product without notice. Minor changes may not be documented.

IMPORTANT!!!

Before you use your Talon, read the following instructions:

- 1. Be sure to choose the correct accessory for the work you are going to perform.
- 2. Do not run the brush or pad on the power cord. If the cord is damaged, contact your local distributor for replacement of the power cord.
- 3. Make sure personnel using the machine has the required skill and has been in formed about the safety requirements when using the unit.
- 4. When changing accessories, or during maintenance, make sure to unplug the power cord.
- 5. Make sure that the accessory you are using conforms with the surface you are cleaning.

INSTALLATION OF ACCESSORIES

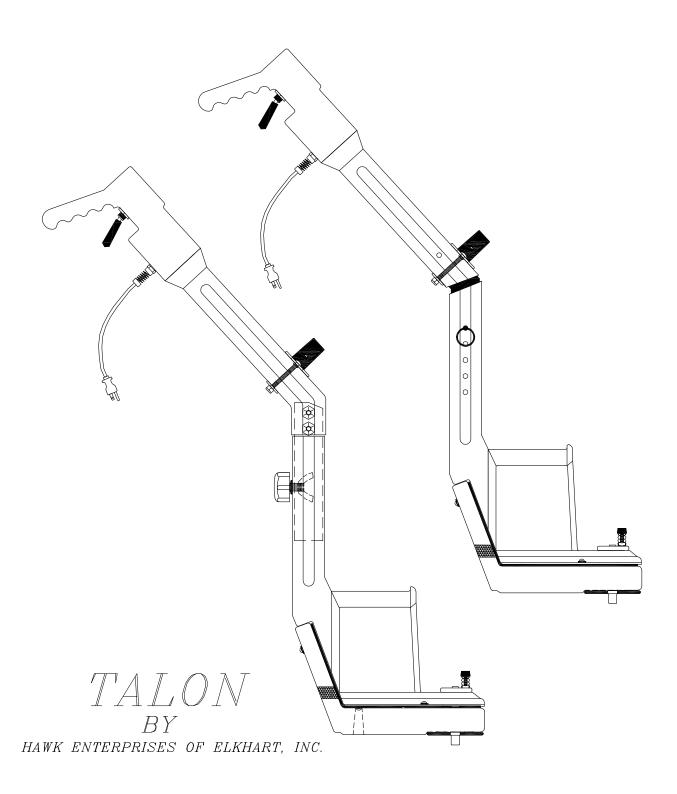
- 1. Be sure to choose the correct accessory for the work you are going to perform.
- 2. A tri-lock system holds the accessory to the drive plate. To install or change accessories, press drive lock button and twist accessories on.
- 3. To use the machine, plug the unit into a grounded wall outlet and press the switch to turn the machine on.

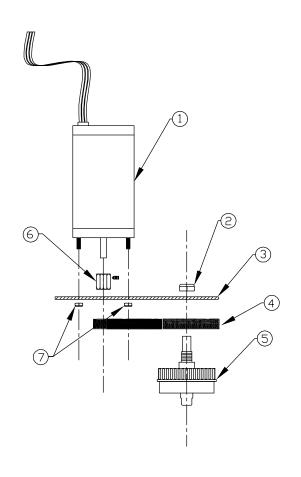
OPTIONAL SOLUTION TANK

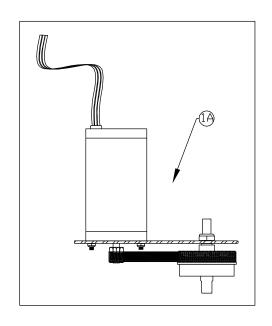
- 1. Place the tank on the handle and secure it with the locking plate.
- 2. Connect the solution line to the distribution tube.

Specifications

Model#	TALON
Part#	F0036-115
Power Supply Input	115V 60 Hz AC
Motor	1/8 HP, 115V AC, 1.14A
Cord	50', 16-3, Yellow, Detachable
Brush Size	6 or 8 Inch
Brush Speed	500
Dimensions	6" x 11" x 47"
Weight	10.5lbs (Cord not included in weight)
Shipping Weight	21 lbs.

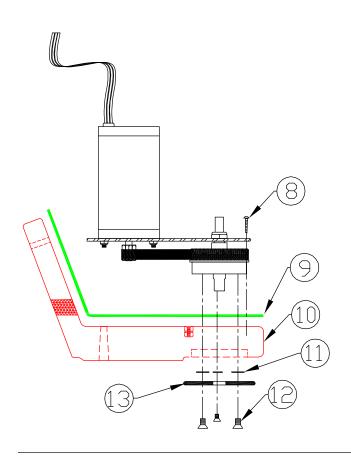


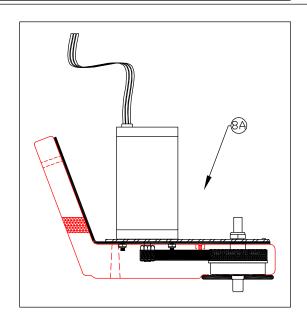




PAGE TWO 1 THUR 7

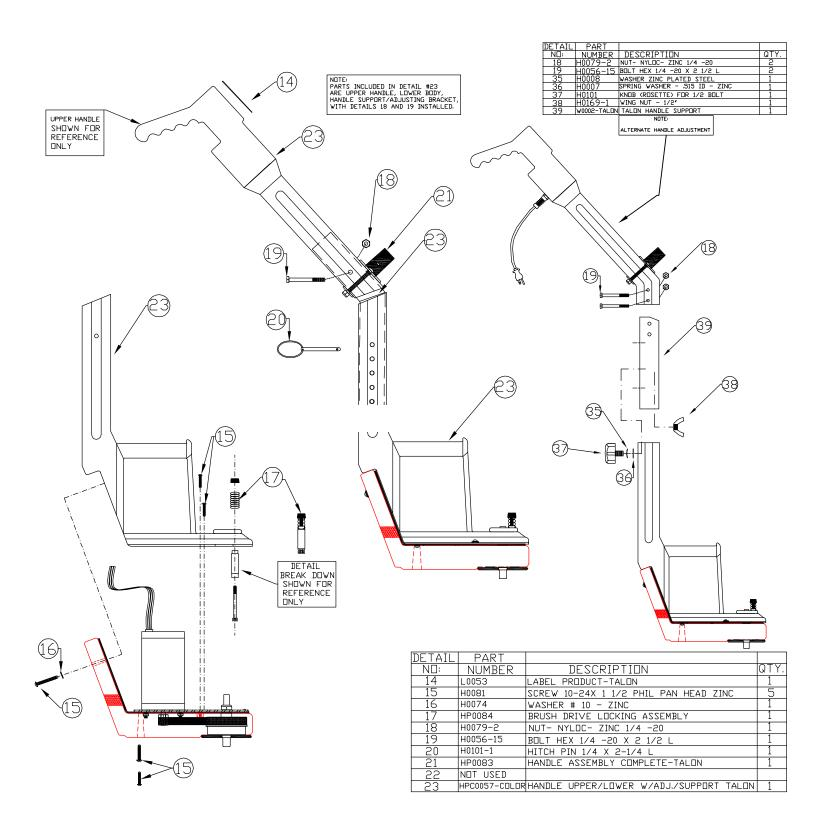
DETAIL	PART		
N□:	NUMBER	DESCRIPTION	QTY.
1A	HP0087	MOTOR & PLATE ASSEMBLY	1
1	E0098	MOTOR 115∨ DC	1
2	H0090-2	NUT 1/2 - 13 NYLOCK,THIN	1
3	M0065P	MOTOR PLATE-TALON	1
4	C0014-5	BELT 140 X L050	1
5	HP0085	DRIVE PULLEY ASSEMBLY-TALON	1
6	HE0002	MOTOR PULLEY W/SET SCREW	1
7	H0170	NUT 10-32 NYLOCK-ZINC	2

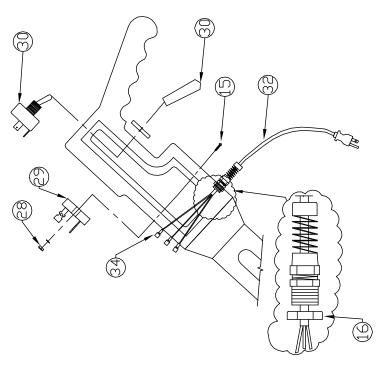


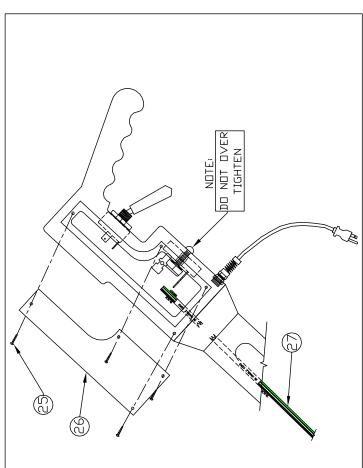



PAGE THREE 8 THUR 13

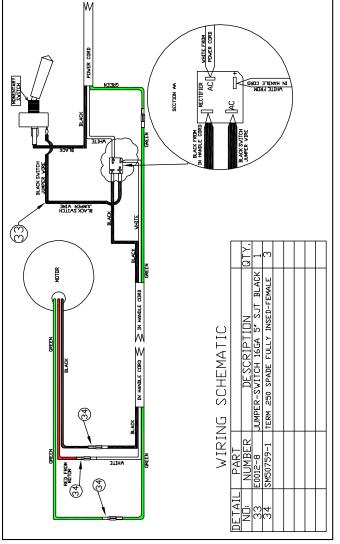
DETAIL	PART		
N□:	NUMBER	DESCRIPTION	QTY.
88	HP0087-1	MOTOR PLATE & BODY ASSEMBLY COMP.	1
8	H0059	SCREW PAN HEAD #8X3/4	1
9	C0064	GASKET LOWER MOTOR PLATE ASSY.	1
10	C0056	BODY - TALON BLACK /SHOE	1
11	H0008-1	WASHER ZN STEEL 3/8 X 5/8 X .032F/W	3
12	H0107-1	SCREW SS FHEAD CAP 1/4-20 X 1/4	3
13	AS015306B	DRIVE PLATE - TALON	1











	Grit Eder Brush
AS001	Main use: stairs, room angles,
	baseboards
AS002	Nylon Brush
ASUU2	Main use carpet, furniture
AS003	Pad Holder
A5005	Main use: Pad driver
AS005	Grit brush
	Nylon edger brush
AS006	Main use: Stairs, room angles,
	baseboards
AS007	Solution Tank

Talon # F0036-115-Black

115V-50/60Hz

Power Cord: 50 Foot (16/3)

Motor - 1 Amp

RPM: (Brush) 500

Weight lbs

Solution tank: 4 Quarts