

rdi® RAILING



METALWORKS EXCALIBUR® PRODUCT INFORMATION



MetalWorks Excalibur Steel Railing combines strength with a traditional and timeless style. Factory welded, fully assembled panels with hidden attachments and pre-attached brackets, allow for easy installation. Available in a traditional two rail design or in three decorative styles with textured matte black and hammered bronze finishes.

FEATURES & BENEFITS

- Panels with square balusters are factory welded — no assembly required
- Pre-attached brackets on posts make level installation easy and ensure consistent bottom spacing
- Mix and match perfect complement to Transform[®] composite railing
- Decorative infill styles offer custom looks
- Premium powder coating provides maximum durability
- 15 Year Limited Warranty





Matte Black

Hammered Bronze

CENTRALIA, IL 866.755.7636 MOBERLY, MO 800.892.5850 MT. PLEASANT, IA 800.258.5809

SPRING HILL, KS 800.490.4320

Proudly Supplied By



Visit our website at www.midambuilding.com

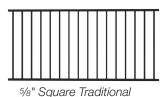


SOLARGUARD®

SolarGuard is a material composition that provides fade resistance* so that your outdoor living products will look good for years to come.

*Does not apply to white vinyl products.

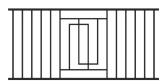
INFILL STYLE OPTIONS



5/8" Mosaic



1/2" Round Horizontal Latitudes Rod Rail



5/8" Serpentine

