

# Strength. Security. Performance. Peace of Mind.


Trilennium® delivers 3x the strength, 3x the security and 3x the performance with one multi-point locking system, resulting in maximum peace of mind and homeowner satisfaction.


Operating as one, all three bolts engage when the door is closed, fighting deflection even when the door is unlocked.

One movement of the key or thumbturn activates all three bolts, drawing the door into perfect alignment with three true deadbolts that cannot be compromised. Plus, it's easy to use. Just one turn of the lever disengages all three bolts for easy operation time after time.

Trilennium's superior strength works when others fail, achieving the industry's highest ratings for structural and forced entry testing. A solid, one-piece I-Beam runs the full length of the lock. This not only increases the strength and precision of the lock, but also strengthens the door edge, preventing warping over the life of the panel.

# How Trilennium® Works









LEVEL ONE Trilennium<sup>®</sup> Hardware











Protect your home while reflecting your unique style with Trilennium's extensive portfolio of beautifullydesigned hardware options. Choose your level, choose your style, choose your finish. The choice is yours!

## Level One Trilennium® Hardware





Eclipse Entry Set SHOWN IN SATIN NICKEL





















Pinnacle Entry Set

SHOWN IN VICTORIAN BRONZE

Available in:













Rectangular Entry Set SHOWN IN BLACK

Available in:









Curved Entry Set

SHOWN IN SATIN NICKEL

Victorian Satin Bronze Nickel



Horizon Entry Set SHOWN IN BRIGHT BRASS

Available in:







## **Trilennium Hardware Lever Options**









Rectangular Lever SHOWN IN BLACK







Horizon Lever SHOWN IN BRIGHT BRASS Eclipse and Pinnacle, and Rectangular and Curved levers are interchangeable and available upon request on all new orders.

The Trilennium Hardware collection combines elegant design with precision engineering for beautiful, reliable performance.


Trilennium Hardware is available in entry, inactive and dummy functions.















## Level Two EMTEK®



Modern Entry Set SHOWN IN POLISHED CHROME



Stainless Steel Entry Set SHOWN IN BRUSHED STAINLESS STEEL



Arched Entry Set SHOWN IN MEDIUM BRONZE PATINA



Rectangular Entry Set SHOWN IN MEDIUM BRONZE PATINA



SHOWN IN FLAT BLACK PATINA

### EMTEK® brings interesting, well made hardware back into American homes. All EMTEK® Hardware is available for entry, patio, inactive and dummy functions.

#### **EMTEK**<sup>®</sup> Lever Options

Available levers appear below escutcheon types.

Poseidon

a r

Stuttgart

Tuscany

Medici

Napoli

Padua

SHOWN IN MEDIUM BRONZE

SHOWN IN OIL RUBBED BRONZE

SHOWN IN POLISHED CHROME

SHOWN IN POLISHED CHROME

SHOWN IN SATIN NICKEL

SHOWN IN MEDIUM BRONZE

# Modern SHOWN IN SATIN NICKEL

SHOWN IN SATIN NICKEL

SHOWN IN FLAT BLACK



SHOWN IN OIL RUBBED BRONZE



SHOWN IN OIL RUBBED BRONZE

Hercules SHOWN IN POLISHED CHROME



Helios SHOWN IN OIL RUBBED BRONZE

Hermes

SHOWN IN SATIN NICKEL





SHOWN IN FLAT BLACK



#### Stainless Steel Rectangular & Arched

Aurora

Cimarron

Durango

Montrose

Teton

Lariat

Yuma\*

SHOWN IN MEDIUM BRONZE

SHOWN IN FLAT BLACK

SHOWN IN MEDIUM BRONZE















Hercules SHOWN IN BRUSHED STAINLESS



SHOWN IN FLAT BLACK

Finishes

2. SATIN NICKEL

4. SATIN BRASS

7. FLAT BLACK

1. OIL RUBBED BRONZE

3. POLISHED CHROME

5. MEDIUM BRONZE PATINA

6. TUMBLED WHITE BRONZE

8. FLAT BLACK BRONZE PATINA

9. BRUSHED STAINLESS STEEL

Poseidon SHOWN IN BRUSHED STAINLESS





Rectangular Entry Set

SHOWN IN MEDIUM BRONZE

Finish Availability

1.2.3.4.7

5, 6, 8

5, 6, 8

MODERN

STAINLESS

ARCHED

TUSCANY

RECTANGULAR

Curved Entry Set SHOWN IN SILICON BRONZE MEDIUM SHOWN IN SILICON BRONZE DARK



Level Three Rocky Mountain Hardware®

Rectangular Entry Set



Stepped Entry Set Arched Entry Set SHOWN IN WHITE BRONZE MEDIUM SHOWN IN WHITE BRONZE MEDIUM



SHOWN IN SILICON BRONZE LIGHT



SHOWN IN SILICON BRONZE RUST

#### **Rocky Mountain Hardware Lever Options**

Each escutcheon may be combined with any of the following levers and is available in your choice of ten patina finishes.





- W

SQUARE TWIST LEVER IN WHITE

BRONZE, LIGHT

L132

L160

WING LEVER

L224 M, L228 L

IN SILICON BRONZE, MEDIUM

RIDGE LEVER

L276

FALCON LEVER

IN WHITE BRONZE, MEDIUM



L103 M, L112 L

IN WHITE BRONZE, MEDIUM

CHUB I FVFR



L115 M, L158 L

ACANTHUS I EVER

IN SILICON BRONZE MEDIUM

MONARCH LEVER IN WHITE BRONZE, MEDIUM



L102





L111

TWIG LEVER





L107

SLUGGER LEVER

L109 M, L119 L

IN SILICON BRONZE, MEDIUM

L301 M. L302 L L304

LEGACY LEVER

STRAP LEVER



L123

L126

TRIPLE TWIST

LEVER IN WHITE BRONZE, LIGHT

REED LEVER

OLD WORLD LEVER

IN WHITE BRONZE, MEDIUM





L163

L580

L307

JANE LEVER

MADDOX LEVER

IN WHITE BRONZE, MEDIUM

EURO LEVER

IN SILICON BRONZE, MEDIUM

L135 M, L147 L

OLYMPUS LEVER


















L174

LARIAT LEVER

IN SILICON BRONZE, DARK





IN SILICON IN WHITE BRONZE, BRONZE, BRUSHED BRUSHED

#### **Entry Set**

Entry, patio, inactive and dummy functions.

#### **Grip Set**

Grip sets are available in both *one-piece* and *sectional\** styles for entry, patio, inactive and dummy functions.

\* Fleur De Lis is not available in the Sectional Grip Set.

#### FINISHES

- 1. SILICON BRONZE LIGHT
- 2. SILICON BRONZE MEDIUM
- 3 SILICON BRONZE DARK 4. SILICON BRONZE RUST
- 5. SILICON BRONZE BRUSHED 6. SILICON BRONZE DARK LUST
- 7. WHITE BRONZE LIGHT
- 8 WHITE BRONZE MEDIUM 9. WHITE BRONZE DARK 10. WHITE BRONZE BRUSHED





#### **CHOOSE YOUR LOCK**

With multiple options to choose from, there is a Trilennium® Multi-Point Lock to fit every entry system need.

#### TRILENNIUM® 3000

Multi-point security for standard door panels (Single and French active panels).

#### TRILENNIUM® 3070

Features narrow 7/8" profile for "proud edge" door panels (Single and French active panels).



#### TRILENNIUM® 3020

French Mortise Lock
For the inactive door
in French units,
the 3020's I-Beam
enhances system
strength.



#### TRILENNIUM® 3500

Five-Point Lock

Delivers enhanced security for French doors with five locking points (French active panels).



## TRILENNIUM® COMPATIBLE ASTRAGAL

Enhance protection against leaks and drafts with our cost-efficient Trilennium Compatible Astragal (3000 and 3070 only).



