


SIZING TIPS & TRICKS

6 CAN'T-MISS COLOR SCHEMES

WINDOW SELECTION GUIDE DECISION-MAKING MADE EASY



"The opportunity to have light pour in from all sides has been life changing."

– Hilton Carter Plant and Interior Stylist on freshening up his Baltimore home



"

"Natural light is so important when it comes to designing a home. It changes throughout the day and animates a space by creating unexpected shadows and sunny spots that make a space more dynamic."

> – Jessica Davis Founder and Designer at Atelier Davis



CONTENTS

16 Creating a look Size, shape and placement

24

Grilles

Hardware

48 Window selection cheat sheet

08 3 steps to selecting new windows Let's narrow down your options

COVER A-Series casement window in black with colonial grilles.

PRECEDING SPREAD E-Series casement and picture windows in black with custom specified equal light grilles.

ABOVE 100 Series single-hung windows in black with colonial grilles.

10 Windows 101 Window types and vocabulary

> Color 34

> > 42



50

Glass Types, upgrades, and more

56 Find your window series

60 **Checklist for** creating your own unique look



Find advice from top home and design experts wherever you see this icon.

LOVE THE LIFE YOU SEE®

Windows are one of the most important elements in your home's design. With the ability to let in energy- and mood-boosting natural light, highlight views, and usher in fresh breezes, their power goes beyond the purely functional. They can make a room and change the way you feel and live in your space.

We're here to guide you through the process of picking out windows that'll make you love the way your home looks, feels, and functions. Let's get started!

OPPOSITE PAGE 400 Series casement windows in black.



GETTING STARTED

3 STEPS TO SELECTING NEW WINDOWS

Narrow down your options by working through the following questions:

What types of windows do you want?

Knowing what the types of windows are called and how they work is the first step to understanding your options and essential to successfully working with a pro.

2 What look are you going for?

Details like size, color, grilles, and hardware collectively create a look. Learn to navigate all these options to create a look that suits your home's style.

3 What are your needs for energy efficiency? Understanding glass is key to selecting optimal windows for your climate and geographic location.



THIS PAGE, LEFT TO RIGHT

100 Series casement window in black, 400 Series casement window in dark bronze,
200 Series tilt-wash double-hung window in white with window opening control device,
and A-Series casement window in clear coat pine with modified colonial grilles
with 2 1/4" rail to simulate a double-hung window.

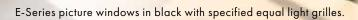
OPPOSITE PAGE A-Series casement window in black.



WINDOWS 101

WHAT KIND OF WINDOWS DO YOU WANT IN YOUR HOME? WE'LL WALK YOU THROUGH:

- Window types
- Window vocab





WINDOWS 101

WINDOW TYPES

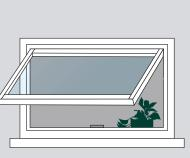
The first choice you'll make? Window types! Find out how various window types function, where they work best, and how they create distinct looks.



Casement window^{*} WHAT: The one that cranks open

WHERE: Popular above kitchen sinks because they are easy to open

FUN FACT: Can be as big as 8 feet tall for more light and fresh air



Awning window^{*} WHAT: The one that cranks open

from the bottom

WHERE: Often placed higher on walls for privacy and air flow

FUN FACT: Can stay open in the rain so you hear the pitter-patter and feel the fresh air



Single- and Double-Hung windows WHAT: The ones that slide up and down

WHERE: Often placed ... well, everywhere

FUN FACT: Some of the most common windows in America



Picture window WHAT: The one that doesn't open

WHERE: Often combined with windows that do open

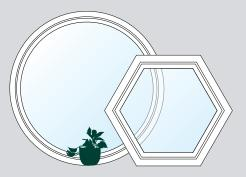
FUN FACT: Great way to frame views and fill your space with natural light



Gliding window

WHAT: The one that slides side to side


WHERE: Often found in kitchens, bedrooms, and living rooms FUN FACT: Like a sliding glass door but smaller



Specialty Windows WHAT: The ones that don't open but come in fun shapes

WHERE: Often used as a design statement

FUN FACT: Shapes to fit even the most unique personalities



Pass-Through Window WHAT: Sits just off your countertop and slides smoothly open

WHERE: Popular in kitchens that open to a patio or deck

FUN FACT: Impressive way to host a party and really open up your spaces

*Drawings reflect approximate operation only. See <u>andersenwindows.com</u> to view specific product details.

ANDERSEN WINDOWS & DOORS 12

MODERN, TRADITIONAL, OR SOMETHING IN BETWEEN?



Casement, gliding, and picture are

go-to window types for a modern

or contemporary home, especially

with narrow frames that allow for

large expanses of glass.



Single- and double-hung windows are simply classic in a traditional home, especially when they feature grilles, and moredetailed and decorative frames.





Bow and Bay windows WHAT: The cozy nooks with at least three windows

WHERE: Most often used in living rooms and bedrooms

FUN FACT: Angled out beyond the house wall for extra space inside



Love a mix of modern and traditional style? We've got selection tips for blending the two no matter the types of windows chosen. Turn to page 16 for details. WINDOWS 101

WINDOW VOCAB

Knowing the parts of a window will help you describe what you like and communicate effectively with the professionals working on your project.

JAMB

The pieces forming the top and sides of a frame. (Gray jamb liner shown on either side of window unit.).

FRAME

The outer structure of the window. Holds the sash in place.

SASH -

Stiles, rails, and glass that together form the venting capabilities of the window.

STOOL \

The horizontal piece jutting out at the bottom of a window frame.

GRILLES

Bars applied to the glass to create an ornamental pattern.

RAILS Horizontal pieces of

STILES

Vertical pieces of a sc

TRIM

The millwork or moldi surrounding a window not a part of the wind but does complete the of a window.

PRODUCT SHOWN 400 Series double-hung

with colonial grilles (upp

a sash.						
ash.						
ing						
ling w. It's						
w. If s dow						
aow ie look						
window in pine	interio	r.				
er sash only).		/				

HOW DO YOU WANT YOUR WINDOWS TO LOOK? WE'LL WALK YOU THROUGH:

- Size, shape, and placement
- Color
- Grilles
- Hardware
- Window selection cheat sheet



SIZE, SHAPE, & PLACEMENT

Whether you're working with an architect to design every inch of your dream home or replacing windows in your existing home, you probably have more options than you realize when it comes to window size, shape, and placement. Let us explain!



Jessica Davis Founder and Designer at Atelier Davis

A look at proportions





9

3

EXPERT OPINION: Is bigger better? A designer weighs in

The right size of window will depend on your home's style and your needs. Interior Designer Jessica Davis shares these three steps for sizing windows exactly right.

GATHER INSPIRATION

Look for homes that are the same style as yours on Pinterest, Instagram, and elsewhere. Rules change from style to style. The proportion and size of a window on a contemporary home might be altogether different than something you'd see on a colonial or Victorian home.

NOTE PROPORTIONS

Do windows go to the ground? How close to the ceiling do they end? Are the windows more long and thin? Is the ratio of width to height 1-to-3 (so 1 foot of width for every 3 feet of height), which might be more Victorian, or 1-to-2, which might be more colonial?

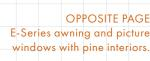
CONSIDER FURNITURE PLACEMENT

For example, in a bedroom, you might want windows on either side of the bed above the nightstands, but the size of the bed and the height of the nightstands will play into the size and location of the windows.*



Colonial window proportions

RIL
Victorian windo proportions



*As always, take care when placing furniture near windows. For more information about window safety and furniture placement, check out our Look Out for Kids program

18

Modern window

proportions

"You want to think abou how window placement and size affects the layout and furniture arrangement inside. It's a push and pull." - Jessica Davis Founder and Designer at Atelier Davis

SIZE, SHAPE, & PLACEMENT

If you've ever dreamed of making the windows in your home bigger, a great time to do it is during a remodel when walls might be opened up for other reasons. No remodel on your horizon? You can still take this step. It involves hiring a contractor to enlarge the rough opening (the opening in your wall where a window or door is installed) so it can accommodate a bigger window. You could even turn a window into a door!

WHEN BIGGER IS BETTER: MEET THE PASS-THROUGH WINDOW

Indoors or outdoors? You don't have to choose with a large-scale pass-through window, which completely opens up a wall in your home — pass the chips, please. Find it in folding, sliding, and automatic opening options. You can even pocket this window, so it disappears into the wall when open.



MultiGlide[™] pass-through window.

CAN A WINDOW BE TOO BIG? IN A WORD, "NO!"

If you're worried larger windows will make your home feel too cold or too hot, we're guessing you're speaking from the experience of living in a home with past-prime windows. A quality window should improve the comfort of your home — even if it's 8 feet tall, like the ones below — here's how:



8-foot tall A-Series casement windows in black

WANT TO UNDERSTAND ALL THE WAYS GLASS CAN IMPACT WINDOW PERFORMANCE? FLIP TO PAGE 50.



*Color of glass is for demonstration purposes only and does not represent that actual color of the glass itself

FRAME:

High-performing materials, like wood and Fibrex[®] composite, form the base of our windows, providing excellent insulation and the durability needed to resist water, weather, and more.

GLASS:

Dual-pane windows include two panes of glass with an air space in between to help reduce the transfer of heat, making the windows more energy efficient. The air space is filled with an argon gas blend, which improves insulation.

PROPER INSTALLATION:

Enables optimal performance by making sure a window fits well into its opening and is appropriately sealed.



SURPRISING SHAPES & SIZES

An unexpected shape or dramatic sizing can add charm and character to a home.



At a gable, a triangle window



On a stairway landing, a circle window creates a visual break



GO HIGH

and bathrooms. WHY: Light plus privacy.

WINDOW PLACEMENT: **GO HIGH OR LOW?**

WHERE: Anywhere you don't plan to put furniture. WHY: Views, plus light and airflow. **REMEMBER:** Safety glass is a good idea and may GO LOW

IS PAGE in black with custom specified equal light grilles.





window expands the space the outdoors.

WHERE: Bedrooms, foyers, entries, great rooms,

REMEMBER: Wall structure supports might need to be altered, so consult your contractor or builder.



COLOR

Windows are a long-lasting part of your home. To help you pick a color you'll love for as long as they last, we're sharing some tips, plus advice from our friends at Sherwin-Williams.

HOW IT WORKS:

- Windows are often one color on the interior to match your woodwork and another color on the outside to match your exterior.
- Depending on the window you choose, you'll pick between a factory finish (painted or stained), custom color, or in some cases you can order your windows unfinished on the interior.
- Most of our windows can be ordered unfinished. This gives you the option of painting or staining them to perfectly match your home's interior woodwork.

Questions to get you thinking about color:

- 1. Do you want windows that stand out or blend in?
- 2. What colors suit your home's exterior color?
- 3. Are there certain colors associated with your home's architectural style?

Because you might not always dream in (standard) color

With 11 standard colors on most of our products and 50 colors plus custom capabilities through the E-Series product line, you'll find what you need to bring your style to life.

3 favorite window colors

We're sharing some pointers about where white, black, and dark bronze windows work particularly well. Of course, this is just a starting point. You get to decide what's best for your home.

WHITE WINDOWS





White windows have a clean look that's absolutely timeless. They look extra sharp on homes with white trim and gray or blue exteriors. They also work well with brick or cedar exteriors. On an interior, they can help create a bright and airy mood.

BLACK WINDOWS





Black windows have the unique ability to frame a view the way a mat frames a painting. They look great on modern homes as well as on traditional homes going for a modern-classic look. When you want to make a statement, they really pop against a light-colored exterior (think stucco, stone, or white painted siding).

DARK BRONZE WINDOWS



This rich dark brown shade looks particularly beautiful on exteriors. It provides a nice contrast against a white or cream-colored home. If you prefer your windows to blend in, its warmth complements wood siding beautifully. It's a great option when you want a darker color but not black.

*Exact color options will depend on window product line chosen. Printing limitations prevent exact duplication of colors. See your Andersen dealer for actual color samples.





COLOR

EXPERT OPINIONS: Matching window & exterior color: 3 winning approaches

Sherwin-Williams color experts Sue Wadden and Kiki Redhead share these ideas for creating a beautiful and timeless exterior color palette.



Sue Wadden Sherwin-Williams Director of Color Marketing



Kiki Redhead Sherwin-Williams

Global CMF & Trend Manager Performance Coatings Group



DARK MONOCHROME Match windows to exterior for a bold statement. WHEN TO DO IT: On a home with minimal trim. it can look "super contemporary and fresh," Wadden says.



HIGH CONTRAST

Contrast window and exterior for a look that catches the eye.

WHEN TO DO IT: On a home with architectural details that can be highlighted through the contrast.

EARTHY NEUTRALS

Select earth tones to create a minimalist aesthetic.

WHEN TO DO IT: On a home where the goal is to blend in with the landscape, Wadden recommends.



ANDERSEN WINDOWS & DOORS



WILL COLOR LAST?


Yes! Our windows are low maintenance and won't need repainting. The reason for this has to do with materials and construction. Ready for a technical detour?

CLAD WOOD VS. COMPOSITE WINDOWS



CLAD WOOD

Made of a wood core and covered with a protective material (for example, aluminum on the E-Series), our clad wood windows retain color without requiring repainting due to the durability of their cladding materials.



COMPOSITE

Made of a mix of wood fiber and thermoplastic polymer, Fibrex[®] material is what our 100 Series composite windows are made of. Color is mixed in during manufacturing. The result is long-lasting beauty that will never fade, flake, blister, or peel."

*The E-Series, A-Series and 100 Series product lines even come with limited warranties on color finish

3 approaches to interior window color



FRAME THE LANDSCAPE

Create a clean, modern look with black windows set against a trim that's painted the same color as the surrounding wall. The stark contrast puts the focus on the view outside, similar to a drywall return.



YIELD TO THE

LANDSCAPE Create a bright, airy look in a space that emphasizes natural light with white windows and walls. Add in matching grilles for a touch of architectural detail that won't significantly obstruct views or light.



MAKE A STATEMENT

Add some personality to your home with a bright trim color painted to match the woodwork. A white window won't compete with the color. And remember you can choose to do this in just one room!

HEALTHY HOME SOLUTIONS

Whether you're concerned about VOCs or want to lean into natural ventilation, we have products that can help you create a healthier home.



100 Series windows Andersen certifies the vast majority of all products to the Indoor Advantage[™] Gold certification by SCS Global Services.



TruScene[®] insect screens can enhance natural ventilation by letting in 25% more fresh air than our conventional insect screens.

THIS PAGE, BOTTOM, LEFT TO RIGHT

100 Series casement window in black and A-Series casement window in clear coat pine with modified colonial grilles with 2 1/4" rail to simulate a double-hung window.

> **OPPOSITE PAGE, LEFT TO RIGHT** 100 Series single-hung insert and picture windows in white and E-Series casement window in black with colonial grilles.

TALK LIKE A PRO: TRIM VS. DRYWALL RETURN



TRIM

The trim is the millwork or molding surrounding your window. It's not considered a part of the window, but it completes the look of a window. Trim is designed to match the style of a home and often matches the millwork or molding used throughout the home.


28





DRYWALL RETURN

A drywall return is when a window is installed in a wall without any surrounding trim. It creates a very clean, modern look. Want to create a similar look but keep your window trim? Check out "3 approaches to interior window color" for a technique that'll trick the eye.



6 COLOR SCHEMES FROM SHERWIN-WILLIAMS

Want someone to do the color work for you? You're in luck! Sherwin-Williams colorists created these color palettes with our top window colors in mind. Each palette includes colors for your home's windows, exterior, trim, and accents.

	EXTERIOR	TRIM	ACCENT	
Andersen White*	SW7602 Indigo Batik	SW7674 Peppercorn	SW7715 Pottery Urn	Anc Ter
Andersen	SW7069	SW7541	SW9093	And
Black	Iron Ore	Tricorn Black	Nearly Brown	Sa
Andersen Dark	SW7551 Greek	SW2345 Nuthatch	SW7650 Ellie Gray	Anc Ca
Bronze	Villa		Line Oldy	Cu
SHEP	rwin-Willi <i>i</i>		' in-Williams offer oors so you can d	
0 0 00			curb appeal!	
OPPOSITE PA E-Series case				



nd stain colors to match Andersen® windows perfectly coordinated exterior look – talk

*The shade of white may vary by product line. Printing limitations prevent exact duplication of colors. See your Andersen dealer or Sherwin-Williams store for actual color samples.

EXPERT OPINIONS:

How to create your own perfect exterior color palette

Sherwin-Williams color experts Sue Wadden and Kiki Redhead share their process for narrowing down color choices so your home's exterior, windows, and trim complement each other beautifully.

IDENTIFY THE MOOD YOU'RE GOING FOR:

Do you want something bright and airy? Something muted? Something dramatic? Knowing the effect you're going for will give you a starting place.

LOOK AT YOUR HOME'S FIXED ELEMENTS:

Roof color, brickwork, stonework, soffits, gutters, even fencing and landscaping – are these features warm or cool in tone?

EVALUATE THE NEIGHBORHOOD:

You don't want two blue houses side by side, but you might want a color that harmonizes with the blue house next door.

CONSIDER YOUR REGION:

Identify the colors that complement your surrounding landscape by noticing the local color trends.

DIG INTO ARCHITECTURAL HISTORY:

Certain styles are linked with specific colors. Finding out what colors go with your home's style can give you another place to start.

Get acquainted with 4 popular architectural styles

2

3

4

5



MODERN

Although there are many schools within modernism, this style is commonly associated with a mid-century aesthetic, featuring clean lines, oversized windows, and a boxy structure.



FARMHOUSE

This Midwestern classic can range greatly in style from simple structures to elaborate Victorian-esque ones to the modern minimalist homes we're seeing today.



TUDOR

Loosely based on early English building traditions, this style classically features exposed timbers interspersed with stucco and an asymmetrical facade.



COLONIAL (SHINGLE STYLE)

Rooted in the Northeast, this style of home is usually covered in cedar shingles and takes a pared-down approach to some of the features common to a Victorian.

OPPOSITE PAGE

E-Series casement windows with black and watercolor blue exteriors with specified equal light grilles in 1 ¹/₈" contemporary/square profile.



"Using these professional methods and insights can help to build a balanced and harmonious color palette?"

– Sue Wadden Sherwin-Williams Director of Color Marketing

GRILLES

Grilles are typically considered a more traditional feature, but there are also ways to create a contemporary look with them. When selecting grilles, you'll be deciding on pattern and application (how grilles are applied to your windows).



Intended to replicate the old-world charm of individual glass panes, this symmetrical pattern works perfectly on a traditional home like a Cape Cod or a colonial. This pattern complements the prairie architectural style, which is a school of American modernism think the designs of Frank Lloyd Wright.

DIAMOND

This ornate pattern appears most frequently in Tudor, Gothic, or other highly decorative architectural styles.

A pattern featuring grilles in the upper sash intended to replicate the look of a transom window.

TALL FRACTIONAL

A pattern featuring grilles in the upper sash intended to replicate the look of a doublehung window, popular in craftsman bungalow homes.

SPECIFIED EQUAL LIGHT

This semi-customizable pattern allows you to choose the number of lights wide and high, so you can create a look that suits a variety of home styles.

TALK LIKE A PRO: GRILLES VS. TRUE DIVIDED LIGHT

Grilles are decorative patterns applied to window glass in various ways (interior, exterior, in between). They're meant to imitate true divided light, which historically was a type of window where glass was divided into individual panes with muntins (or wood dividers). Today, you can have the look of true divided light, along with greater energy efficiency, as grilles are applied to dual-pane glass with a spacer in between to replicate that traditional style.

If you can dream it, chances are we can build it! Let your imagination run free.



GRILLE PATTERNS CHEAT SHEET

CONTEMPORARY TRADITIONAL No grilles for a clean look Colonial grilles in a and unobstructed views. six-over-six pattern. MODERN FARMHOUSE Specified equal light grilles Specified equal light grilles in a horizontal ladder pattern. in a two-over-two pattern.

TALK LIKE A PRO: GRILLE PATTERNS

To describe the grille pattern you want, specify the number of "lights" (individual panes) in each sash. For example, six-over-six is how the traditional grille pattern shown below left would be described and 1 wide by 4 high is how you would describe the specified equal light grille pattern shown in the modern example below right.



TRADITIONAL

36



MODERN

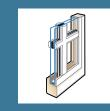


MIX-AND-MATCH GRILLES

Mixing and matching grille patterns throughout the house isn't uncommon or against the rules!

5 TYPES OF GRILLES

Grilles can be applied to window glass in various ways. Here's what you should know.



FULL DIVIDED LIGHT

Permanent grilles applied on the interior and exterior with a spacer bar in between the glass provides the most authentic look. An energy-bar upgrade is available for better thermal performance on A-Series windows.



SIMULATED DIVIDED LIGHT

Permanent exterior grilles and permanent (or removable) interior grilles provide a similarly authentic look to full divided light except there's no spacer bar in between the glass.



REMOVABLE INTERIOR GRILLES

Removable interior-only grilles add a subtle pattern, while also making windows simple to clean.



FINELIGHT[™] GRILLES-BETWEEN-THE-GLASS

Permanent grilles between the glass only are the best option if you want grilles but also want to be able to easily clean your windows.



5

FINELIGHT GRILLES-BETWEEN-THE-GLASS WITH EXTERIOR GRILLES

Permanent grilles on the exterior and in between the glass give a distinctive look to your home's exterior, while making cleaning easy inside.

DID YOU KNOW?:

- Interior wood grilles are available unfinished (so you can stain or paint them to match your chosen window color) or order them in stained pine, oak, or maple. They're also available in prefinished white.
- Exterior grilles and Finelight[™] grilles will match your window's color, and they're made of Fibrex[®] composite material, which means they can withstand weather and are easy to clean.

INTERIOR VIEW: E-Series casement window corner section with silver anodized interior painted finish and full divided light grilles with contemporary interior grille profile.



grille profile.



GREAT GRILLES

3 takes on tradition



1 Modified colonial grilles are applied just to the top sash of this window for a fresh take on a classic look.



2 A six-over-six grille pattern lends a classic look to these crankoperated casement windows.



3 On this modern farmhouse, grilles give the oversized picture windows and transoms above an air of tradition.



THIS PAGE, BOTTOM, LEFT TO RIGHT

200 Series tilt-wash double-hung window in white interior with specified equal light grilles, 100 Series casement window in dark bronze interior with colonial grilles, and 100 Series casement window in dark bronze interior with specified equal light grilles.

OPPOSITE PAGE

E-Series hinged, inswing patio door and casement windows.



HARDWARE

Like the knobs and pulls on your kitchen cabinets, window hardware is a small detail that can have a big design impact. We'll walk you through your hardware style and finish options, plus share some tips for matching hardware with window frame color.

3 tips for selecting hardware

2

3

HOW WILL WINDOW COVERINGS WORK?

You want to be able to lower your window treatments without hardware interfering. Folding hardware is a good solution here, especially with casement and awning windows.

WHAT OTHER HARDWARE FINISHES ARE ALREADY IN THE ROOM?

Do you want your hardware to match other hardware in the room, like your kitchen cabinet knobs and pulls? Or would you rather it blend in with the window?



WHAT FUNCTIONALITIES ARE NEEDED?

For example, A-Series double-hung windows come with tilting mechanisms built into the locking hardware. This makes for easy tilting and allows you to clean your windows from the inside, an especially nice feature on an upper level.

> OPPOSITE PAGE 100 Series casement window in black with full divided light grilles.



TRADITIONAL TO MODERN: HARDWARE STYLES AT A GLANCE

Find out which hardware styles go with which product lines, on Andersenwindows.com.



MODERN

CONTEMPORARY HARDWARE FEATURES: Sleek lines, right angles, minimal profile.

LOCK HANDLE (400 Series, shown in satin nickel)



Minimal profile

STANDARD LOCK (200 Series, shown in white)

OPTIONAL METAL SLIM LINE LOCK (100 Series, shown in oil rubbed bronze^{*})

> *Distressed bronze and oil rubbed bronze are "living" finishes that will change with time and use. Printing limitations prevent exact duplication of colors. See your Andersen dealer for actual finish samples.

ANDERSENWINDOWS.COM

HARDWARE & WINDOW COLOR

3 combos for every home



WHITE & SILVER

For a modern-classic look, white windows shine with satin nickel hardware.



2 wood & black

For a contemporary look, natural wood windows with black hardware looks sleek. 3 BLACK & BLACK For a modern look that puts the focus on the view, black on black is perfect.



OPPOSITE PAGE 100 Series casement windows in black with specified equal light grilles.







WINDOW SELECTION CHEAT SHEET: 4 WAYS TO CREATE A LOOK

MODERN

WINDOW TYPES: Picture, gliding, and casement

SHAPE & SIZE: Oversized rectangular windows

COLOR: Black or a color that blends in with the exterior

GRILLES: No grilles for a clean look or grilles in a ladder-like pattern

OTHER NOTES: Narrow window frames and drywall returns put the focus on the view in a modern home



FARMHOUSE

WINDOW TYPES: Single- and double-hung

SHAPE & SIZE: Windows that are taller than they are wide

COLOR: White and earth tones are classic

GRILLES: Colonial grilles in a two-over-two or four-over-four pattern

OTHER NOTES: Add a front door with sidelight on the farmhouse's quintessential front porch

TALK LIKE A PRO: TRANSITIONAL ARCHITECTURE

We've identified selections that match four popular architectural styles so you can see how all the details add up to create a distinct look. Remember, these are only pointers, not hard-and-fast rules. Just because you have a modern home doesn't mean you can't have grilles — there's a lot of room to get creative with windows.



TUDOR

WINDOW TYPES: Casement, transom, and bay

> SHAPE & SIZE: Tall, slender windows

COLOR: Dark brown and black pop against stucco

GRILLES: Colonial and diamond grille patterns

OTHER NOTES: Accentuate the Tudor's asymmetrical design by adding a bay window.

Today, it's not uncommon to see features from both traditional and modern architectural styles blended — hence the minimalist farmhouse. Transitional architecture gives you the freedom to take the best from the past and create something new that fulfills your vision and meets your needs.

48



COLONIAL (SHINGLE STYLE)

WINDOW TYPES: Double-hung and casement

SHAPE & SIZE: Windows that are twice as tall as they are wide

> COLOR: White, grays, and shades of brown

GRILLES: Colonial grilles in a six-over-six pattern

OTHER NOTES: Circle-, arch-, and half circle-shaped accent windows all complement colonial style

GLASS

WHAT ARE YOUR NEEDS FOR ENERGY EFFICIENCY? WE'LL WALK YOU THROUGH:

- Glass types
- What else can glass do?

E-Series picture windows with prefinished pine interiors.



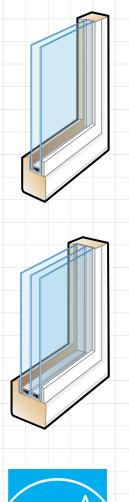
Litte

GLASS

GLASS TYPES

No matter the conditions in which you live, we have glass options that will optimize the performance of your windows based on climate, location, and other needs.

Dual-pane vs. triple-pane glass



ENERGY STAF

52

DUAL-PANE GLASS

Dual-pane means there are two panes of uninterrupted glass with an air space in between. Combining this with the right type of climate-specific glass option meets the energy efficiency needs of most people. But when there's a need to take performance to the next level, triple-pane windows are the answer.

TRIPLE-PANE GLASS

Triple-pane means there's an extra pane of glass and an extra air space, making this our most energy-efficient glass option. In fact, some A-Series triple-pane windows are recognized as ENERGY STAR most efficient and certified to meet the rigorous level of energy efficiency required by the Passive House Institute U.S. Find triple-pane glass in our A- and E-Series product lines.

ENERGY STAR®

When you see this logo next to one of our windows, it's an indication of energy efficiency. Energy-efficient windows help lower your heating and cooling costs. Meeting the strict performance requirements of ENERGY STAR certification requires using glass that will reduce the transfer of heat in your climate. Read more about climate-specific glass in the next section.

Climate-specific glass



ALL CLIMATES

Low-emissivity (Low-E) glass is the best option for most people because it reflects heat in the summer and helps keep heat inside in winter. It's available on all Andersen[®] products.

SmartSun[™] glass gives the benefits of Low-E, while also helping to reduce 95% of harmful UV rays to help protect your furnishings and decor. It's available on all Andersen[®] products.



SOUTHERN CLIMA

Sun alass offers outstandin thermal performance with subtle tint that blocks out even more heat from the su It's available on 100 Series 200 Series, 400 Series, A-Series and E-Series wind

TALK LIKE A PRO: GLASS 101

There are two things you want to ask about when discussing window glass:

- 1. What's it coated with? Low-E glass coatings are applied to our window glass to help with energy efficiency by blocking unwanted heat loss or unwanted heat gain – see "Climate-specific glass" above.
- 2. What's it filled with? The air space in our dual- and triple-pane windows is filled with an argon gas blend that's denser than air and helps improve insulation.



TES	NORTHERN CLIMATES
ng a	PassiveSun® glass allows the warmth from the sun to help
	heat your house. It's available
un.	on all Andersen products.
es,	HeatLock [®] technology is a
dows.	special coating that can help stop heat from escaping your home. It's available on most
	glass options.





WHAT ELSE CAN GLASS DO FOR MY HOME?

Is your street noisy? How close are your neighbors? Do you live in a coastal area? We have glass upgrades that can meet all these needs.



REDUCE NOISE

For a quieter home, consider windows with a STC (Sound Transmission Class) upgrade, triple-pane glass, or laminated glass.



INCREASE PRIVACY

Increase privacy with options like patterned glass, blinds-between-the-glass^{*} or art glass.^{**}



HURRICANE **PROTECTION**

Coastal homes can benefit from impact-resistant glass and structural upgrades that meet strict building codes in hurricane-prone areas.[†]

*Blinds-between-the-glass is available on select E-Series windows. **Art glass is available on A- and E-Series windows. †See your local code official for code requirements in your area. Coastal window options are available in 100 Series, 400 Series, A-Series, and E-Series.

FIND YOUR WINDOW SERIES

WHICH WINDOW SERIES IS RIGHT FOR YOU? WE'LL WALK YOU THROUGH:

- Finding your series
- Materials matter

A-Series double-hung, casement, picture, and transom windows with dark bronze exterior and colonial divided lights.



OO SERIES	200 SERIES	400 SERIES	A-SERIES	E-SERIES
\$\$	\$\$	\$\$\$	\$\$\$\$	\$\$\$\$
The Smart Alternative to Vinyl	Warmth of Wood at an Uncommon Value	Time Tested, Classic Wood Craftsmanship	Architectural Authenticity, Unparalleled Performance	Unlimited Possibilities to Create Your Original
Budget-friendly 00 Series windows re made of strong and virtually naintenance-free ibrex [®] composite material.	Streamlined 200 Series windows focus on the most popular styles and sizes.	Ever-popular 400 Series windows are the windows contractors trust the most. ¹	Best performing and most energy efficient, A-Series windows are carefully crafted for traditional style.	Customizable E-Series windows are available in unlimited colors and finishes, and dramatic shapes and sizes.
Fibrex [®] composite material inside and out.	Wood interior,	/vinyl exterior. ²	Wood interior/ composite exterior	Wood interior/ aluminum exterior
	w A-Seri	rith window opening contro es casement window in clea	Tack, 200 Series tilt-wash do I device, 400 Series casemar coat pine with modified c dow, and E-Series double-h	ent window in dark bronze, olonial grilles with 2 ¼" rail
	² Some produ	cts in this series have alternate cons	¹ 2022 Anders. truction methods and materials used	en brand survey of U.S. contractors ; see individual products for details

MATERIALS MATTER

All of our materials are chosen for their durability, but each possesses unique characteristics. Understanding the difference between materials will help you pick the right windows for your home.

WOOD

Forming the base of our clad windows, it adds beauty to interiors, provides great insulation, and is extremely durable. Wood fiber reclaimed from our manufacturing process is also a key ingredient in our patented Fibrex composite material.

FIBREX[®] COMPOSITE MATERIAL

Used to make our 100 Series windows inside and out, it's twice as strong as vinyl and made by fusing reclaimed wood fiber and thermoplastic polymer. This innovative material performs well in extreme temperatures and is virtually maintenance free. It's also used as a supporting material in various other product lines.

ALUMINUM

As the protective material (cladding) used on the exterior of E-Series windows, it resists the elements, is virtually maintenance free, and can be customized to various shapes through our extruding process.

FIBERGLASS

Together with Fibrex composite material, this glass-reinforced resin is used on the exterior of our A-Series windows because it's tough, weather resistant, and maintenance free. It's part of what makes A-Series windows so high performing and a great choice in areas with extreme weather like hurricanes.

VINYL

Used as a protective material (cladding) on 200 and 400 Series windows, this rigid material resists weather and reduces maintenance. Cladding wood in vinyl is a winning innovation that has made the 400 Series our best-selling product line.

GET STARTED

CHECKLIST FOR CREATING YOUR OWN UNIQUE LOOK

Use this checklist to help keep track of details as you work through your selections.

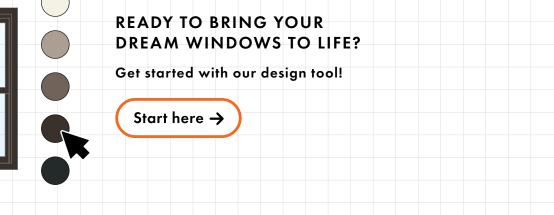
What type of windows do I want? Do I want different window types in different rooms?

> What style hardware will complement my windows and complete the look I'm going for?


What size windows go with my home's style? How would an interesting window shape play in a particular room? Would an unusual window placement improve form, function, or both?

Would a glass upgrade help improve my home?

What color window frames do I want? Interior? Exterior?



Do I want grilles? If so, what grille pattern? What type of grilles do I want (exterior, interior, in between the glass)?



WARREN BROTHERS

Proudly Supplied By

