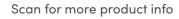


Dually modified™ Wood for Sustainable & Long Lasting Projects





The Kebony Deck Board





Profile	Product Number	Product Name	Actual Dimensions	Lengths (ft)
5	2637	5/4x6 Kebony Deck Board	% x 5½	10, 12, 14, 16
5	2638	5/4x6 Kebony Deck Board One-Sided Profile	% x 5½	14

Fastener Options



Fastenator™ Hidden Fasteners



Step-Clip® for Kebony



Pro Plug® System for Kebony



Face Fastened




Docks and Boardwalks

Scan for more product info



Profile	Product Number	Product Name	Actual Dimensions	Lengths (ft)
	2522	2x6 Square S4S E2E	1½ x 5½	10, 12, 14, 16





Kebony Character Cladding

Scan for more product info



Profile	Product Number	Product Name	Actual Dimensions	Lengths
	2216	1x6 Character 90 Degree Shiplap	21 x 148mm	3.2m, 3.5m, 3.8m, 4.1m, 5.0m, 5.3m

Slats

Profile	Product Number	Product Name	Actual Dimensions	Lengths (ft)
	2480	2x3 Clear Beam S4S E4E	1½ x 2½5	10, 12, 14, 16



Click-in Cladding™ System

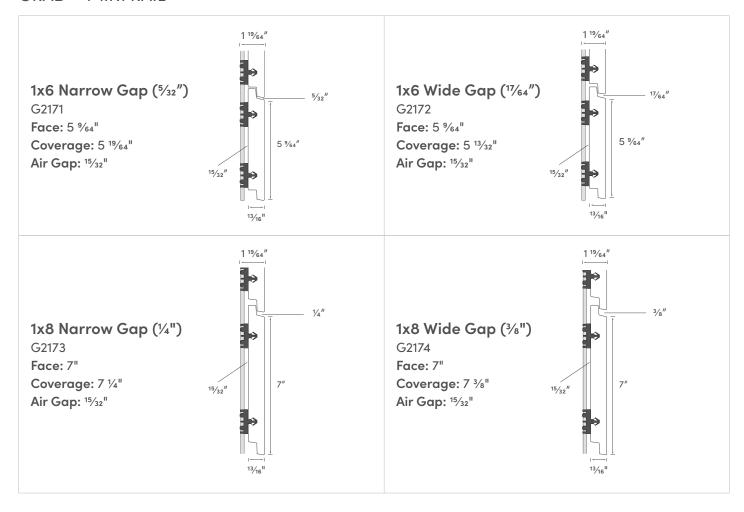
Scan for more product info



KEBONY CLADDING BOARD

Profile	Product Number	Product Name	Actual Dimensions	Lengths (ft)
	2682	1x6 Clear Cladding Board	¹³ / ₁₆ x 5 ¹¹ / ₁₆	10, 12, 14, 16
	2683	1x8 Clear Cladding Board	¹³ / ₁₆ X 7 ³¹ / ₆₄	10, 12, 14, 16

GRAD™ MINI RAIL





Mill Run Rough Sawn

Scan for more product info



Used for milling custom profiles, site furnishings, or millwork applications.

Profile	Product Number	Product Name	Actual Dimensions	Lengths (ft)
	2535	1x4 Rough Sawn	1 x 4	*Up to 16
	1935	1x6 Rough Sawn	1 x 6	*Up to 16
	1931	1x8 Rough Sawn	1 x 8	*Up to 16
	2423	2x4 Rough Sawn	2 x 4	*Up to 16
	2489	2x6 Rough Sawn	2 x 6	*Up to 16
	2537	2x8 Rough Sawn	2 x 8	*Up to 16

*Lengths vary based on availability

Some dimensions are special order. Rough sawn products are not considered a finished product and will have variations in grade, exact dimensions, and surface roughness across the board. Milling, sanding or planing is highly recommended.



Trim and Mouldings

Profile	Product Number	Product Name	Actual Dimensions	Lengths (ft)
	K2558	1x4 Clear S4S E2E	7/8 x 35/8	*Up to 16
	K2226	1x6 Clear S4S E2E	% x 55⁄8	*Up to 16
	K2900	1x8 Clear S4S E2E	% x 75⁄8	*Up to 16
	K2746	2x4 Clear S4S E2E	1½ x 3½	*Up to 16
	K2522	2x6 Clear S4S E2E	1½ x 5½	*Up to 16
	K2747	2x8 Clear S4S E2E	1½ x 7½	*Up to 16

^{*}Lengths vary based on availability

Performance

Appearance

All Kebony woods have a deep brown color that will turn to a silver-gray patina over time. The speed of this graying process depends on the intensity of exposure to environmental elements like the sun and rain combined with the type of application.






Durability, Hardness & Maximum Movement

Wood species	Durability 1=best EN 350	Hardness Janka (lbf)	Swelling Dry to wet in tangential direction (%)
lpe	1	3510	6
Kebony Clear RAP	1	1618	4
Teak	1	1070	3 - 4
Thermo Ash	1 - 2	900	5
Kebony Character	1 - 2*	630	6
Thermo Pine	2	600	4
Western Red Cedar	2 - 3	350	5

^{*}Heartwood





www.kebony.us

For more projects visit www.kebony.com/projects

833.795.8660

info@kebony.us





Proudly Distributed by



Specification Support by



Materials That Inspire

888-826-5528 hardwoods-inc.com | www.hardwoods.online



Where Inspiration and Design Meet Supply

866-599-1433 designonesource.com