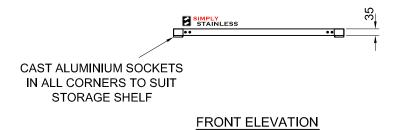
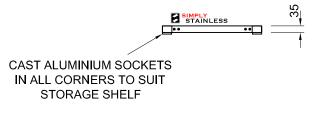


PLAN





SIDE ELEVATION

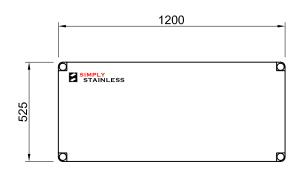
25 - SS SHELF - 0900



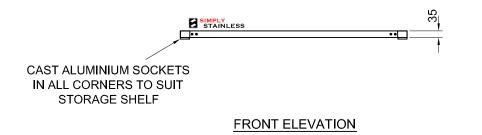
+

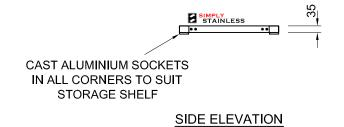
CONSTRUCTION NOTES:

- CORNER BRACKET MADE FROM CAST ALUMINIUM.
 SHELF MADE FROM 1.2mm STAINLESS STEEL 2B FINISH.



PLAN










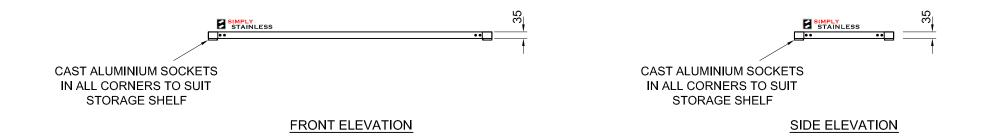
+

CONSTRUCTION NOTES:

- CORNER BRACKET MADE FROM CAST ALUMINIUM.
 SHELF MADE FROM 1.2mm STAINLESS STEEL 2B FINISH.



<u>PLAN</u>





+

CONSTRUCTION NOTES:

- CORNER BRACKET MADE FROM CAST ALUMINIUM.
 SHELF MADE FROM 1.2mm STAINLESS STEEL 2B FINISH.