

Technical Data Sheet

CH.HCP.I.GDT.7

Horizontal Pass Through Hot Cupboard

Heated



= Culinaire Heated

Through

= 7 Modules

CH.HCP.I.GDT.L

CA.WS.7

5.1kW

= Island

= Hot Cupboard - Pass

= Double Shelf Gantry -

Top Tier Heated

Product Code:

- CH HPC
- L

GDT

7

Optional Extras: Left Hand Controls

- Add .L to code (If Required, must be nominated at time of order)

Work Shelf

- Factory Fitted (If Required, must be nominated at time of order)

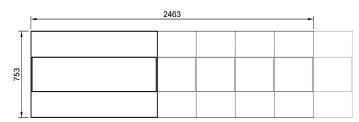
Technical Data:

Dimensions: W x D x H: Total Connected Load: **Electrical Connection:** Phase 1 Connection: Phase 2 Connection: Phase 3 Connection:

Product Information:

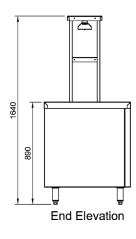
Island with 2 Tier Gantry & Heat Lamps

- Unit comes complete with CH.HCP.U hot cupboard plus island bench top and 2 tier overhead heated gantry fully fitted and wired. Gantry is welded to bench top
- Adjustable digital temperature controller allows food to be held between +65°C to +90°C (food must be heated above 65°C before being placed in the hot cupboard)
- Hot cupboard features a fan forced heating system which offers energy efficiency, faster heat up times and even heat distribution
- Double skinned air insulated on all sides to minimise heat to external panels
- Supplied with 1 chrome plated steel wire shelf per door
- Top mounted easy glide doors to both sides that do not sit in a bottom track, eliminates dirt trap
- Gantry constructed from 304 grade stainless steel with a No.4 finish
- 2 tier overhead gantry comes in either single heated (GDB heat lamps to bottom . level or GDT - heat lamps to top level) or double heated (GDD - heat lamps to top and bottom levels)
- Overhead Quartz IR heat lamps provide heat and illumination to the product below
- Individual On/Off switches to operate bain marie and overhead gantry heat lamps
- Overhead heat lamps are fully adjustable via a solid-state voltage controller for accurate temperature selection
- Stainless steel work shelf fitted to fold down brackets can be added as an optional extra at the time of ordering. This item is factory fitted at the time of manufacture



Plan View

320 2463 x 753 x 1640 4 415V 3Ø + N + E 350 740 890 150

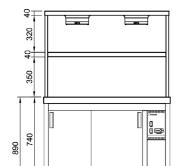




Due to continuous product research and development, the information contained herein is subject to change without notice

Manufactured By:

Tom Stoddart Pty Ltd. ABN 16 009690251 39 Forest Way, Karawatha 4117 Queensland Australia Tel: +61 7 3440 7600 Fax: +61 7 33441000 Web site: www.stoddart.com.au



Front Elevation