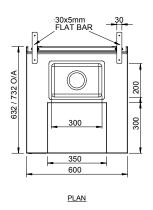


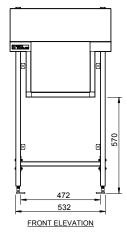
## **Product Information:**

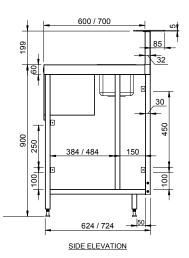
- Single blender station with set down
- 1.2mm thick 304 stainless steel top
- Drop-in fabricated stainless steel hand basin
- 30mm square stainless steel tube frame with adjustable
- stainless lug feet
  6mm stainless steel flat bar servery supports, welded to frame with 2 fixing holes
- Supplied flat packed ready for assembly



## **General Drawing:**







## **Specifications:**

SBM.BL.060	າດ

SBM.BL.0600 6

600mm x 700mm x 900mm

600mm x 600mm x 900mm



Due to continuous product research and development, the information contained herein is subject to change without notice. Revision: A - 12/03/2021

www.stoddart.com.au www.stoddart.co.nz