





ESSENCE OF EVOLUTION COMBIOVENS

Specifications

Model	MTE7XWLT
W x D x H (mm)	907 x 811 x
Weight	105kg
Capacity	7 X 1/1GN
Power	12.6 kW 415V 3Ø + N (3 x 18A)
Waste Connection	32mm
Cold Water Connection	3/4 BSP

1/1GN kW + N + E 18A) ۱m **BSP** 300-350 kna Min 10°C Max 35°C

′ x 811 x 850 ikq

Water Quality Requirements

Hardness	
TDS	
CI Chloride	

60-100ppm <100ma/L <32mg/L

Legend

- A Electrical connection
- В Steam generation water inlet (3/4" BSP)
- Wash system water inlet (3/4" BSP) C
- D Drain connection
- Ε Humidity vent
- F Detergent line inlet

Due to continuous product research and development, the information contained herein is subject to change without notice.

Revision: 03 - 11/06/2021 - A www.stoddart.com.au www.stoddart.co.nz

MTE7XWLT

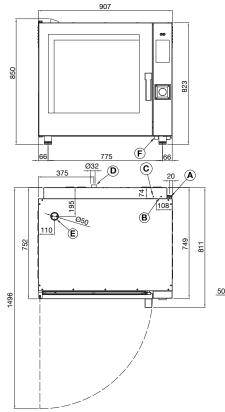
Dynamic Electric Combi Oven - Left Hand Hinge Door 7 x 1/1GN - 7 Tray

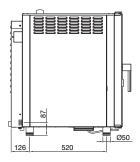
Product Information:

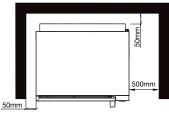
- Highly efficient instant steam injection oven •
- Crosswise (left to right tray configuration) for shorter depth
- Controlled humidity in the cooking chamber •
- Large 7" innovative touch screen interface, with Wi-Fi as standard •
- One Touch function for easy, icon controlled cooking
- Over 120 pre-set cooking programs, 1,000+ additional programs 9 phase • memory available
- Automatic, adaptive cooking, rack control, sous vide and smoking programs •
- Easy Service function and Recipe Tuner as standard •
- Dual tray slides (1/1GN or 600x400mm) with 74mm clearance for increased • airflow
- 3-speed inverter controlled fan for increased precision, control and reliability
 - LED lighting for superior cavity illumination
- USB connection and core probe

•

- Oven cleaning system with liquid, via integrated dispenser •
- Wi-Fi enabled for live service monitoring and assistance through live Giorik/ • Stoddart Cloud
- 24-month warranty (Terms and conditions apply)







*Clearance requirements *Drain line must be vented

Heat Source: 500mm clearance from an external heat source is required in order to protect the oven control components and allow access to the service panel. For clearances under 500mm, it is mandatory for Stoddart heat shields to be fitted while still maintaining a minimum clearance of 300mm to provide access to the service compartment. Failure to adhere to minimum clearances may void the oven warranty or add service costs due to lack of access.

Non-Heat Source: Generally 300mm clearance is required from the control panel side to allow access to the service panel. Any distance under 300mm, may add service costs due to lack of access.



