URINALS

Wall Hung Urinal Trough

Model: SPPL.UR.W.xxxx.yy

SPPL = Stoddart Plumbing Product

UR = Urinal
W = Wall Hung
xxxx = Nominated Length
yy = T = top entry water supply
= R = rear entry water supply
= L = left end waste

= R = right end waste

eg.: for specification and ordering quote

Code: SPPL.UR.W.2400.TL

*L & U shaped configurations available.



Specifications:

Construction: Fully welded 1.2mm thick 304 stainless steel

construction, no.4 satin finish. Integrated

mounting brackets.

Water Connection: Top entries in ø25 and ø38 dia. Rear entry in

25mm pressure pipe. Custom inlet positions available. Designed for WELS approved flush

devices.

Waste Connection: 50mm threaded outlet Positioned 100mm

from side wall.

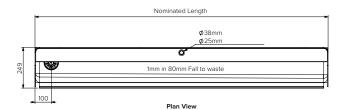
Unit Fixing: Unit is designed to be positioned so as the

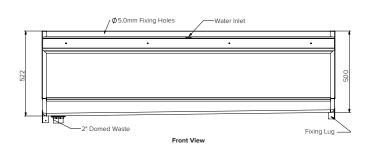
front lip of the urinal is approximately 600mm from the finished floor level. Supplied with stainless steel mounting bracket at base for screw fixing to the wall. Unit should also be screwed to the wall through the top fixing

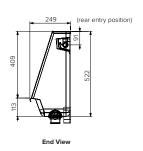
edge.

Features and Benefits:

- · Cost effective solution for site sheds and demountable buildings
- 50mm domed threaded waste can be ordered left or right
- 25mm internal radius corners
- Custom lengths available







Sold Separately

Flushing Device Options:

















Due to continuous product research and development, the information contained herein is subject to change without notice.

Revision: A - 14/05/2021