## **BASINS**

# Semi Recessed Vanity Basin

## Model: SPPL.WB.SR2.SRV

SPPL = Stoddart Plumbing Product

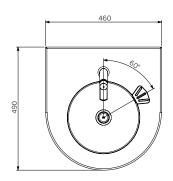
WB = Wash Basin
SR2 = Secure Round
SRV = Semi Recessed Vanity
eg.: for specification and ordering quote

Code: SPPL.WB.SR2.SRV

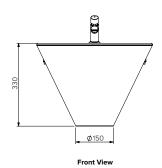
#### Features and Benefits:

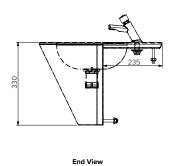
- Economical design makes this the affordable solution for schools, institutions and public amenities
- Semi recessed design allows for vanity basin to be mounted at heights to suit the application
- No sharp edges to ensure safety in use and cleaning
- All optional tapware are WELS and Watermark approved
- Tapware NOT included





Plan View





### Specifications:

Unit Fixing:

Construction: Fully welded seamless 2mm thick, 304 grade

stainless steel construction, no.4 satin finish, with cover under to fully shroud pipe work.

The unit is supplied with fixing plate, fixing rod

Water Connection: 15mm (1/2" BSP), where tapware supplied

Waste Connection: 40mm PVC waste supplied (Trap by others)

and nuts for easy, secure mounting.

Model No.	L x D x H (mm)
SPPL.WB.SR2.SRV	460 x 490 x 330

#### Sold Separately

Tapware Options:











CMPL.0985

CMPL.0624

CMPL.0981





Due to continuous product research and development, the information contained herein is subject to change without notice.

Revision: A - 11/06/2021

www.stoddart.com.au www.stoddart.co.nz



