COMMERCIAL SINKS

Conical Flushing Rim Sink - Drop In

Model: SPPL.FR.C.xx

SPPL = Stoddart Plumbing Product

FR = Flushing Rim Sink

C = Conical xx = DI = Drop in = WI = Weld in

eg.: for specification and ordering quote

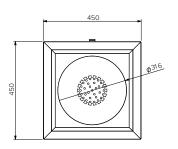
Code: SPPL.FR.C.DI

Features and Benefits:

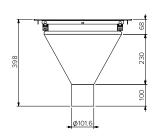
- Ideal for use in hospitals, nursing homes, childcare centres, universities, laboratories and sick bays
- The effective flushing ring design flushes the full height of the cone
- Unit can be flushed by most WC flushing devices
- Standard material is 304 grade as item is flushed regularly. 316 grade variation is also available
- Minimum internal diameter is 316mm
- Drop in Flushing Rim Sinks can be installed into stone or laminated bench tops
- Stoddart also have models that are integral with stainless benches and cabinets

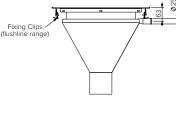


SPPL.FR.C.DI



Plan View





Front View End View

Specifications:

Construction: 1.2mm, 304 grade stainless steel construction

no.4 satin finish

Water Connection: MI thread, 3/4 BSP

Waste Connection: 100mm outlet

Unit Fixing: For drop into bench type, cut hole 28mm

smaller than overall size

Model No.	L x D x H (mm)
SPPL.FR.C.xx	450 x 450 x 398

Sold Separately

Flushing Device Options:







FD.CI.IW.MDF

FD.CI.IW.PRF

FD.CI.IW.PRF.CB







Due to continuous product research and development, the information contained herein is subject to change without notice.

Revision: A - 23/07/2021

