BASINS

Vanity Bench with Mounted Taps

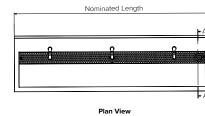
Model: SPPL.WB.xxx.yyyy

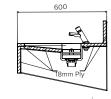
- SPPL = Stoddart Plumbing Product
- WB = Wash Basin
- xxx = VTH = Hob Mounted Taps
 - = VTS = Splashback Mounted Taps
- yyyy = Nominated Length

eg.: for specification and ordering quote Code: SPPL.WB.VTH.2090

Features and Benefits:

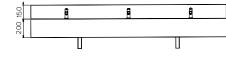
- Ideal for use in hotels and clubs
- Superior durability in high use areas
- Supplied with integral splashback
- Hob mounted or splashback mounted tap options available
- Easy mount bracket system for quick installation
- All optional tapware are WELS and Watermark approved





End View Section A-A





Front View

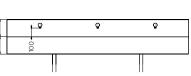
Nominated Length

575

yaste

End View Section C-C

SPPL.WB.VTH



Front View

Plan View

SPPL.WB.VTS

Specifications:

Construction:	Fully welded seamless 1.2mm thick, 304 grade stainless steel construction, no.4 satin finish
Water Connection:	By plumber
Waste Connection:	40mm PVC waste, supplied
Unit Fixing:	The unit is supplied with wall mounting brackets with 10mm fixing hole Recommended fixing height from top of unit to finished floor level is 800 - 830mm



Tapware Options:

CMPL0985 CMPL0966 CMPL0964 CMPL09624

С

C

CMPL.0984 CMPL.0985



CMPL.1006 CMPL.0967





CMPL.0980



Due to continuous product research and development, the information contained herein is subject to change without notice. Revision: A - 11/01/2022

www.stoddart.com.au www.stoddart.co.nz