DRINKING FOUNTAINS

Metro - Freestanding

Model: SPPL.DF.Mx.FS.yy

SPPL = Stoddart Plumbing Product

DF = Drinking Fountain

Mx = MS = Metro Single

= MD = Metro Dual

FS = Freestanding

yy = DB = Dog bowl (hinged, includes tap for filling)

= BF = Bottle filler

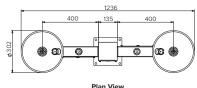
eg.: for specification and ordering quote

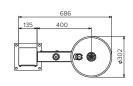
Code: SPPL.DF.MD.FS.SP



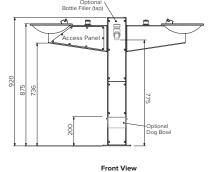
Features and Benefits:

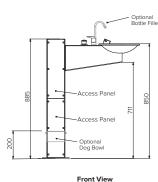
- · Ideal for parks and outdoor areas
- Easy-Push buttons & valves supply a regulated flow of fresh clean drinking water while reducing water waste
- Large rounded collection bowl prevents excess water on the ground
- Optional dog bowl and filling tap can be added to the post
- Robust & vandal resistant for outdoor use with plumbing connections access via secure access panels
- Corrosion resistant to provide years of trouble free service in marine environments
- All optional tapware are WELS and Watermark approved











Specifications:

Construction: 316 grade stainless steel construction, no.4

satin finish. Unit is pre-plumbed with button

and bubbler.

Water Connection: Single 15mm (1/2" BSP)
Waste Connection: 40mm waste connection

Unit Fixing: The unit is welded to a 6mm thick stainless

steel floor mounting plate with 13mm fixing holes. Drink fountain access plates are fitted to bowl arm and post with 6mm fixings.

Model No.	L x D x H (mm)
SPPL.DF.MD.FS.SP	1236 x 302 x 920
SPPL.DF.MS.FS.SP	686 x 302 x 885



Due to continuous product research and development, the information contained herein is subject to change without notice.

Revision: A - 10/05/2024

www.stoddart.com.au www.stoddart.co.nz

Optional Extras:

Tapware Options:













