BASINS

Hand Wash Basin

Model: SPPL.WB.H1.xxx.vv

= Stoddart Plumbing Product SPPL

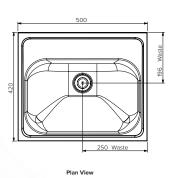
WB = Wash Basin Н1 = Hand Wash Basin = 300mm Splashback XXX = TH = Optional Tap hole yy eg.: for specification and ordering quote

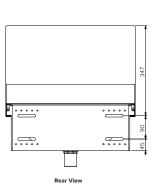
Code: SPPL.WB.H1.300

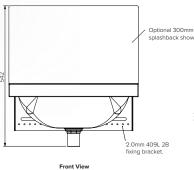
Features and Benefits:

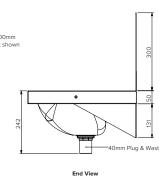
- Large recessed inner bowl provides extra capacity and minimises splashing
- Sturdy stainless steel construction for life-long service in public amenities and schools
- Easy mount single piece stainless steel bracket has multiple fixing holes for quick installation by plumber
- 11 litre capacity
- Optional tapware can be ordered with unit
- All optional tapware are WELS and Watermark approved
- Approved design for use in government schools
- Nominate tap hole size and configuration at time of order











Specifications:

Construction: 304 grade deep drawn stainless steel basin Waste Connection: 40mm PVC waste supplied (Trap by others) Unit Fixing: Unit is supplied with 2mm stainless steel wall

mounting bracket with 10mm fixing holes

Model No.	L x D x H (mm)
SPPL.WB.H1.xxx.yy	500 x 420 x 542

Sold Separately

Tapware Options:

















CMPL.0985

CMPL.0965

CMPL.0964

CMPL.0624

CMPL.0981

CMPL.1006





Due to continuous product research and development, the information contained herein is subject to change without notice.

Revision: B - 10/05/2024

