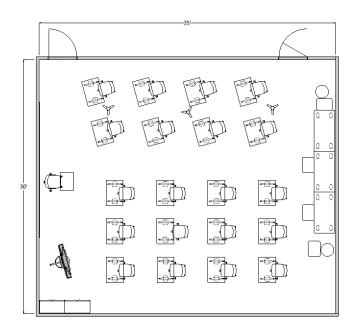
$All steel ^{^{\circ}}$



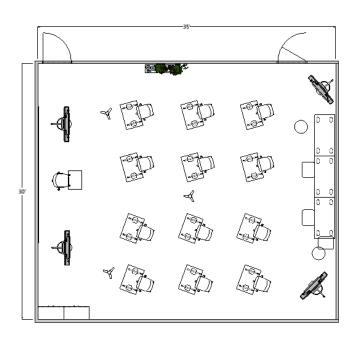
EDU-101

Classroom Footprint	35' x 30'		
Layout A	Lecture Learning		
Product Line	Aware Essentials Further	Inspire Lyric Park	Recharge Structure



DISCLAIMER:

$All steel ^{^{\circ}}$



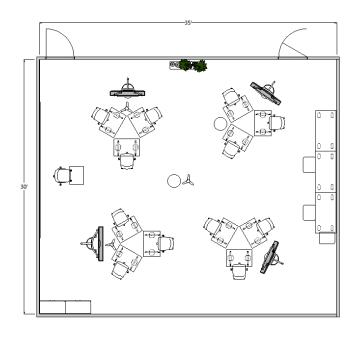
EDU-101

Classroom Footprint	35' x 30'		
Layout B	HyFlex Learning		
Product Line	Aware Essentials Further	Inspire Lyric Park	Recharge Structure



DISCLAIMER:

$All steel ^{^{\circ}}$



EDU-101

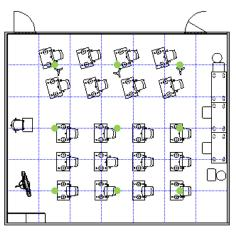
Classroom Footprint	35' x 30'		
Layout C	HyFlex Group Learning		
Product Line	Aware Essentials Further	Inspire Lyric Park	Recharge Structure



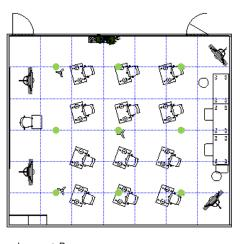
DISCLAIMER:

EDU-101

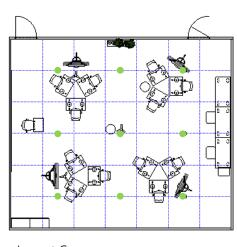
Flexible Power Grid







Layout B



Layout C

Floor Core Location