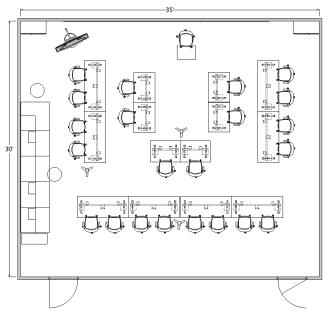
$All steel ^{^{\circ}}$



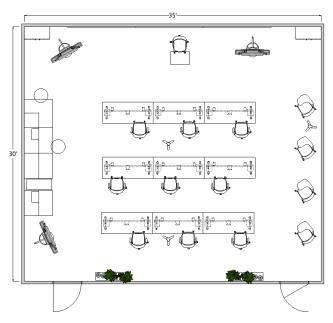
EDU-102

Classroom Footprint	35' x 30'	
Layout A	Lecture Learning	
Product Line	Aware Essentials Further	Inspire Park Rise



DISCLAIMER:

$All steel ^{^{\circ}}$



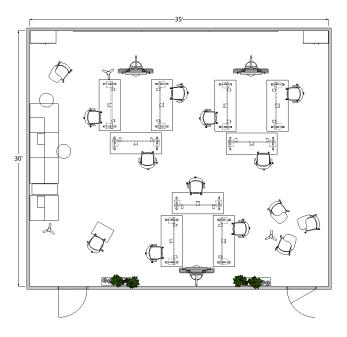
EDU-102

Classroom Footprint	35' x 30'	
Layout B	HyFlex Learning	
Product Line	Aware Essentials Further	Inspire Park Rise



DISCLAIMER:

$All steel ^{^{\circ}}$



EDU-102

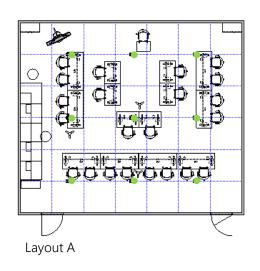
Classroom Footprint	35' x 30'	
Layout C	HyFlex Group Learning	
Product Line	Aware Essentials Further	Inspire Park Rise

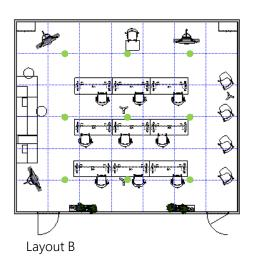


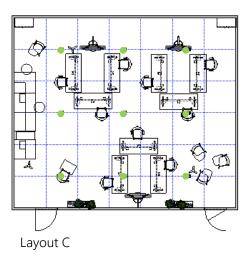
DISCLAIMER:

EDU-102

Flexible Power Grid







Floor Core Location