# Allsteel®



## Evo™

#### Task Chair & Task Stool

Evo is Allsteel's most adaptable and comprehensive family of seating that includes task chairs and stools, conference chairs, and side chairs—providing comfort and support that meets the demands of modern work environments.

#### Features

Mesh and knit back options Painted metal base & arm options Weight-activated control Accommodates users up to 350 lbs Carbon Neutral models available


### Evo Task Chair & Task Stool Statement of Line



#### Task Chair

Overall	38½"-43½"H x 26"W x 26"D
Seat	16¼"-21¼"H x 20"W x 15½"-18¼"D
Back	24"H x 16½"W
Adjustable Arms	65%"-11"H x 121⁄2"-21"W (3" depth range)
Fixed Arms	85/8"H x 20"W x 91/2"D

#### Task and Side Mesh Back Colors






Navy

Conference chair features an upholstered back

Mist

#### **Technical Knit Colors**





Clay



Lustre

Blue Ocean

#### Aluminum Base and Fixed Arm Finishes






Personalization opportunities are endless with Evo's vast seating upholstery assortment and 40 Aluminum base paint options.

Scan to explore the Evo product configurator. allsteeloffice.com/configurator

Evo Aluminum base offers 40 paint options. View the full assortment on allsteeloffice.com.

#### Poly Base and Frame Finishes



#### Accent Stitch Colors



Accent stitching is available on task models seat. Coordinating stitch also available.

Allsteel

Allsteel LLC 345 N Morgan Chicago, IL 60607 allsteeloffice.com

©2025 Allsteel LLC Allsteel is a registered trademark and Evo is a trademark. Form #A8540 (03/25)

Although the colors reproduced on this card were matched with care, they may vary from the actual finish. When color is critical, please obtain a physical sample.

Task Stool
Overall
Seat
Back
Adjustable Arms
Fixed Arms
Footring

46"-56"H x 26"W x 26"D 23¾"-335/8"H x 20"W x 151/2"-181/4"D 24"H x 16½"W 6%"-11"H x 121/2"-21"W (3" depth range) 85/8"H x 20"W x 91/2"D Standard finish in Black or Silver