
FLAGSHIP®



FLAGSHIP®

Pedestals in more than 40 styles. Lateral files in 15 sizes. These are just some of the reasons why Flagship is one of HON's top metal storage collections, and why HON is America's filing and storage leader. Today's offices run on information, and Flagship helps them sort, store and share every bit of it — plus all of the personal items and daily supplies employees depend on. It's the best-built storage available from any manufacturer at any price.







FEATURES

- Rugged, high-quality construction makes HON America's leader in filing and storage.
- ColorCorrect® lets you match your Flagship storage to many office furniture manufacturers.
- · Add seat cushions to mobile pedestals for shortterm, stow-away guest seating.
- Modular Storage with bins for easy access and customization.
- Lateral files with storage cabinets not only corral all your info, they double as collaborative hubs.
- Squeeze more storage capacity into a smaller workstation footprint by using pedestals as worksurface supports.
- Archival filing doesn't have to be stuffy. Outfit any open space with a wall full of storage, available at a moment's notice.

FLAGSHIP® ORDERING INFORMATION

FLAGSHIP* PRODUCTS PAINTS CODES Р1 ♦ Brownstone P7D ♦ Charcoal S Designer White PJW ♦ Fossil **P28** ♦ Greige **T5** ♦ Light Gray Q **♦** Loft **LOFT** ♦ Muslin **T3** ♠ PuttyL ♦ Shadow • SHDW ♠ Titanium P8T ♦ Champagne Metallic **T4** Platinum Metallic T1

| LATERAL FILES |
|-----------------------------------|
| L1 LAMINATES CODES |
| Bourbon Cherry H |
| ♦ Cognac COGN |
| Florence Walnut LFW1 |
| ♦ Harvest C |
| Kingswood Walnut LKI1 |
| Mahogany N |
| Mocha MOCH |
| Natural Maple D |
| ♦ Pinnacle PINC ♦ Shaker Cherry F |
| Solid |
| Charcoal |
| Designer White LDW1 |
| Loft LOFT |
| Patterned |
| ♦ Sheer Mesh* A5 |
| Silver Mesh* B9 |
| ♦ Steel Mesh* A9 |
| ♦ Canyon Zephyr K9 |
| Obesert Zephyr K8 |
| Shadow Zephyr K1 |
| ♦ Gray* G2 |
| ♦ White* G1 |
| L2 LAMINATES CODES |
| Woodgrain |
| LLA1 |
| Natural ReconLNR1 |
| Phantom Ecru LPE1 |
| Portico Teak LPT1 |
| Skyline Walnut LSW1 |

OPTIONAL LAMINATE TOPS FOR

PULL OPTIONS FOR CONTAIN® AND FLAGSHIP® STORAGE

| Suffix "A" | Suffix "N" | Suffix "R" | | |
|--------------|--------------------|-------------|--|--|
| | | | | |
| | | | | |
| Satin Chrome | Full Face Integral | Full Radius | | |
| Arch Pull | Drawer Pull | Drawer Pull | | |

NOTES: Arch pulls available in Satin Chrome only.

* Laminate colors will have the following pre-set edgeband colors:

Laminate Edge Sheer Mesh Muslin Silver Mesh Loft Steel Mesh Charcoal Charcoal Gray White Charcoal

Edgeband matches top except as noted.

For Champagne Metallic Paint, Muslin is the suggested edgeband color. When Champagne Metallic Paint is selected, pulls are standard in Muslin.

 $\blacklozenge \diamondsuit \diamondsuit$ For lead time information see page 19.





FLAGSHIP®





| DESCRIPTION | MODEL | SHIP WEIGHT | CUBE | LIST PRI | CE BY PAIN P2 | T GRADE P3 |
|---|---|-----------------|-------------------|-------------------------|-------------------------|-------------------------|
| Hanging Pedestals — Box/File 15"W x 167%"D x 19½"H 15"W x 22¾"D x 19½"H | H14917(?) H14923(?) | 41 48 | 4.4 6.0 | \$530 \$564 | \$558 \$592 | \$586 \$620 |
| Standard Height Mobile Pedestals — Box/Box/Fil 15"W x 167%"D x 28"H 15"W x 227%"D x 28"H 15"W x 28 ³ /s"D x 28"H | e H18717(?) H18723(?) H18730(?) | 76 88 102 | 5.9 8.0 9.8 | \$679 \$730 \$784 | \$707 \$758 \$812 | \$735 \$786 \$840 |
| Standard Height Mobile Pedestals — File/File 15"W x 167%"D x 28"H 15"W x 227%"D x 28"H 15"W x 287%"D x 28"H | H18817(?) H18823(?) H18830(?) | 72 85 98 | 5.9 8.0 9.8 | \$673 \$723 \$777 | \$701 \$751 \$805 | \$729 \$779 \$833 |
| Standard Height Freestanding Support Pedestals 15"W \times 16 $\%$ "D \times 28"H 15"W \times 22 $\%$ "D \times 28"H 15"W \times 28 $\%$ "D \times 28"H | — Box/Box/File H19717(?) H19723(?) H19730(?) | 59 73 87 | 5.9 8.0 9.8 | \$668 \$719 \$773 | \$696 \$747 \$801 | \$724 \$775 \$829 |
| Standard Height Freestanding Support Pedestals 15"W \times 16 $\%$ "D \times 28"H 15"W \times 22 $\%$ "D \times 28"H 15"W \times 28 $\%$ "D \times 28"H | — File/File H19817(?) H19823(?) H19830(?) | 55 70 83 | 5.9 8.0 9.8 | \$661 \$712 \$765 | \$689 \$740 \$793 | \$717 \$768 \$821 |

NOTES:

- 28"H fits under all HON worksurfaces and desk shells.
- $22^{7}/8$ "D and $28^{7}/8$ "D pedestals accommodate legal files side to side.
- · Pencil tray standard in top box drawer.
- One box divider standard in each box drawer.
- · One crossrail standard in each file drawer.
- · Steel ball-bearing suspension on file and box drawers.
- · Full extension on all drawers.
- File drawers have high sides for filing front-to-back.
- See pages 679-680 for accessories and pedestal utilization information.
- Equipped with HON "One Key" interchangeable core removable locks.
- · Hanging units are mounted using keyhole slots in top of pedestals; all hardware provided.
- · Arch pull available in Satin Chrome only.
- Available in Arch (A), Full Face Integral (N) and Full Radius (R) Drawer Pulls. See page 612 for pull options.
- Choose from any of three pull options with no upcharge.
- · Counterweight standard in mobile pedestals.
- Omit lock-option available. See page 853 for ordering instructions.
- See Brigade® pedestals on page 615 for additional pedestal options. See pages 679-680 for Pedestal Accessories.

Preestanding support pedestals that are not positioned and attached under a worksurface require a counterweight kit found on page 679.

HOW TO SPECIFY

Select **Model Number** A Satin Chrome Arch N Full Face Integral R Full Radius

Select **Lock Option**

L Lock (no upcharge) X Omit Lock (deduct \$20)

| ч | |
|---|--|

Select **Paint Color**

See page 651







| H15923N |
|---------|

| | | SHIP | | LIST PRIC | TGRADE | |
|-----------------------------|-----------|--------|------|-----------|--------|-------|
| DESCRIPTION | MODEL | WEIGHT | CUBE | P1 | P2 | Р3 |
| Mobile Pedestals — Box/File | | | | | | |
| 15"W x 221%"D x 22"H | H15923(?) | 92 | 6.0 | \$569 | \$597 | \$625 |

SIN 33721

NOTES:

- Pencil tray standard in top box drawer.
- · One box divider standard in each box drawer.
- One crossrail standard in each file drawer.
- File drawers have high sides for filing front-to-back.
- $\bullet\,$ Steel ball-bearing suspension on file drawer, and box drawer.
- See pages 679-680 for accessories and pedestal utilization information.
- · Arch pull available in Satin Chrome only.
- Choose from any of three pull options with no upcharge.
- Available in Arch (A), Full Face Integral (N) and Full Radius (R) Drawer Pulls. See page 651 for pull options.
- Equipped with HON "One Key" interchangeable core removable locks.
- · Counterweight standard.
- Omit lock-option available. See page 853 for ordering instructions.

HOW TO SPECIFY

Select **Model Number**

A Satin Chrome Arch N Full Face Integral

R Full Radius



Select **Lock Option**

L Lock (no upcharge) X Omit Lock (deduct \$20)

| Selec | t |
|-------|------|
| Paint | Colo |

See page 651

| | DESCRIPTION | MODEL | SHIP WEIGHT | CUBE | FA | BRIC PR | ICE C | ODES |
|-------------|---|------------|-------------|------|----------------------------|---|-------------------------------|---|
| OPEN MARKET | Pedestal Seat 15"W x 22½"D x 2"H NOTES: For seating fabrics, see pages 22-24. | HPSEAT24ND | 10 🔇 | 1.2 | 1 2 3 4 5 6 | \$194 \$218 \$242 \$266 \$297 \$328 \$359 | 8 9 10 11 12 L | \$390 \$421 \$452 \$483 \$514 |

NOTES:

• See Brigade® pedestals on page 615 for additional pedestal options. See pages 679-680 for Pedestal Accessories.

HOW TO SPECIFY

Select **Model Number** Select **Fabric**

See pages 22-24 for seating fabric options

FLAGSHIP®18" Deep Lateral Files with Drawers



| | DESCRIPTION | MODEL | SHIP WEIGHT | CUBE | LIST PRI | CE BY PAIN P2 | T GRADE P3 |
|-----------------|---|----------|----------------|------|----------|------------------|---------------|
| | DESCRIPTION | MODEL | WEIGHT | CUBE | ы | PZ | PS |
| | Standard Height Lateral File — 2 Drawer | | | | | | |
| | 30"W x 18"D x 28"H | H9170(?) | 138 | 12.3 | \$960 | \$993 | \$1027 |
| | 36"W x 18"D x 28"H | H9180(?) | 156 | 14.5 | \$1062 | \$1095 | \$1129 |
| | 42"W x 18"D x 28"H | H9190(?) | 177 | 16.8 | \$1228 | \$1261 | \$1295 |
| | | | | | | | |
| Standard Height | | | | | | | |
| | Lateral File — 3 Drawer | | | | | | |
| | 30"W x 18"D x 391/8"H | H9173(?) | 150 | 16.9 | \$1259 | \$1292 | \$1326 |
| | 36"W x 18"D x 391/8"H | H9183(?) | 174 | 20.0 | \$1413 | \$1446 | \$1480 |
| | 42"W x 18"D x 391/8"H | H9193(?) | 197 | 23.2 | \$1634 | \$1667 | \$1701 |
| | | | | | | | |
| | Lateral File w/o Posting Shelf — 4 Drawer | | | | | | |
| | 30"W x 18"D x 52½"H | H9174(?) | 176 | 22.1 | \$1585 | \$1652 | \$1718 |
| | 36"W x 18"D x 52½"H | H9184(?) | 198 | 26.2 | \$1800 | \$1867 | \$1933 |
| | 42"W x 18"D x 521/2"H | H9194(?) | 213 | 30.3 | \$2065 | \$2132 | \$2198 |
| | | | | | | | |
| | | | | | | | |
| | Lateral File w/o Posting Shelf — 5 Drawer | | | | | | |
| | 30"W x 18"D x 641/4"H | H9175(?) | 203 | 26.8 | \$2025 | \$2092 | \$2158 |
| | 36"W x 18"D x 641/4"H | H9185(?) | 238 | 31.8 | \$2280 | \$2347 | \$2413 |
| | 42"W x 18"D x 641/4"H | H9195(?) | 264 | 36.8 | \$2644 | \$2711 | \$2777 |
| | NOTES: Top drawer is a roll-out shelf. | | | | | | |
| | | | | | | | |
| | | | | | | | |
| | | | | | | | |
| | | | | | | | |

NOTES:

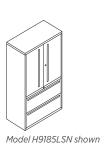
- 28"H lateral fit under standard 38000 Series and worksurfaces.
- · Flush top and sides.
- · Reinforced case construction.
- · Lock mechanism serves both sides of drawer.
- Equipped with HON "One Key" interchangeable core removable locks.
- · Counterweight included where applicable to meet ANSI/BIFMA stability requirements.
- Three-part, telescoping, steel ball-bearing suspension.
- Features drawer extension restraint; mechanical interlock inhibits the extension of more than one drawer at a time.
- Optional laminate tops and accessories see page 676.
- Matching Pedestals see page 652.
- Omit lock-option available. See page 853 for ordering instructions.
- · Arch pull available in Satin Chrome only.
- · Choose from any of three pull options with no upcharge.
- · Available in Arch (A), Full Face Integral (N) and Full Radius (R) Drawer Pulls. See below and page 651 for pull options.
- See page 676 for Lateral File Accessories.

HOW TO SPECIFY

Select Select Select **Model Number Lock Option Paint Color** Select the Pull L Lock (no upcharge) See page 651 X Omit Lock (deduct \$20) A Satin Chrome Arch N Full Face Integral R Full Radius P





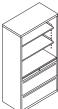


| | | SHIP | LIST PRICE BY PAINT GRADE | | | |
|---|------------|--------|---------------------------|--------|--------|--------|
| DESCRIPTION | MODEL | WEIGHT | CUBE | P1 | P2 | Р3 |
| Lateral Files with Storage and Hinged Doors | | | | | | |
| 36"W x 18"D x 641/4"H | H9185LS(?) | 203 | 31.8 | \$2185 | \$2252 | \$2318 |

NOTES: Lateral File drawers lock independently from storage case.

Lateral Files with Open Shelves, No Doors

36"W x 18"D x 641/4"H H9185LSN(?) 184 \$1994 \$2127 31.8 \$2061



Model H9185LSNN shown

NOTES:

- 641/4"H models complement Flagship lateral file heights.
- · Equipped with HON "One Key" interchangeable core removable locks. Locks on storage cabinet doors and lateral file are keyed alike.
- Three-part, telescoping, steel ball-bearing suspension.
- Includes two adjustable shelves, adjustable in 2" increments.
- · Lock mechanism serves both sides of drawer.
- · Features drawer extension restraint; mechanical interlock inhibits the extension of more than one drawer at a time.
- · Wire management grommet in back of unit.
- Omit lock-option available. See page 853 for ordering instructions.
- · Flush top and sides.
- · Choose from any of three pull options with no upcharge.
- · Arch pull available in Satin Chrome only.
- · Available in Arch (A), Full Face Integral (N) and Full Radius (R) Drawer Pulls. See page 651 for pull options.

HOW TO SPECIFY

Select **Model Number**

Select the Pull

A Satin Chrome Arch N Full Face Integral

R Full Radius

| | н | 9 | 1 | 8 | 5 | L | S | Α | ١. |
|--|---|---|---|---|---|---|---|---|----|
|--|---|---|---|---|---|---|---|---|----|

Select **Lock Option**

L Lock (no upcharge)

X Omit Lock

(deduct \$40 for models H91756LS and H9185LS) (deduct \$20 for models H9175LSN and H9185LSN)

Select **Paint Color**

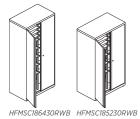
See page 651





FLAGSHIP® Modular Storage





| DESCRIPTION |
|-------------------------|
| Modular Storage Cabinet |
| 18"D x 28"H x 30"W |
| 18"D x 391/8"H x 30"W |
| 18"D x 521/2"H x 30"W |
| 18"D v 641/4"H v 30"W |

| | SHIP | | LIST PRICE BY PAINT GRADE | | | | |
|----------------|--------|------|---------------------------|--------|--------|--|--|
| MODEL | WEIGHT | CUBE | P1 | P2 | Р3 | | |
| HFMSC182830RWB | 119 | 12.0 | \$1035 | \$1068 | \$1102 | | |
| HFMSC183930RWB | 138 | 16.2 | \$1254 | \$1287 | \$1321 | | |
| HFMSC185230RWB | 176 | 22.4 | \$1514 | \$1581 | \$1647 | | |
| HFMSC186430RWB | 184 | 28.2 | \$1766 | \$1833 | \$1899 | | |
| | | | | | | | |





- · Shipped fully assembled.
- Pre-configured trays and rails are included, see chart below.
- Additional Tray Kits may be purchased separately.
- Full radius handle on both doors.
- Four adjustable leveling glides standard.
- · Reinforced top and base.

| Pre-Configured Cabinets/Tray Kits | | | | | | | | | |
|-----------------------------------|---|--|---------|----------|---------|------------------|--|--|--|
| 64" High Cabinet | | | | | | | | | |
| 1 | 2 | | | | | | | | |
| 3 | 4 | 52" High | Cabinet | | | | | | |
| 5 | 6 | | | 1 | | | | | |
| 7 | 8 | 1 | 2 | | | | | | |
| 1 | | 3 | 4 | 39" High | Cabinet | | | | |
| - 1 | 2 | 5 | 6 | 1 | 2 | 1 | | | |
| 3 | 4 | 1 | 2 | 7 | 2 | | | | |
| | 4 | <u> </u> | _ | 3 | 4 | | | | |
| 5 | 6 | 3 | 4 | 1 | 2 | 28" High Cabinet | | | |
| 7 | 8 | 5 | 6 | 3 | 4 | 1 2 | | | |
| | 0 | | Ŭ | | | 3 4 | | | |
| 1 | 2 | 1 | 2 | 1 | 2 | 1 2 | | | |

- Equipped with HON "One Key" interchangeable core removable locks standard.
- · Doors have vertical stiffener standard.
- · Positive door stops.
- Meets or exceeds ANSI/BIFMA and ISTA standards.
- Certified SCS Indoor Advantage Gold.

| DESCRIPTION | MODEL | SHIP WEIGHT | CUBE | LIST PRICE |
|--------------------------|----------|-------------|------|------------|
| Accessories — Tray Kit | | | | |
| 3"H, 2 bins and 4 rails | HFMBIN3 | 7 9 | 4.0 | \$50 |
| 6"H, 2 bins and 4 rails | HFMBIN6 | 10 S | 4.5 | \$62 |
| 12"H, 2 bins and 4 rails | HFMBIN12 | 12 S | 5.0 | \$73 |

NOTES: Modular Storage Cabinets come with rails and bins. Additional bins and rails may be ordered in sets of 2. Availability and usage are outlined below.

NOTES:

- Tray height options include: 3", 6", 12".
- Trays may only be used in 12" width single column/section only.
- All trays are suspended off a pair of storage rails, trays slide easily in and out and are removable.
- Trays and storage rails are field installed and may be easily reconfigured.
- Front and rear handles are integrated for easy handling/transport.
- Translucent material provides visibility to contents.

HOW TO SPECIFY

| Select Model Number | Select Lock Option | Select Glide | Select Paint Color |
|-------------------------------|---|-----------------|-----------------------|
| | L Lock (no upcharge) X Omit Lock (deduct \$20) See page 853 for omit lock ordering instructions | G Glide | See page 651 |
| H F M S C 1 8 6 4 3 0 R W B . | L. | G. | L DW 1 |



FLAGSHIP® Bookcases

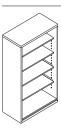
LIST PRICE BY PAINT GRADE

| | _ | |
|--------|-------------|---------------|
| | | \rightarrow |
| \leq | | % |
| | | SI |
| | | |
| | | |
| | Maria Maria | |

| DESCRIPTION | MODEL | WEIGHT | CUBE | P1 | P2 | Р3 |
|-----------------------|-------------|--------|------|-------|-------|-------|
| 3 Shelf | | | | | | |
| 36"W x 18"D x 391/8"H | HFSC183640W | 100 | 20.0 | \$856 | \$889 | \$923 |

SHIP





NOTES:

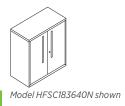
- Flush top and sides.
- Reinforced case construction.
- Shelves adjust in 2" increments.
- Wire management grommet in back of unit.

HOW TO SPECIFY

Select Select **Model Number Paint Color** See page 651

FLAGSHIP® Storage Cabinets





| | | SHIP | | LIST PRICE BY PAINT GRAI | | T GRADE |
|---|---------------|--------|------|--------------------------|--------|---------|
| DESCRIPTION | MODEL | WEIGHT | CUBE | P1 | P2 | Р3 |
| Storage Cabinets 36"W x 18"D x 391/6"H (with lock) 2 adjustable shelves | HFSC183640(?) | 119 | 20.0 | \$1061 | \$1128 | \$1194 |
| 36"W x 18"D x 641/4"H (with lock) 4 adjustable shelves | HFSC183664(?) | 184 | 31.8 | \$1546 | \$1613 | \$1679 |



Model HFSC183664N shown

NOTES:

- Flush top and sides.
- · Reinforced case construction.
- Includes adjustable shelves, adjustable in $2^{\prime\prime}$ increments.
- · Arch pull available in Satin Chrome only.
- Choose from any of three pull options with no upcharge.
- Available in Arch (A), Full Face Integral (N) and Full Radius (R) Drawer Pulls. See below and page 651 for pull options.

NOTES: $64\frac{1}{4}$ H models complement Flagship lateral file heights.

- · Four adjustable leveling glides are standard.
- Equipped with HON "One Key" interchangeable core removable locks.
- · Wire management grommet in back of unit.
- Omit lock-option available. See page 853 for ordering instructions.

HOW TO SPECIFY

Select **Model Number** Select the Pull A Satin Chrome Arch N Full Face Integral R Full Radius

Select **Lock Option**

L Lock (no upcharge) X Omit Lock (deduct \$20) Select **Paint Color**

See page 651