

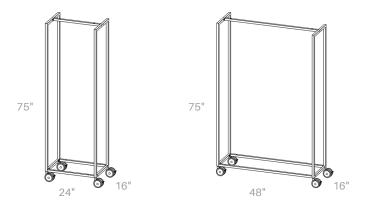
## CORRAL Coast



### Coast

Built for movement, Coast glides on casters that can lock in place to make it possible to improvise an interior. Coast is just as versatile as a partition and active wall but with added flexibility to maximize smaller spaces.

Modular, lightweight and graced with easy to understand connections, it is nimbly adaptive. Pick your modules, choose your frame color and wood finish and you're moving and grooving.



### Select a frame module.

Building out your Coast starts with selecting a frame. There are two lengths, 48" and 24" both at 16" depth.



### Add your storage.

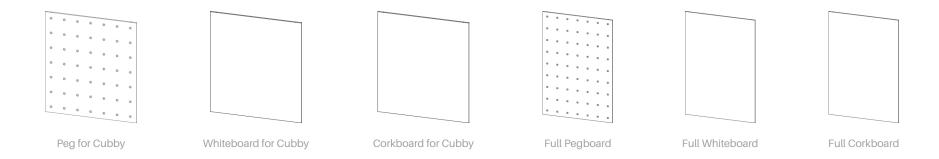
Coast can accommodate low and tall storage, planter box or a base plinth. Don't need storage? Skip down to select your infill panels.

We got your back.

Since Coast is equipped with casters, you gain maximum flexibility to wheel your configuration around to reveal another side. Make sure to consider the reverse!

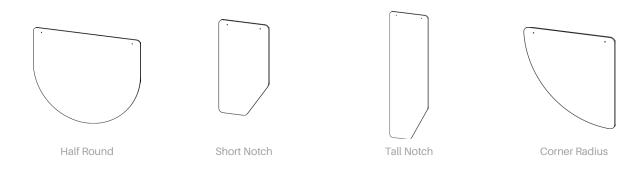






### Add a fixed panel.

Infill panels can stand alone, above or beside your storage choice. These panels are available in ash, white oak, and walnut veneer or in a selection of our grade 1 laminates. You can also choose a cork, peg or whiteboard as your panels.



### Add soft PET panels.

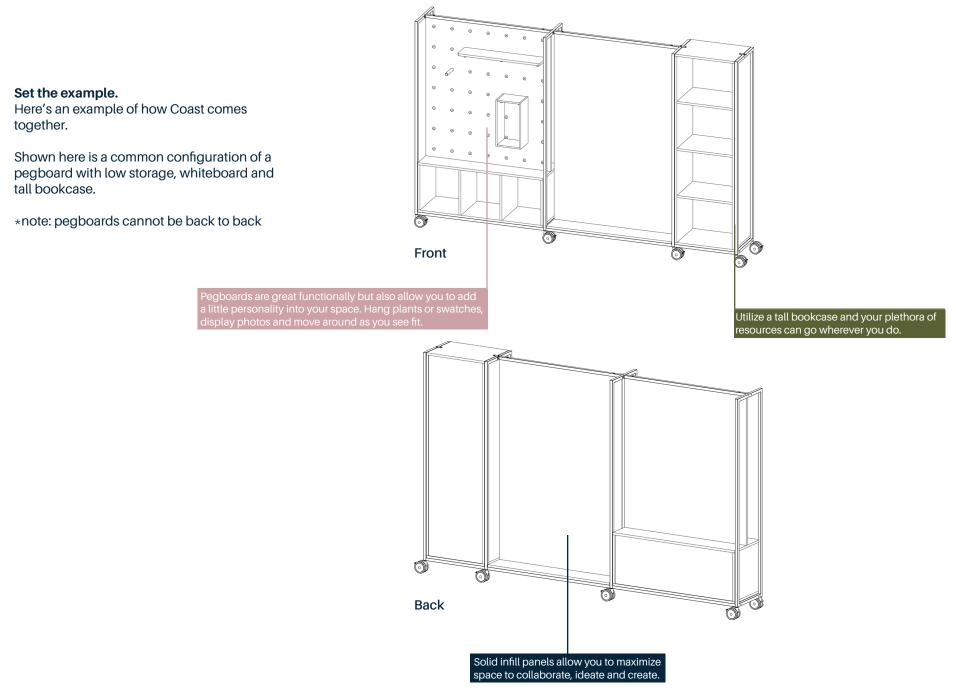
You have the option to add a hanging PET panel that holds acoustic properties and provides just the right amount of privacy and warmth. These panels are hung from the steel frame with leather straps. Choose light, medium or dark grey PET felt.



### Did you pick a pegboard?

Pegboards with a low cubby include 1 long shelf (with 2 pegs), 1 box shelf (with 2 pegs) and 1 freestanding peg. Full-length pegboards include 2 long shelves (with 2 pegs each), 1 box shelf (with 2 pegs each) and 1 freestanding peg. Let us know if you have a different accessory preference in mind. Please note, pegboards cannot be back-to-back. Pro-tip: You can use the pegs to hang plants!

# Coast Example Configuration Line Drawing



# Coast Example Configuration Renderings

### Finishing touches.

Once you've selected your modules, select your finishes for the frame and wood components.

- Select any standard RAL color for the frame without any up-charge or minimum. This is a great opportunity to add your unique thumbprint to your design.
- 2

3

Next, specify your choice of wood: white oak, ash, maple, walnut.

Your panels can also be cork, peg or whiteboard.

Remember, there are two sides to your configuration so feel free to mix it up! Select what's on the back.



Front



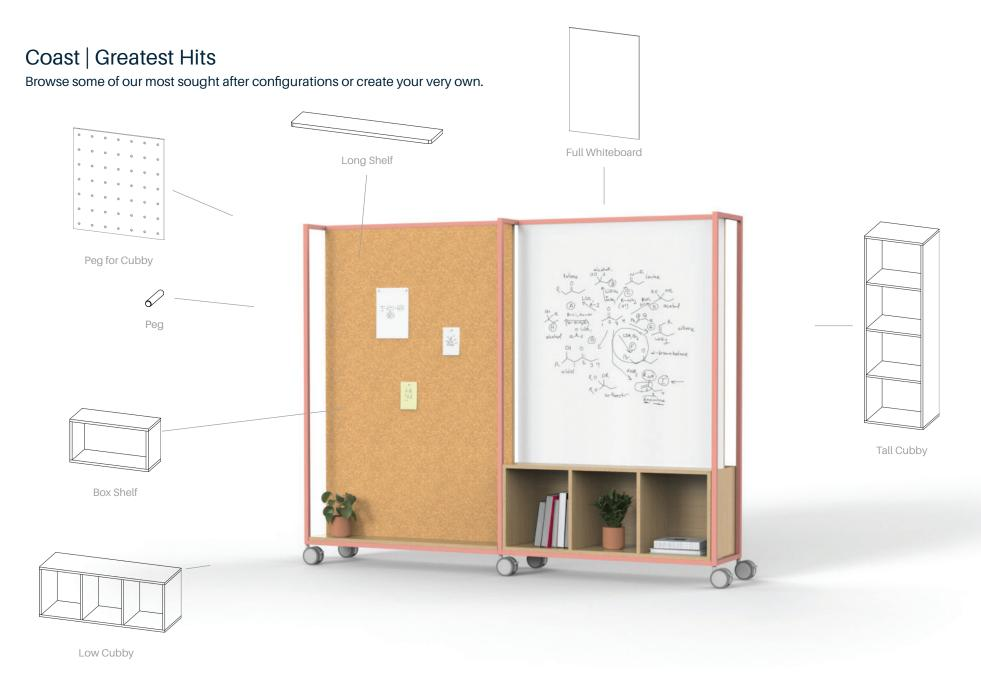
Back

Modules in Coast can be placed anywhere in the configuration.

Consider how you need your space division to function and how the placement will gesture to its users. Since Coast is on wheels, nothing is static!

→ Click <u>here</u> to see how the frame, modules and panels come together to create Coast. Let's roll.





### The Collaborator.

A little something for everyone. Display, brainstorm, and store all while partitioning space in an engaging way. Great to separate runs of desks or to have near a collaboration table.



### Plant That Seed.

You don't have to sacrifice the beauty of the outdoors by working inside. Here, you get the best of both worlds. Nothing like a little plant-life to help that creative flow-state.



### The Minimalist.

Not your average whiteboard, this simple configuration allows you to have everything at your fingertips.



### The Great Divide.

Perfect as a mobile partition between runs of workstations or out in the open office, a Coast configuration like this one provides functional space division that is as much a reflection of company culture as it is of smart planning.



### **Collaboration Station.**

Coast provides a canvas for however your team likes to brainstorm, collaborate, or doodle. Go full-length or 3/4 with just the right amount of storage at the bottom for your favorite side-kicks. Roll this one right into your next meeting.



### CORRAL

We know you may have more questions and we hope you do!

Reach out to trade@corralusa.com for help with your personalized configuration or special request.

Check out our full line of furniture at <u>corralusa.com</u> where you'll also find more information about us, our trade program and many other resources including product symbols.

Make sure to visit the <u>Corral Youtube Channel</u> for more videos and animations on our process and craft.