



Digital Multifunctional System

Future-proof the way you work



Unified Cloud Connection

You only need to sign in once to connect to multiple cloud services, such as Microsoft Teams, from the MFD. Applications can also be easily downloaded from the cloud. Updates are clearly displayed, so you're always using the latest version of services.

Solid Security

The BP-70M55 has multiple levels of security to keep the device—and your precious data—secure. When booting up, the MFD checks for any anomalies in the BIOS firmware. If it finds a problem, it aborts the startup. If there are other firmware-related issues, the MFD will attempt recovery to protect the system. You can also install optional software to prevent attacks on devices connected to the MFD.

Link Mobile Devices

Mobile devices installed with the Sharpdesk Mobile application can connect directly to the MFD for printing or downloading scanned data. The MFD is also equipped with AirPrint and the Sharp Print Service Plugin. It's a smoother way to get the job done.

Wireless LAN Connection

The BP-70M55 works with the 5 GHz band. This ensures minimal radio interference and stable high-speed communications. The MFD also supports Wi-Fi Protected Setup™. This makes it easy to connect the MFD to a secure wireless LAN without having to enter an SSID and security key.

All the Needed Finishing Options

The BP-70M55 meets all common office needs with a variety of finishing options. Its folding unit handles various types of folds without taking up much space—it attaches to the MFD's paper output section. You get seamless output from printing to finishing.

smart business partner

10.1-Inch Full-Flat Touchscreen

With a variety of functions accessible via simple, intuitive icons, MFD operation is smooth and easy.

On-Screen System Information

The control panel shows the state of your MFD, displaying current operation and notifications for things like paper, toner, and maintenance.

High-Performance DSPF

The DSPF (duplex single pass feeder) scans both pages of two-sided documents in one pass—in batches of up to 300 sheets. With scanning speeds of up to 280 opm* (two-sided), the MFD is quick to finish even large jobs. A dedicated business card feeder on the DSPF scans batches of up to 150 cards.

Smart Scanning

Simply tap the Auto Set button and the MFD will automatically determine the optimal resolution, gradation, and compression rate for your scan jobs. It also automatically reorients pages right side up and corrects any skewed sheets.

Eco-Friendly Design

Despite its many functions, this MFD achieves superb energy efficiency. For example, the use of low-temperature-fusing toner results in vastly reduced energy consumption for the MFD.

Remote Firmware Updates

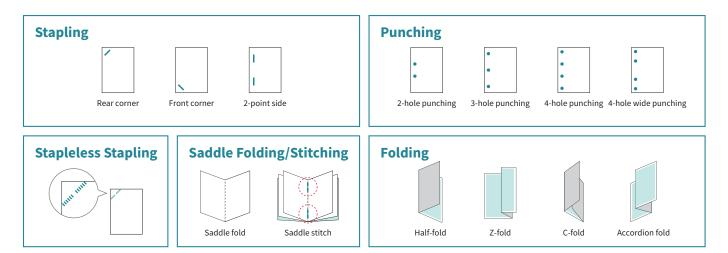
The BP-70M55's firmware can be remotely updated—without the need for service operation—via a firmware update service. That way you're always using the latest system for your MFD.

PROFESSIONAL-QUALITY IN-LINE FINISHING OPTIONS

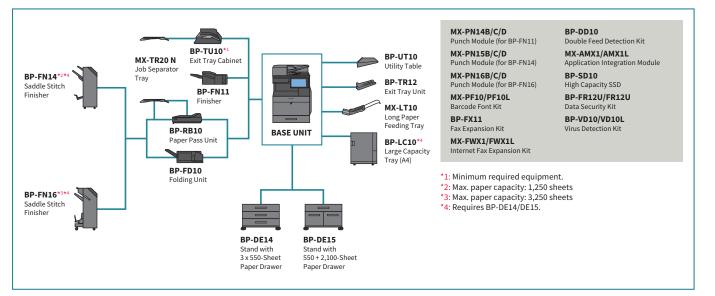
A range of finishing options work to automate time-consuming finishing tasks. Options are available to suit a variety of workplaces and applications.

		BP-FD10 Folding Unit	BP-FN11 Finisher	BP-FN14 Saddle Stitch Finisher	BP-FN14 Saddle Stitch Finisher	BP-FN16 Saddle Stitch Finisher	BP-FN16 Saddle Stitch Finisher
					+		+
					BP-FD10 Folding Unit		BP-FD10 Folding Unit
Features	Stapling		√	√	√	√	√
	Stapleless stapling		√			√	✓
	Manual stapling		√			√	√
	Punching*1		√	✓	√	√	√
	Saddle folding			✓	√	√	√
	Saddle stitching			✓	√	√	√
	Half-folding	✓			√		✓
	Z-folding	√			√		✓
	Z-folding + Stapling						✓
	C-folding	✓			√		✓
	Accordion folding	✓			√		√
		1				1	
Paper capacity*2	Finisher trays* ³	-	500 sheets	1,250 sheets	1,250 sheets	3,250 sheets	3,250 sheets
	Folding unit tray	200 sheets	-	-	100 sheets	-	100 sheets

*1: Requires optional punch module. *2: A4, 80 g/m². *3: Max. paper capacity of the finisher including the top tray.



SYSTEM CONFIGURATION



SPECIFICATIONS FOR OPTIONAL EQUIPMENT

MX-TR20 N Job Separator Tray

Paper size	SRA3 to A6*1
Paper capacity	100 sheets
BP-TR12 Exit Tray Unit	

Paper capacity 120 sheets

BP-FN11 Finisher

Paper size	Non offset	SRA3 to A6*1	
	Offset/staple	A3 to B5*2	
	Stapleless staple	A3 to B5*3	
Paper capacity	Non offset	500 sheets (A4, B5, A5)	
		250 sheets (SRA3, A3W, SRA4, A3, B4, A6*1)	
	Offset	500 sheets (A4, B5*2), 250 sheets (A3, B4)	
	Staple	30 sets or 500 sheets (A4, B5*2)	
		30 sets or 250 sheets (A3, B4)	
	Stapleless staple	30 sets	
Stapling capacity	Staple	50 sheets (A4, B5*2), 30 sheets (A3, B4)	
	Stapleless staple	10 sheets*4 (A4*2, B5*2), 5 sheets*5 (A3, B4)	
	Manual staple	Total paper thickness 4 mm or less (40 sheets)	
Staple position	Staple mode	3 locations (front, rear, or 2-point stapling)	
	Stapleless staple mode	1 location (rear)	
	Manual staple mode	1 location	

BP-FN14 Saddle Stitch Finisher

Paper size	Non offset	SRA3 to A6*1
	Offset	A3W to A5
	Staple	A3W to B5
Paper capacity	Finisher tray (Non offset)	1,000 sheets (A4*2)
		500 sheets (SRA3, A3W, SRA4, A3, B4, A4*1, B5, A5, A6*1)
	(Offset)	1,000 sheets (A4*2)
		500 sheets (A3W, A3, B4, A4*1, B5, A5)
	(Staple)	100 sets or 1,000 sheets (A4*2)
		50 sets or 500 sheets (A3W, A3, B4, A4*1, B5)
	Top tray	250 sheets (A4, B5, A5, A6*1)
		50 sheets (SRA3, A3W, SRA4, A3, B4)
	Saddle stitch tray	7 sets of 11–15 sheets, 10 sets of 6–10 sheets,
		20 sets of 1–5 sheets
Stapling capaci	ty	50 sheets (A4, B5), 30 sheets (A3W, A3, B4)
Staple position		3 locations (front, rear, or 2-point stapling)

BP-FN16 Saddle Stitch Finisher

Paper size	Non offset	SRA3 to A6*1
	Offset/staple	A3 to B5*2
	Stapleless staple	A3, A4*2
Paper capacity	Finisher tray (Non offset)	3,000 sheets (A4*2, B5*2)
		1,500 sheets (SRA3, A3W, SRA4, A3, B4, A4*1, B5*1, A5)
		750 sheets (A6*1)
	(Offset)	3,000 sheets (A4*3, B5*2)
		1,500 sheets (A3, B4, A4*1)
	(Staple)	200 sets or 3,000 sheets (A4*2, B5*2)
		100 sets or 1,500 sheets (A3, B4, A4*1)
	(Stapleless staple)	200 sets (A4*2), 100 sets (A3)
	Top tray	250 sheets (A4*2, B5*2, A5)
		125 sheets (SRA3, A3W, SRA4, A3, B4, A4*1, B5*1)
	Saddle stitch tray	10 sets of 11–20 sheets, 15 sets of 6–10 sheets,
		25 sets of 1–5 sheets
Stapling capacity	Staple	65 sheets (A4* ² , B5* ²), 30 sheets (A3, B4, A4* ¹)
	Stapleless staple	10 sheets*4 (A4*2), 5 sheets*5 (A3)
	Manual staple	Total paper thickness 9 mm or less (65 sheets)
Staple position	Staple mode	3 locations (front, rear, or 2-point stapling)
	Stapleless staple mode	1 location (rear)
	Manual staple mode	1 location

Punch Modules

Model name	For BP-FN11	MX-PN14B*6	MX-PN14C*7	MX-PN14D
	For BP-FN14	MX-PN15B*6	MX-PN15C*7	MX-PN15D
	For BP-FN16	MX-PN16B*6	MX-PN16C*7	MX-PN16D
Number of holes		3	2 or 4	4 (wide)
Paper weight		55 to 256 g/m ^{2 *8}		

BP-FD10 Folding Unit

	-	
Folding mode		Z-fold, C-fold, Accordion-fold, Half-fold
Paper size	Z-/Half-fold	A3, B4, A4*1
	C-/Accordion-fold	A3, A4*1
Paper capacity	Not folded	200 sheets
	Folded	20 sheets* ⁹

BP-DE14 Stand with 3 x 550-Sheet Paper Drawer

Paper size Upper/middle/lower t	ay SRA3 to A5 ^{*1}
Paper capacity Upper/middle/lower t	ay 550 sheets each

BP-DE15 Stand with 550 + 2,100-Sheet Paper Drawer

		-
Paper size	Upper tray	SRA3 to A5*1
	Lower right tray	A4* ² , B5* ²
	Lower left tray	A4*2
Paper capacity	Upper tray	550 sheets
	Lower right tray	900 sheets
	Lower left tray	1,200 sheets

BP-LC10 Large Capacity Tray

Paper size	A4*2, B5*2
Paper capacity	3,000 sheets

MX-LT10 Long Paper Feeding Tray

Paper size	Width	90 to 320 mm
	Length	458 to 1,300 mm
Paper capacity		1 sheet

Note: All specifications relating to paper capacity refer to 80 g/m 2 paper.

*1: Short-edge feeding. *2: Long-edge feeding. *3: Long-edge feeding for A4 and B5 paper. *4: Guaranteed stapleable weight is up to 64 g/m² (8 sheets up to 81.4 g/m² and 6 sheets up to 105 g/m²). *5: Guaranteed stapleable weight is up to 64 g/m² (4 sheets up to 81.4 g/m² and 3 sheets up to 105 g/m²). *6: Accepts North American paper sizes. *7: Accepts ISO-standard paper sizes. *8: Guaranteed punchable weight is 60 to 128 g/m². *9: When used with a finisher, 30 Z- or half-folded sheets (A3 and B4). These sheets are ejected from the finisher.

SPECIFICATIONS

General

Copier Original paper size

First copy time*8

Continuous copy

Resolution

Gradation

Zoom range

Scanner

Preset copy ratios

Туре	Desktop	
Engine speed	A4*1: Max. 55 ppm	
	A3: Max. 26 ppm	
	A3W: Max. 23 ppm	
Control panel display	10.1-inch colour LCD touchscreen	
Paper size	Max. A3W, min. A6*2	
Paper capacity	Standard: 650 sheets	
(80 g/m ²)	(550-sheet tray and 100-sheet bypass t	ray)
	Maximum: 6,300 sheets	
	(650 sheets & optional 550 + 2,100-sheet tra	y and 3,000-sheet tray)
Paper weight	Tray: 60 g/m ² to 300 g/m ²	
	Bypass tray: 55 g/m ² to 300 g/m ²	
Warm-up time* ³	15 sec.*4	
Memory	Standard: 5 GB (copy/print shared)	256 GB SSD*5
	Option: 512 GB*5*6	
Power requirements	Rated local AC voltage ±10%, 50/60 Hz	
Power consumption	Max. 1.84 kW (220 V to 240 V)	
Dimensions (W x D x H)*7	609 x 662 x 860 mm	
Weight (approx.)	71 kg	
0	5	

Max A3

3.5 sec.

Max. 9,999 copies

Equivalent to 256 levels

Scan: 600 x 600 dpi, 600 x 400 dpi, 600 x 300 dpi*9

Metric: 10 ratios (5R/5E), inch: 8 ratios (4R/4E)

9,600 (equivalent) x 600 dpi (depending on copy mode)

25% to 400% (25% to 200% using DSPF) in 1% increments

Print: 1,200 x 1,200 dpi, 600 x 600 dpi,

Document Filing

Main a
Quick f
Copy, p
Quick f
(max. 1

nd custom folders: 20,000 pages or 3,000 files file folder: 10,000 pages or 1,000 files print, scan, fax file folder, main folder, custom folder 1,000 folders)

Printer

Resolution	1,200 x 1,200 dpi, 600 x 600 dpi, 9,600 (equivalent) x 600 dpi
Interface	USB 2.0 (host, high-speed), USB 3.0 (host, super speed),
	10Base-T/100Base-TX/1000Base-T.
	wireless LAN (IEEE 802.11 a/b/g/n/ac)
Supported OS	Windows Server 2012, Windows Server 2012 R2,
	Windows Server 2016, Windows Server 2019,
	Windows Server 2022, Windows 8.1, Windows 10, Windows 11,
	Mac OS 10.10 to 10.15, 11, 12, 13, 14, 15
Network protocols	TCP/IP
Printing protocols	LPR, Raw TCP (port 9100), POP3 (email printing), HTTP,
0.	FTP for downloading print files, IPP, IPP Everywhere, SMB,
	WSD
PDL	PCL 6 emulation, Adobe PostScript 3
Available fonts	80 fonts for PCL, 139 fonts for Adobe PostScript 3

Facsimile (requires optional BP-FX11)

Compression method Communication protocol Transmission time Modem speed Transmission resolution	Less than 3 seconds ^{*16} 33,600 bps to 2,400 bps with automatic fallback From Standard (203.2 x 97.8 dpi) to
Recording size Memory Greyscale levels	Ultra Fine (406.4 x 391 dpi) A3 to A5 4 GB (built-in) Equivalent to 256 levels

Design and specifications are subject to change without prior notice.
Microsoft Teams, Windows, and Windows Server are trademarks of the Microsoft group of

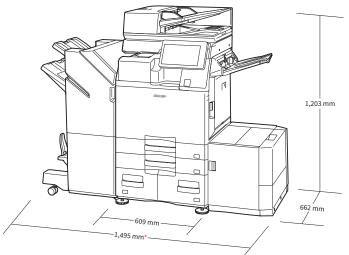
companies. AirPrint and Mac are trademarks of Apple Inc., registered in the US and other countries. Wi-Fi Protected Setup is a trademark of Wi-Fi Alliance®. PCL is a registered trademark of Hewlett-Packard Company. Adobe and PostScript are either registered trademarks or trademarks of Adobe in the US and/or other countries. All other brand names and product names may be trademarks or registered trademarks of their respective owners.



- Long-edge feeding.
- Only short-edge feeding can be used with A6 paper. In a standard measurement environment. May vary depending on operating conditions and *2: *3:
- environment *4: When starting the MFD via the power button. 27 seconds when starting via the main power switch.
- Storage capacity depends on procurement and sourcing status
- *6: Replacing the standard-equipped SSD with the optional BP-SD10 increases storage capacity to 512 GB.
- Including protuberances.
- *8: Long-edge feeding of A4 sheets from 1st paper tray, using document glass, MFD in fully ready condition. May vary depending on operating conditions and environment. Not available when using document glass.
- *10: Based on Sharp's A4 standard chart, using document feeder, long-edge feeding, and factory default settings. Scan speed will vary depending on the type of document and the scan settings. *11: Resolution will vary depending on the size of the scanned area. *12: Colour/greyscale only.
- *13: Requires Network Scanner Tool Lite
- *14: Storage capacity will vary depending on the type of document and the scan settings.

SHARP

 *15: Some features require optional equipment.
*16: Based on Sharp's standard chart with approx. 700 characters (A4 long-edge feeding) at standard resolution in Super G3 mode, 33,600 bps, JBIG compression.



* 1,648 mm when finisher tray and exit tray are extended

Shown with optional equipment.

Distributed by:

SHARP CORPORATION OF AUSTRALIA PTY LTD

ABN 40 003 039 405 P.O. Box 84, Macquarie Park, NSW 2113 Tel: 1300 135 022 www.sharp.net.au

©SHARP CORPORATION (JAN. 2025)