## **BASINS**

# Wash Basin Secure Round - Disabled Access Compliant

### Model: SPPL.WB.SR2.DA

SPPL = Stoddart Plumbing Product

= Wash Basin WB SR2 = Security Round = Disabled access DA

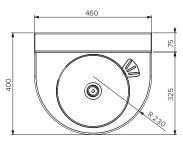
eg.: for specification and ordering quote

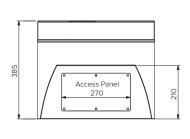
Code: SPPL.WB.SR2.DA

### Features and Benefits:

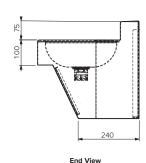
- Semicircular shroud with rolled front edge for user safety
- Vandal resistant, fully welded construction with secure access panel
- Designed to enable access for people with disabilities
- Raised shelf / splashback at rear for placing small items while washing hands
- The basin comes ready to install with simple bracket system to minimise site work time
- All optional tapware are WELS and Watermark approved
- 316 grade variation is available as an optional extra







Front View



### **Specifications:**

Construction: Fully welded seamless 2mm thick, 304 grade

stainless steel construction, no.4 satin finish

15mm (1/2" BSP) Water Connection:

40mm PVC waste supplied (Trap by others) Waste Connection:

Unit Fixing: The unit is supplied with a wall mounting

bracket with 10mm fixing holes. Recommended fixing height from basin top to finished floor

level is 800 - 830mm.

Model No.	L x D x H (mm)
SPPL.WB.SR2.DA	460 x 400 x 385

#### Sold Separately

Tapware Options:











CMPL.0984

CMPL.0985

CMPL.0965

CMPL.0980

CMPL:1006







Due to continuous product research and development, the information contained herein is subject to change without notice.

Revision: A - 11/06/2021

