

PLUMBING PRODUCTS



SAFE ENSUITE | 2021



01	Wall Mounted Wash Basin - Single Outlet
02	Wall Mounted Wash Basin - Dual Outlet
03	V2 Integrated Wash Basin
04	Low Profile Basin - Wall Hung
05	High Security WC Toilet Pan - Wall Hung
06	High Security WC Toilet Pan - Floor Mounted
07	Access WC Toilet Pan Spacer Box
80	Corner Soap Dish
09	Mirror
10	Mirror with Shelf
11	Programmable Tap Sensor
12	Programmable Bath Sensor
13	Programmable Urinal Sensor
14	Programmable Shower Sensor
15	Programmable Shower Sensor - Red Insert
16	Programmable Tap Sensor - Red Insert
17	Tactile Switch - Red Insert
18	Tactile Switch - Blue Insert
19	Programmable Tap Sensor - Blue Insert
20	Anti-Vandal Wave-on Sensor - Red Insert

Anti-Vandal Wave-on Sensor - Blue Insert

21

# Wash Basin - Wall Mounted

#### Model: SPPL.SE.WB.IS.xxx

SPPL = Stoddart Plumbing Product

SE = Safe Ensuite WB = Basin

IS = Integrated Splashback with Single Outlet

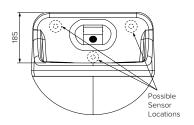
eg.: for specification and ordering quote

Code: SPPL.SE.WB.IS.106

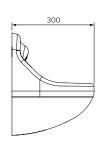
#### Features and Benefits:

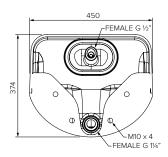
- Ideal for specialist hospitals, clinics, care homes and custodial applications
- Constructed from GRP moulded High Performance impact resistant material with polyester gel coat, formulated to resist chemicals and ultra violet rays
- Moulded impact resistant
- Moulded soap shelves
- Vandal and ligature resistant
- Programmable, wave-on or tactile activation sold separately





Front View





End View

Rear View

# Specifications:

Construction: GRP High Performance Composite material

Gross Weight: 10kg

Tap Outlet: Integrated stainless steel water spout set at

5L/min

Waste Grid: 316 grade Stainless Steel anti-ligature

Cable Length: 3 metres (8/15m cable P.O.A available upon

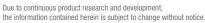
equest

Unit Fixing: Secure to wall with provided 4 x 10mm Stainless

Steel all thread - to suit 100mm wall thickness

only.

Model No.	Description	L x W x H (mm)
SPPL.SE.WB.IS.125	No sensor	450 x 300 x 374
SPPL.SE.WB.IS.106	Programmable centre sensor	450 x 300 x 374
SPPL.SE.WB.IS.119	Left hand Tactile button	450 x 300 x 374
SPPL.SE.WB.IS.120	Left hand Wave-on sensor	450 x 300 x 374
SPPL.SE.WB.IS.124	Left hand Programmable sensor	450 x 300 x 374
SPPL.SE.WB.IS.113	Right hand Tactile button	450 x 300 x 374
SPPL.SE.WB.IS.114	Right hand Wave-on sensor	450 x 300 x 374
SPPL.SE.WB.IS.118	Right hand Programmable sensor	450 x 300 x 374
SPPL.SE.WB.IS.107	Dual Tactile buttons	450 x 300 x 374
SPPL.SE.WB.IS.108	Dual Wave-on sensor	450 x 300 x 374
SPPL.SE.WB.IS.112	Dual Programmable sensor	450 x 300 x 374







10-1



# Wash Basin - Wall Mounted

### Model: SPPL.SE.WB.ID.xxx

SPPL = Stoddart Plumbing Product

SE = Safe Ensuite WB = Basin

ID = Integrated Splashback with Dual Outlet

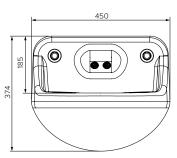
eg.: for specification and ordering quote

Code: SPPL.SE.WB.ID.105

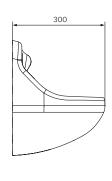
#### Features and Benefits:

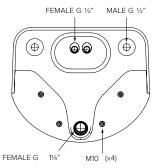
- Ideal for specialist hospitals, clinics, care homes and custodial applications
- Constructed from GRP moulded High Performance impact resistant material with polyester gel coat, formulated to resist chemicals and ultra violet rays
- · Moulded impact resistant
- Moulded soap shelves
- Vandal and ligature resistant
- Programmable, wave-on or tactile activation sold separately





Front View





End View

Rear View

# Specifications:

Construction: GRP High Performance Composite material

Gross Weight: 10kg

Tap Outlet: Integrated stainless steel water spout set at

5L/min

Waste Outlet: Rear concealed waste outlet

Waste Grid: 316 grade Stainless Steel anti-ligature

Cable Length: 3 metres (8/15m cable P.O.A available upon

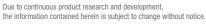
request)

Unit Fixing: Secure to wall with provided 4 x 10mm Stainless

Steel all thread - to suit 100mm wall thickness

only.

Model No.	Description	L x W x H (mm)
SPPL.SE.WB.ID.100	Tactile Buttons	450 x 300 x 374
SPPL.SE.WB.ID.101	Wave-on Sensors	450 x 300 x 374
SPPL.SE.WB.ID.105	Programmable Sensors	450 x 300 x 374





# V2 Integrated Wash Basin

## Model: SPPL.SE.WB.HD.xxx

SPPL = Stoddart Plumbing Product

SE = Safe Ensuite WB = Basin

HD = High Sided Integrated Splashback with Dual Outlet

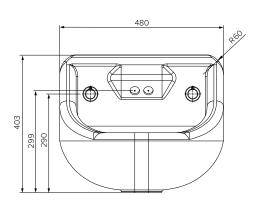
eg.: for specification and ordering quote

Code: SPPL.SE.WB.HD.080

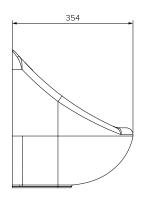
#### Features and Benefits:

- Ideal for specialist hospitals, clinics, care homes and custodial applications
- Constructed from GRP moulded High Performance impact resistant material with polyester gel coat, formulated to resist chemicals and ultra violet rays
- Basin and moulded soap shelves
- Moulded impact resistant
- Vandal and ligature resistant
- Wave-on and tactile activation sold separately





Front View



End View

## **Specifications:**

Construction: GRP High Performance Composite material

Gross Weight: 13.6kg

Tap Outlet: Integrated stainless steel water spout set at

5L/min

Waste Outlet: Rear concealed waste outlet

Waste Grid: 316 grade Stainless Steel anti-ligature

Cable Length: 3 metres (8/15m cable P.O.A available upon

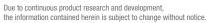
request

Unit Fixing: Secure to wall with provided 4 x 10mm Stainless

Steel all thread - to suit 100mm wall thickness

only.

Model No.	Description	L x W x H (mm)
SPPL.SE.WB.HD.080	Dual sensor, dual outlet	480 x 354 x 403



Revision: 20/05/2021





# Low Profile Basin - Wall Hung

## Model: SPPL.SE.WB.L.xxx

SPPL = Stoddart Plumbing Product

SE = Safe Ensuite
WB = Wash Basin
L = Low Profile

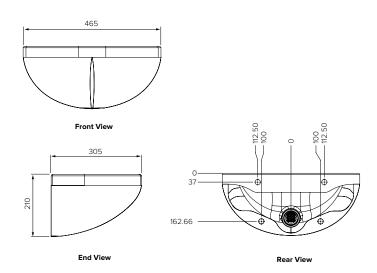
eg.: for specification and ordering quote

Code: SPPL.SE.WB.L.081

#### Features and Benefits:

- Ideal for specialist hospitals, clinics, care homes and custodial applications
- Constructed from GRP moulded High Performance impact resistant material with polyester gel coat, formulated to resist chemicals and ultra violet rays
- Polyester gel coat formulated to resist chemicals and ultra violet rays
- Option of 0/1/2 tap holes available
- Vandal and ligature resistant
- Concealed rear waste outlet
- Fixing kit for walls up to 250mm thick provided





## **Specifications:**

Construction: GRP High Performance Composite material

Gross Weight: 7.95kg

Waste Outlet: Rear concealed waste outlet

Cable Length: 3 metres (8/15m cable P.O.A available upon

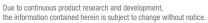
request)

Unit Fixing: Secure to wall with provided 4 x 10mm Stainless

Steel all thread - to suit 100mm wall thickness. Optional fixing kit is available for fixing the basin

on up to 250mm wall thicknesses.

Model No.	Description	L x W x H (mm)
SPPL.SE.WB.L.081	No Tap Holes	465 x 305 x 210
SPPL.SE.WB.L.082	Single Left Hand Tap Hole	465 x 305 x 210
SPPL.SE.WB.L.083	Single Right Hand Tap Hole	465 x 305 x 210
SPPL.SE.WB.L.084	Dual Tap Holes	465 x 305 x 210









# High Secuirty WC Toilet Pan - Wall Hung

#### Model: SPPL.SE.TP.W.xxx

SPPL = Stoddart Plumbing Product

SE = Safe Ensuite
TP = Toilet Pan
W = Wall Hung

eg.: for specification and ordering quote

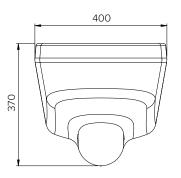
Code: SPPL.SE.TP.W.017



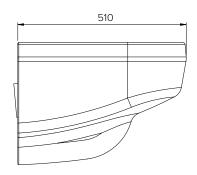


#### Features and Benefits:

- Ideal for specialist hospitals, clinics, care homes and custodial applications
- Constructed from GRP moulded High Performance impact resistant material with polyester gel coat, formulated to resist chemicals and ultra violet rays
- Water efficient 4 litre flush
- Domestic aesthetics
- Vandal and ligature resistant
- Hygienic non-porous surface
- Concealed rear waste outlet
- Large trap to reduce blockages
- Warm to the touch surface, eliminates 'icy shock'
- Fixing kit for walls up to 150mm thick provided
- Available with Blue/Grey/Red polyester gel coated top for the visually impaired



Front View



**End View** 

## **Specifications:**

Construction: GRP High Performance Composite material

Gross Weight: 14.7kg
Flush Inlet: ø55

Waste Outlet: ø100 Rear Concealed outlet

Unit Fixing: Secure through wall with provided  $4 \times 12 \text{mm}$ 

Stainless Steel all thread


Optional Colours: Stoddart have 3 standard RAL colour options

(see across), however, we can apply other RAL colours upon request (at an additional cost). Available on the standard back-to-wall

and wall-hung pans

Model No.	Description	L x W x H (mm)
SPPL.SE.TP.W.017	White Top	510 x 400 x 370
SPPL.SE.TP.W.036	Blue Top	465 x 305 x 210
SPPL.SE.TP.W.073	Grey Top	465 x 305 x 210
SPPL.SE.TP.W.076	Red Top	465 x 305 x 210











# High Secuirty WC Toilet Pan - Floor Mounted

### Model: SPPL.SE.TP.F.xxx

SPPL = Stoddart Plumbing Product

SE = Safe Ensuite
TP = Toilet Pan
F = Floor Mounted

eg.: for specification and ordering quote

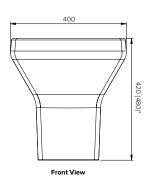
Code: SPPL.SE.TP.F.034

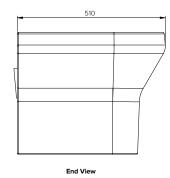


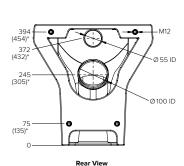


#### Features and Benefits:

- Ideal for specialist hospitals, clinics, care homes and custodial applications
- Constructed from GRP moulded High Performance impact resistant material with polyester gel coat, formulated to resist chemicals and ultra violet rays
- Available in 2 heights: Standard and Access\*
- Water efficient 4 litre flush
- Domestic aesthetics
- · Vandal and ligature resistant
- Hygienic non-porous surface
- · Concealed rear waste outlet
- Large trap to reduce blockages
- · Warm to the touch surface, eliminates 'icy shock'
- Fixing kit for walls up to 150mm thick provided
- Available with Blue/Grey polyester gel coated top for the visually impaired







_			
Spe	ecifi	icati	ions:

Construction: GRP High Performance Composite material

Gross Weight: Standard = 16.8kg Access = 18.1kg

Flush Inlet: ø55

Waste Outlet: ø100 Rear Concealed outlet

Unit Fixing: Secure through wall with provided 4 x 12mm

Stainless Steel all thread

Optional Colours: Stoddart have 3 standard RAL colour options

(see across), however, we can apply other RAL colours upon request (at an additional cost). Available on the standard back-to-wall

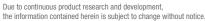
and wall-hung pans

Description	L x W x H (mm)
Standard height - White Top	510 x 400 x 420
Access height - White Top	510 x 400 x 480
Standard height - Blue Top	510 x 400 x 420
Access height - Blue Top	510 x 400 x 480
Standard height - Grey Top	510 x 400 x 420
Access height - Grey Top	510 x 400 x 480
Standard height - Red Top	510 x 400 x 420
Access height - Red Top	510 x 400 x 480
	Standard height - White Top  Access height - White Top  Standard height - Blue Top  Access height - Blue Top  Standard height - Grey Top  Access height - Grey Top  Standard height - Red Top

\*Indicates dimensions for access model











# Access WC Toilet Pan Spacer Box

## Model: SPPL.SE.TP.ASB

SPPL = Stoddart Plumbing Product

SE = Safe Ensuite
TP = Toilet Pan
ASB = Access Spac

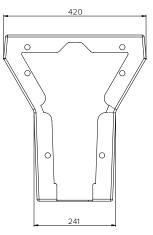
ASB = Access Spacer Box eg.: for specification and ordering quote

Code: SPPL.SE.TP.ASB

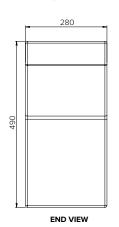
#### Features and Benefits:

- Designed specifically to allow access for wheelchairs on Stoddart Safe Ensuite toilet pans
- Constructed from GRP moulded high performance impact resistant material with polyester gel coat, formulated to resist chemicals and ultra voilet rays
- Optional extra for use with SE.TP.F.xxxx pans (Access high models only)





FRONT VIEW



# Specifications:

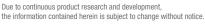
Construction: GRP High Performance Composite material

Unit Fixing: Unit has holes for fixing itself to the toilet pan

and the wall. Fixing kit is supplied.

Model No.	Description	L x W x H (mm)
SPPL.SE.TP.ASB	Standard Model	420 x 280 x 490





Revision: A -20/05/2021





10-7

# Corner Soap Dish

# Model: SPPL.SE.SD.xxx

SPPL = Stoddart Plumbing Product

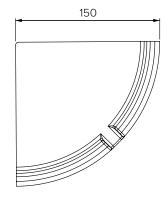
SE = Safe Ensuite SD = Soap Dish

eg.: for specification and ordering quote

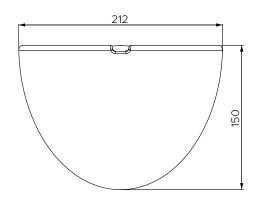
Code: SPPL.SE.SD.026

### Features and Benefits:

- Ideal for specialist hospitals, clinics, care homes and custodial applications
- Constructed from GRP moulded High Performance impact resistant material with polyester gel coat, formulated to resist chemicals and ultra violet rays
- Ligature and impact resistant
- Moulded soap outlet for easy cleaning
- Easy and secure method of fixing



Plan View



**Front View** 



# **Specifications:**

Construction: GRP High Performance Composite material

Gross Weight: 1.05kg

Unit Fixing: Secure to wall with included 2 x pre-drilled

steel brackets and structural adhesive

Model No.	Description	L x W x H (mm)
SPPL.SE.SD.026	Corner Mounted	212 x 150 x 150



# Mirror

## Model: SPPL.SE.MI.025

SPPL = Stoddart Plumbing Product

SE = Safe Ensuite MI = Mirror

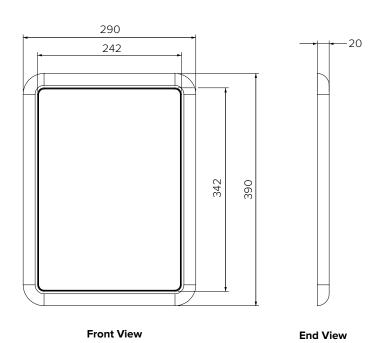
eg.: for specification and ordering quote

Code: SPPL.SE.MI.025

# Features and Benefits:

- Ideal for specialist hospitals, clinics, care homes and custodial applications
- Constructed from GRP moulded High Performance impact resistant material with polyester gel coat, formulated to resist chemicals and ultra violet rays
- Virtually indestructible polycarbonate mirror insert
- Impact resistant frame and mirror
- Anti-ligature





# **Specifications:**

Construction: GRP High Performance Composite material

Gross Weight: 2.20kg

Unit Fixing: Structural adhesive (contact Stoddart)

Model No.	L x H x W (mm)
SPPL.SE.MI.025	290 x 390 x 20



# Mirror with Shelf

## Model: SPPL.SE.MI.037

SPPL = Stoddart Plumbing Product

SE = Safe Ensuite MI = Mirror

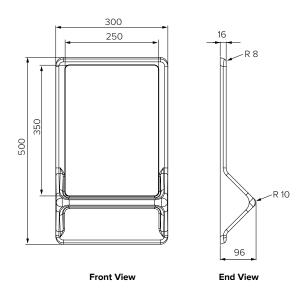
eg.: for specification and ordering quote

Code: SPPL.SE.MI.037

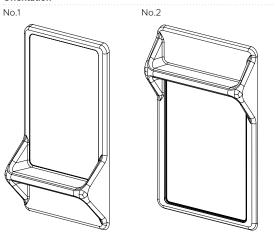


#### Features and Benefits:

- Ideal for specialist hospitals, clinics, care homes and custodial applications
- Constructed from GRP moulded High Performance impact resistant material with polyester gel coat, formulated to resist chemicals and ultra violet rays
- Virtually indestructible polycarbonate mirror insert
- Recessed shelf built in to the mirror frame
- Ligature and impact resistant
- 2 orientations to suit the needs of any application



#### Orientation



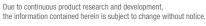
Specifications:
-----------------

Construction: GRP High Performance Composite material

Gross Weight: 3.25kg

Unit Fixing: Structural adhesive (contact Stoddart)

Model No.	L x H x W (mm)
SPPL.SE.MI.037	300 x 500 x 96







# Programmable Tap Sensor - Wall Mounted

# Model: SPPL.SE.PTS

SPPL = Stoddart Plumbing Product

SE = Safe Ensuite

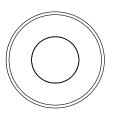
PTS = Programmable Tap Sensor eg.: for specification and ordering quote

Code: SPPL.SE.PTS

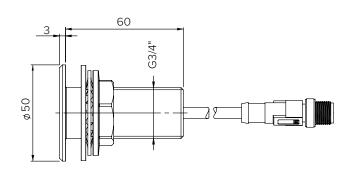
#### Features and Benefits:

- 316 grade stainless steel construction with no.4 finish
- Active Infrared touch-free operation
- 2, 5, 10, 15, 20 & 30 second run time
- Sensor range of 1-10cm
- Wave-on and off operation
- Automatic purge with 30 second, 1, 2, 4 & 8-minutes
- Sits flush within wall





**Front View** 



**End View** 

## Specifications:

Construction: 316 grade stainless steel construction, No.4

finish

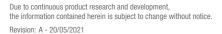
Gross Weight: 0.2kg

Operation: Active Infrared touch-free, wave on & off

operation

Unit Fixing: ø24mm drill hole required for wall mounting of

Model No.	L x Dia (mm)
SPPL.SE.PTS	63 x Ø50







# Programmable Bath Sensor - Wall Mounted

## Model: SPPL.SE.PBS

SPPL = Stoddart Plumbing Product

SE = Safe Ensuite

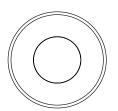
PBS = Programmable Bath Sensor eg.: for specification and ordering quote

Code: SPPL.SE.PBS

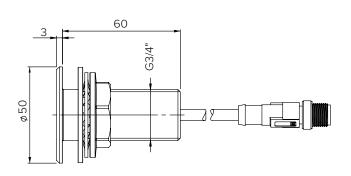
#### Features and Benefits:

- 316 grade stainless steel construction with no.4 finish
- Active Infrared touch-free operation
- 30 seconds, 1, 2, 3, 4, 8 & 10 minutes run time
- Sensor range of 1-3cm
- Wave-on and off operation
- Anti vandal time Run +10 seconds
- Automatic purge ON/OFF, 6, 12, 24, 36, 48 & 72 hours
- Purge run time of 30 seconds, 1, 2, 4 & 8 minutes
- Lockouts OFF, 4, 6 & 8 ops
- Sits flush within wall





**Front View** 



**End View** 

#### **Specifications:**

Construction: 316 grade stainless steel construction, No.4

finish


Gross Weight: 0.2kg

Operation: Active Infrared touch-free, wave on & off

operation

Unit Fixing: ø27mm drill hole required for wall mounting of

Model No.	L x Dia (mm)
SPPL.SE.PBS	63 x Ø50





# Programmable Urinal Sensor - Wall Mounted

## Model: SPPL.SE.PURS

SPPL = Stoddart Plumbing Product

SE = Safe Ensuite

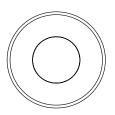
PURS = Programmable Urinal Sensor eg.: for specification and ordering quote

Code: SPPL.SE.PURS

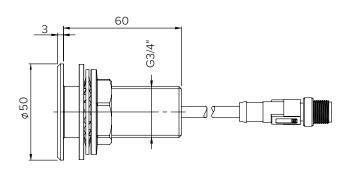
#### Features and Benefits:

- 316 grade stainless steel construction with no.4 finish
- Active Infrared touch-free operation
- Pre-flush wait time 1, 2, 3 & 4 seconds
- Pre-flush time 1, 2, 3, 4, 5, 6, 7 & 8 seconds
- Main flush time 1-15 seconds
- Sensor range of 1-10cm
- Anti vandal time 1, 2 ,4 & 8 minutes
- Automatic purge OFF, 6, 12, 24, 36, 48 & 72 hours
- Purge run time 30 seconds, 1, 2, 4 & 8 minutes
- Sits flush within wall





**Front View** 



**End View** 

## Specifications:

Construction: 316 grade stainless steel construction, No.4

finish

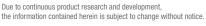
Gross Weight: 0.2kg

Operation: Active Infrared touch-free, wave on & off

operation

Unit Fixing: ø27mm drill hole required for wall mounting of

Model No.	L x Dia (mm)
SPPL.SE.PURS	63 x Ø50







# Programmable Shower Sensor - Wall Mounted

## Model: SPPL.SE.PSS

SPPL = Stoddart Plumbing Product

SE = Safe Ensuite

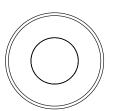
PSS = Programmable Shower Sensor eg.: for specification and ordering quote

Code: SPPL.SE.PSS

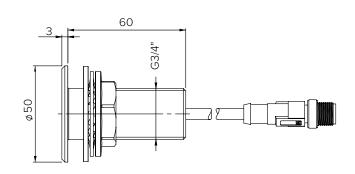
#### Features and Benefits:

- 316 grade stainless steel construction with no.4 finish
- Active Infrared touch-free operation
- Runtime of 30 seconds, 1, 2, 3, 4 & 5 minutes
- Sensor range of 1-3cm
- Wave-on and wave-off operation
- Anti vandal time run + 10s
- Automatic purge ON/OFF, 3, 6, 12, 24, 36, 48 hours
- Purge run time 30 seconds, 1, 2, 4 & 8 minutes
- Lockouts OFF, 4, 6, 8 & 10 ops
- Sits flush within wall





#### Front View



**End View** 

### **Specifications:**

Construction: 316 grade stainless steel construction, No.4

finish

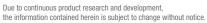
Gross Weight: 0.2kg

Operation: Active Infrared touch-free, wave on & off

operation

Unit Fixing: ø27mm drill hole required for wall mounting of

Model No.	L x Dia (mm)
SPPL.SE.PSS	63 x Ø50









# Programmable Shower Sensor - Wall Mounted

## Model: SPPL.SE.PSS.RI

SPPL = Stoddart Plumbing Product

SE = Safe Ensuite

PSS = Programmable Shower Sensor

RI = Red Insert

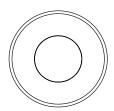
eg.: for specification and ordering quote

Code: SPPL.SE.PSS.RI

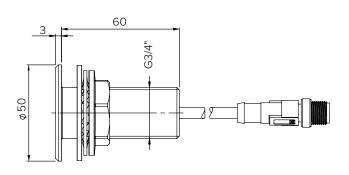
#### Features and Benefits:

- 316 grade stainless steel construction with no.4 finish
- Active Infrared touch-free operation
- 30 seconds, 1, 2, 3, 4 & 5 minutes
- Sensor range of 1-3cm
- Wave-on and off operation
- Automatic purge with ON/OFF, 3, 6, 12, 24, 36, 48 hours
- Purge run time of 30 seconds, 1, 2, 4 & 8 minutes
- Lock outs OFF, 4, 6, 8 & 10 ops
- Sits flush within wall





**Front View** 



**End View** 

#### **Specifications:**

Construction: 316 grade stainless steel construction, No.4

finish


Gross Weight: 0.2kg

Operation: Active Infrared touch-free, wave on & off

operation

Unit Fixing: ø27mm drill hole required for wall mounting of

Model No.	L x Dia (mm)
SPPL.SE.PSS.RI.WM	63 x Ø50







# Programmable Tap Sensor - Wall Mounted

#### Model: SPPL.SE.PTS.RI

SPPL = Stoddart Plumbing Product

SE = Safe Ensuite

PSS = Programmable Tap Sensor

RI = Red Insert

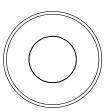
eg.: for specification and ordering quote

Code: SPPL.SE.PTS.RI

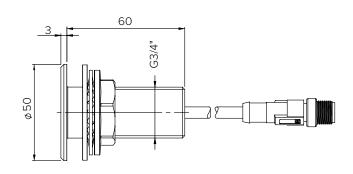
#### Features and Benefits:

- 316 grade stainless steel construction with no.4 finish
  - Active Infrared touch-free operation
- 2, 5, 10, 15, 20 & 30 second run time
- Sensor range of 1-10 seconds
- Wave-on and off operation
- Anti vandal time 30 seconds, 1, 2, 4 & 8 minutes
- Automatic purge ON/OFF
- Purge run time of 30 seconds, 1, 2, 4 & 8 minutes
- Lock outs OFF, 4, 6, 8 & 10 ops
- Sits flush within wall





#### **Front View**



**End View** 

#### **Specifications:**

Construction: 316 grade stainless steel construction, No.4

finish


Gross Weight: 0.2kg

Operation: Active Infrared touch-free, wave on & off

operation

Unit Fixing: ø27mm drill hole required for wall mounting of

Model No.	L x Dia (mm)
SPPL.SE.PTS.RI	63 x Ø50







# Tactile Switch

## Model: SPPL.SE.T.RI

SPPL = Stoddart Plumbing Product

SE = Safe Ensuite
T = Tactile Switch
RI = Red Insert

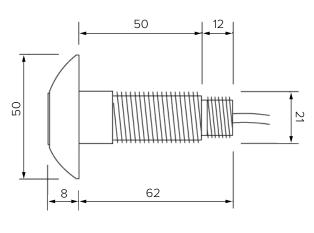
eg.: for specification and ordering quote

Code: SPPL.SE.TS.RI

#### Features and Benefits:

- 316 grade stainless steel construction with no.4 finish
- Tactile switch operation
- 3m long cable
- Red insert
- Compatible with a range of Stoddart products including, flush valves, wash basins and more





**End View** 

## Specifications:

Construction: 316 grade stainless steel construction, No.4

finish

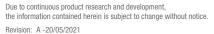
Gross Weight: 0.2kg
Thread Diameter: ø21mm BSP

Operation: Tactile Switch

Unit Fixing: ø22mm drill hole required for wall mounting of

unit. Cable length of 3m.

Model No.	L x Dia (mm)
SPPL.SE.TS.RI	70 x Ø50







# Tactile Switch

## Model: SPPL.SE.T.BI

SPPL = Stoddart Plumbing Product

SE = Safe Ensuite
T = Tactile Switch
BI = Blue Insert

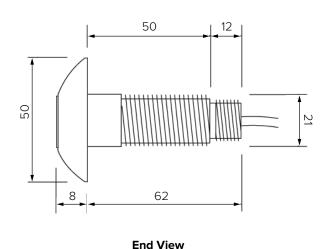
eg.: for specification and ordering quote

Code: SPPL.SE.TS.BI

#### Features and Benefits:

- 316 grade stainless steel construction with no.4 finish
  - Tactile switch operation
- 3m long cable
- Blue insert
- Compatible with a range of Stoddart products including, flush valves, wash basins and more





## Specifications:

Construction: 316 grade stainless steel construction, No.4

finish

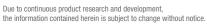
Gross Weight: 0.2kg

Thread Diameter: ø21mm BSP
Operation: Tactile Switch

Unit Fixing: ø22mm drill hole required for wall mounting of

unit. Cable length of 3m.

Model No.	L x Dia (mm)
SPPL.SE.TS.BI	70 x Ø50







# Programmable Tap Sensor - Wall Mounted

#### Model: SPPL.SE.PTS.BI

SPPL = Stoddart Plumbing Product

SE = Safe Ensuite

PSS = Programmable Tap Sensor


BI = Blue Insert

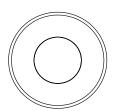
eg.: for specification and ordering quote

Code: SPPL.SE.PTS.BI

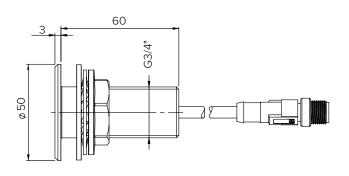
#### Features and Benefits:

- 316 grade stainless steel construction with no.4 finish
- Active Infrared touch-free operation
- 2, 5, 10, 15, 20 & 30 second run time
- Sensor range of 1-10 seconds
- Wave-on and off operation
- Anti vandal time 30 seconds, 1, 2, 4 & 8 minutes
- Automatic purge ON/OFF
- Purge run time of 30 seconds, 1, 2, 4 & 8 minutes
- Lock outs OFF, 4, 6, 8 & 10 ops
- Sits flush within wall





**Front View** 



**End View** 

#### **Specifications:**

Construction: 316 grade stainless steel construction, No.4

finish


Gross Weight: 0.2kg

Operation: Active Infrared touch-free, wave on & off

operation

Unit Fixing: ø27mm drill hole required for wall mounting of

Model No.	L x Dia (mm)
SPPL.SE.PTS.BI	63 x Ø50







# Anti-Vandal Wave-on Sensor - Wall Mounted

#### Model: SPPL.SE.S.RI.VR

SPPL = Stoddart Plumbing Product

SE = Safe Ensuite
S = Sensor
RI = Red Insert
VR = Vandal Resistant

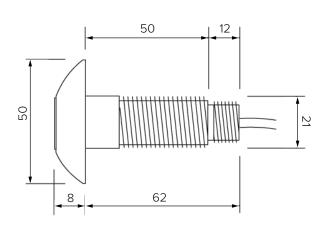
eg.: for specification and ordering quote

Code: SPPL.SE.S.RI.VR

## Features and Benefits:

- · Anti-vandal wave-on sensor with red insert
- Durable chrome brass construction with a polished finish
- Red indication insert
- Active infrared touch-free operation
- Adjustable settings used with control box
- 3m long cable
- Sits flush within wall
- Compatible with a range of Stoddart plumbing products including WC flush valve control system and tap control system





**End View** 

# Specifications:

Construction: Polished Chrome Brass


Gross Weight: 0.2kg

Operation: Active Infrared touch-free, operation with

adjustable settings dictated by control box used

Unit Fixing: ø22mm drill hole required for wall mounting of unit. ø21 thread diameter and 3m long cable

Model No.	L x Dia (mm)
SPPL.SE.S.RI.VR	70 x Ø50







# Anti-Vandal Wave-on Sensor - Wall Mounted

#### Model: SPPL.SE.S.BI.VR

SPPL = Stoddart Plumbing Product

SE = Safe Ensuite
S = Sensor
BI = Blue Insert
VR = Vandal Resistant

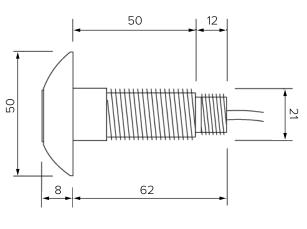
eg.: for specification and ordering quote

Code: SPPL.SE.S.BI.VR

## Features and Benefits:

- Anti-vandal wave-on sensor with red insert
- Durable chrome brass construction with a polished finish
- Blue indication insert
- A.I.R active infrared touch-free operation
- Adjustable settings used with control box
- 3m cable length
- Sits flush within wall
- Compatible with a range of Stoddart plumbing products including WC flush valve control system and tap control system





**End View** 

## **Specifications:**

Construction: Polished Chrome Brass


Gross Weight: 0.2kg

Operation: Active Infrared touch-free, operation with

adjustable settings dictated by control box used

Unit Fixing: ø22mm drill hole required for wall mounting of unit. ø21 thread diameter and 3m long cable

Model No.	L x Dia (mm)
SPPL.SE.S.BI.VR	70 × Ø50







# Page Intentionally Left Blank

















STODDART
PLUMBING PRODUCTS











AMERICAN & RANGE







TOWN&PARK



Brisbane

Sydney

Melbourne

Perth

Adelaide

1300 79 1954 www.stoddart.com.au

Auckland

0800 79 1954 www.stoddart.co.nz

Manufactured or Imported & distributed exclusively by:

















