MOVAIR

MTE5WLT

Dynamic Combi Oven - Electric, Left Hand, 5 x 1/1 GN

Product Information

- · Highly efficient instant steam injection oven
- · Crosswise (left to right tray configuration) for shorter depth
- · Controlled humidity in the cooking chamber
- Large 7" innovative touch screen interface
- One Touch function for easy, icon controlled cooking
- Over 120 pre-set cooking programs, 1,000+ additional programs - 9 phase memory available
- Automatic, adaptive cooking, rack control, regeneration, sous vide and smoking programs
- Easy Service function and Recipe tuner as standard
- Dual tray slides (1/1GN or 600x400mm) with 74mm clearance for increased airflow
- 3-speed inverter controlled fan for increased precision, control and reliability
- LED lighting for superior cavity illumination
- · USB connection and core probe
- · Oven cleaning system with liquid, via intergrated dispenser
- All combi ovens are supplied with either Standard or Reverse Osmosis Filtration system
- · 24-month warranty (Terms and conditions apply)



Specifications

 Standard Filter
 MTE5WLT.SF

 Reverse Osmosis
 MTE5WLT.RO

 W x D x H (mm)
 907 x 811 x 670*

*Dimensions do not include water filtration system

Weight 65kg

Capacity $5 \times 1/1 \text{ GN Pans}$

 Total Connected Load
 6.3kW / 15A circuit*

 Electrical Connection
 3Ø + N + E 415VAC / 50Hz L1 = 9.5A / L 2 = 8.3A / L3 = 8.3A

- Convertible to: 10 + N + E 240VAC / 50Hz

*Circuit required to be determined at installation by a qualified electrician

 Cold Water Connection
 3/4 BSP

 300-350 kpa
 Min 10°C - Max 35°C

Water Quality Requirements Hardness 60-100ppm

Hardness 60-100ppi TDS <100mg/L Cl Chloride <32mg/L

Legend

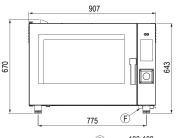
A Electrical Connection

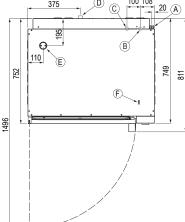
B Steam Generation Water Inlet 3/4" BSP
C Wash System Water Inlet 3/4" BSP


D Drain Connection Ø32mm
 Humidity Vent Ø50mm
 Detergent Line Inlet

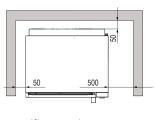
Heat Source: 500mm clearance from an external heat source is required in order to protect the over control components and allow access to the service panel. For clearances under 500mm, it is mandatory for Stoddart heat shields to be fitted while still maintaining a minimum clearance of 300mm to provide access to the service compartment. Failure to adhere to minimum clearances may void the oven warranty or add service costs due to lack of access.

Non-Heat Source: Generally 300mm clearance is required from the control panel side to allow access to the service panel. Any distance under 300mm, may add service costs due to lack of access.









*Clearance requirements
*Drain line must be vente

Revision: B - 07/06/2024 - 03

www.stoddart.com.au

www.stoddart.co.nz





