

Product Information:

- 25mm x 20mm, 1.2mm thick U-shaped stainless steel tray runners with end stops
- 25mm diameter stainless steel tube frames
- 100mm diameter castors, all swivel, 2 with brake
- Designed to suit 400 / 450mm x 600 / 660mm x 25mm deep trays
- Supplied flat packed ready for assembly

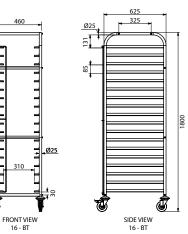


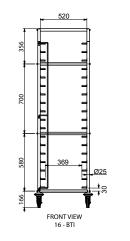


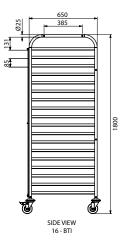
General Drawing:

200

8







Specifications

Product Code	W x D x H (mm)	Unit Weight (Kg)	Load Capacity (Kg)
SS16.BT	460 x 625 x 1800	29	20 per tier
SS16.BTI	520 x 650 x 1800	31	20 per tier

Due to continuous product research and development, the information contained herein is subject to change without notice. Revision: B - 23/08/2024 - 04





