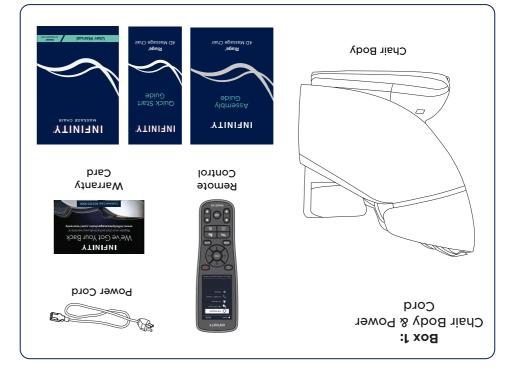


nbwards ΤŢΪ Remove protective covering from the chair. Step 3:

Top of box




603-910-5000. Do not return to the place of purchase. If anything is missing, please contact INFINITY at

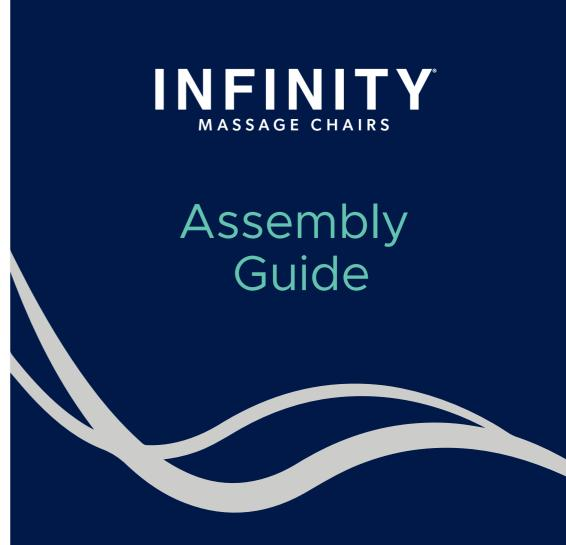
contents to the detail below. Make sure all contents are accounted for. Prior to assembly, carefully unpack all box contents. Check box Step 1:

Alternatively, scan the QR code to go directly to the URL above.

www.infinitymassagechairs.com/assembly-tutorials Before assembling your chair, watch an assembly video at:







Riage® 4D Massage Chair

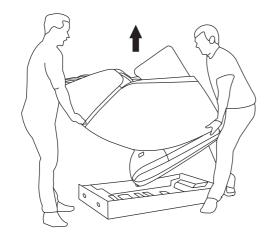


72 Stard Road, Seabrook, NH 03874 (603) 910-5000 www. in finity mass age chairs. comVersion 1.1



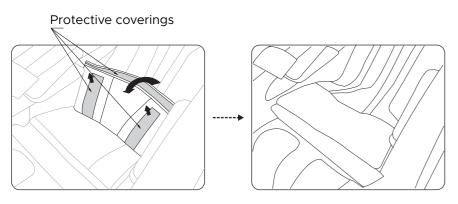
Step 4:

With a partner, lift the chair out of the box.

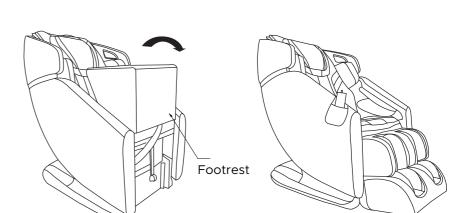


Step 6:

To properly install the seat cushion, remove and discard the 3 protective covers from the velcro on the underside of the seat cushion.

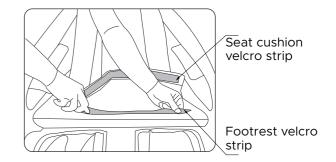


Step 5: Remove the protective covering from the footrest, then lower the footrest into its resting position. Remove the plastic guards.



Step 7:

Place the velcro from the flap on top of the footrest onto the velcro strip on the chair body, then place the seat cushion down, lining up the velcro on the chair body with the seat cushion.



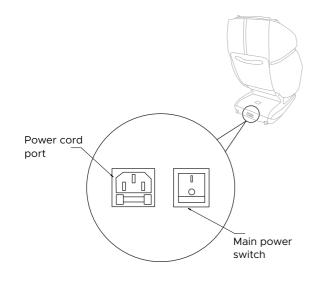
Step 8:

Your remote control should come already attached to the chair body. Remove the plastic wrapping from the remote control and place it in the remote holder located on the right arm of the chair.

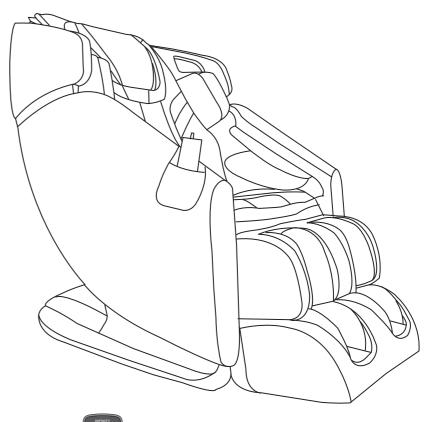


Step 9:

Connect the chairs power cord to a grounded 110V electrical outlet and plug it into the respective port on the back side of the base of the chair. Flip the main power switch on.



Final Check:



remote and select

Review chair for smooth operation. If things are not operating correctly, review all assembly steps. Call Infinity support at 1-603-910-5000 if you $\,$ need live US-based support.

You are done; time for a Massage!



Power on the

a program to start a session.

> Register your product at www.infinitymassagechairs.com/ warranty to ensure it is in our system. This will simplify the warranty process should you ever need it.