# Door Catalogue



# KITCHEN BEDROOM BATHROOM OFFICE

Vinvl Doors

Acrylic Doors

Contemporary Slab Doors

Slidina Doors

Accessories



**Contents**Contents

# **Create** Vinyl Wrapped Range

Create is a range of beautifully designed, bespoke vinyl wrapped doors—made to measure. Create doors are available in any size, in any style, and with a choice of 70 colours.



4|21

# **Create** Kitchens

Discover a wide range of beautiful door styles combined with up-to-the-minute colour palettes.



22 | 23

#### **Create** Storage

Our vast door range will compliment any room in your home.





24|39

#### **Create** Bedrooms

Contemporary and traditiona styles with stunning finishes.



40|43

## **Create** Door Styles & Colours

Choose from our vast range of designs and prepare to be spoilt for choice.



44

#### **Create** Feature Doors

door options offer a stylish and striking look.



45

#### **Create** Accessories

A carefully selected range of accessories to compliment the door collection.



46|49

# **Vision** Acrylic Doors

The superior acrylic, high-gloss and supermatt slab doors. 27 acrylic colours available, plus 3 ultra gloss woodgrains.



50|55

# Milano Veneer & Stone Style Doors

The new Milano range Italian design at its bes



56|59

# **Fusion** Contemporary Slab Doors

Our range of slab-edged doors are manufactured to the highest quality to ensure the perfect finish.



60|63

# **Sliding** Doors

Various door designs and frame options provide a sleek, tailor-made sliding door solution.



64|67

#### Accessories

Essential additions to finish your doors off with the quality, look and feel you desire.



68

### **Customer Care**

#### Informatior

ust a few recommendations nd tips to help you care or vour new doors.

















CAPRI & MERANTI

BESPOKE DOORS - MADE TO MEASURE





Door Style 2: Meranti

Thickness: 22mm

Vintage Marine Wood











# SANTANA

BESPOKE DOORS - MADE TO MEASURE

choose any size, any style, any colour






Fretted Frame Top Only



Odessa Oak



Handle Style: Int 25



Door Catalogue 29





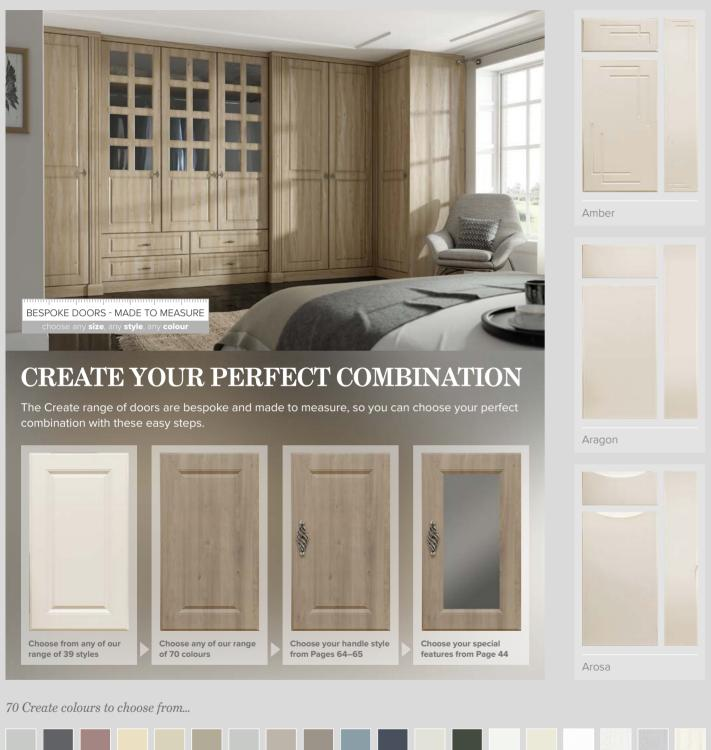




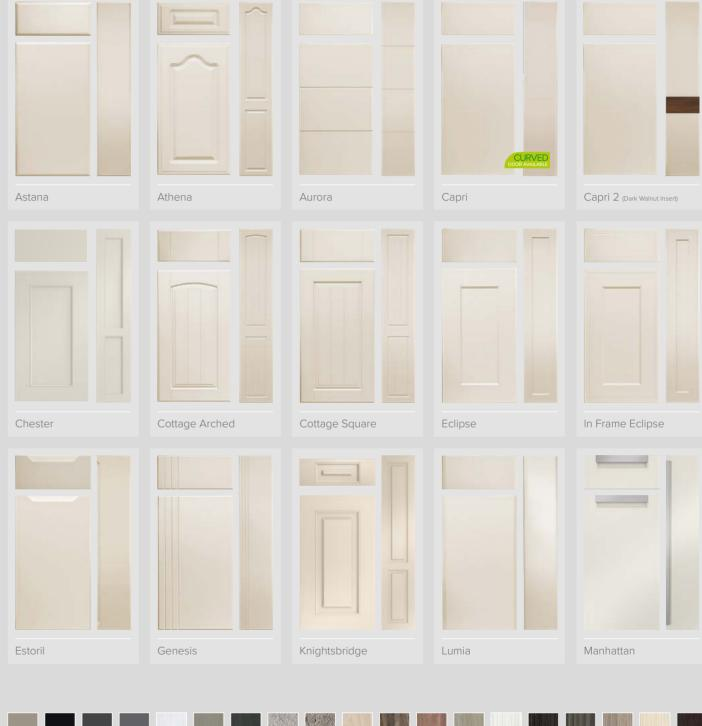




# **Create** Door Styles & Colours



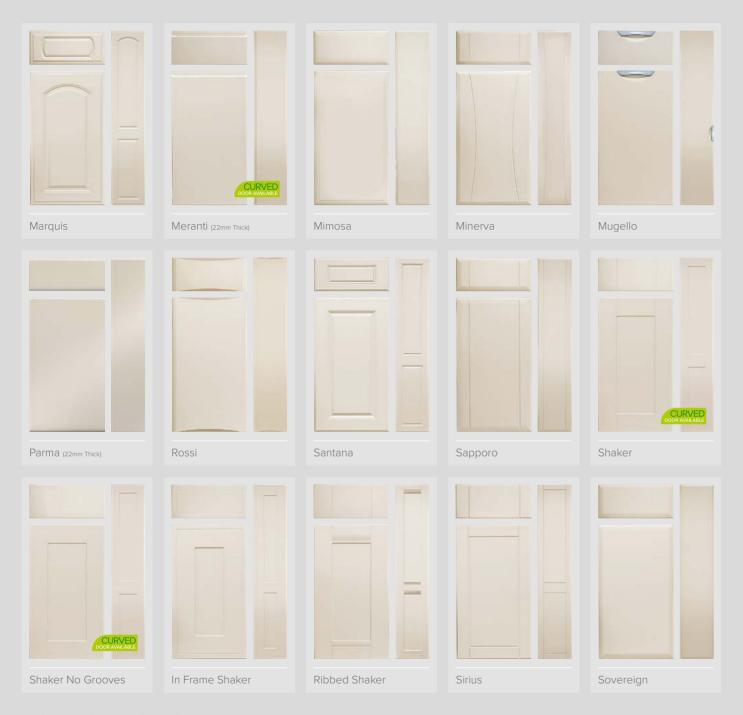


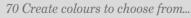


me Grey Black Anthracite Gloss Grey Gloss Grey Gloss Grey Gloss Grey Dark Grey Dark Grey Light Concrete Swiss Elm Gloss Gloss Grey G

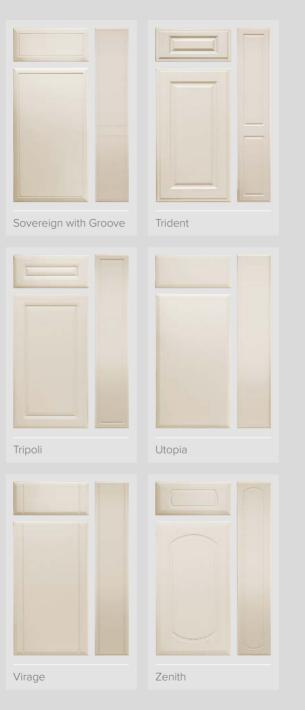
For more accurate colours, visit your showroom

# **Create** Door Styles & Colours













# **Create** Accessories





**Fully Fretted Frame** 



**Designer Door** Square



Angled Door Full







**Five Panel** 

Frame

**Fretted Frame Top Only** 



**Four Panel** Frame



Open Top and **Bottom Frame** 





Open Top Frame Full Open Frame



Modern Cornice




**Modern Pelmet** 

Traditional

Pelmet

Face Fix

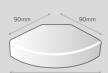
Traditional Cornice



Combination Cornice/Pelmet



Multi-Purpose Rail



Straight

Cornice

Radius Rail



Cornice

Radius Rail Vinyl Finishes available in White Gloss, Cream Gloss, Ivory Gloss, Light Grey Gloss, Cream Smooth, Dakar, Stone Grey, Cashmere, White Text and Cashmere Oak.

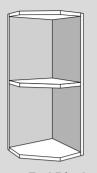
## **Curved Door Accessories**



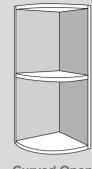
Modern Curved Curved Pelmet/ Cornice



Flexible Plinth



**Open End Display** 



**Curved Open End Display** 



Wine Rack Facia Avaialbale in 8, 12 or 16 Bottle Capacity



**Square Pilaster** 

Arched or Square Single Mirror



**Dressing Stool** 



**Bottle Rack** 60 x 1200mm

**Arched or Square Triple Mirror** 





Bespoke Headboards





**Linear Bath Panel** 



**Shaker Bath Panel** 



#### 30 Vision colours to choose from...




















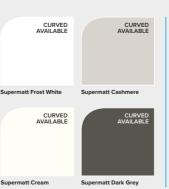






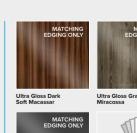


































#### 30 Vision colours to choose from...













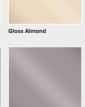











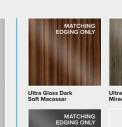




































# Milano Woodgrain

The new Milano walnut veneer style slab doors are available in four natural walnut decors. With matching edges, they create a sleek, contemporary Italian design.



Bleached Milano Walnut



Warm Milano Walnut



Natural Milano Walnut



Dark Milano Walnut

## Milano Stone

New Milano stone style slab doors provide a fantastic stone look within the home.



Concrete Milano Stone



Oxide Milano Stone



# Milano Woodgrain

The new Milano walnut veneer style slab doors are available in four natural walnut decors. With matching edges, they create a sleek, contemporary Italian design.




Bleached Milano Walnut



Warm Milano Walnut



Natural Milano Walnut



Dark Milano Walnut

## Milano Stone

New Milano stone style slab doors provide a fantastic stone look within the home.







Oxide Milano Stone



# Milano Woodgrain

The new Milano walnut veneer style slab doors are available in four natural walnut decors. With matching edges, they create a sleek, contemporary Italian design.



Bleached Milano Walnut



Warm Milano Walnut



Natural Milano Walnut



Dark Milano Walnut

# Milano Stone

New Milano stone style slab doors provide a fantastic stone look within the home.




Concrete Milano Stone



Oxide Milano Stone




#### 49 Fusion colours to choose from...






49 Fusion colours to choose from...







**Handles Handles** 



#### **Brushed Nickel**

Int 32 Hole Centres: 128mm Int 33 Hole Centres: 160mm Int 34 Hole Centres: 256mm Int 35 Hole Centres: 306mm Int 36 Hole Centres: 456mm Int 37 Hole Centres: 632mm Int 38 Hole Centres: 758mm



#### **Polished Chrome**

Int 51 Hole Centres: 96mm Int 52 Hole Centres: 128mm Int 53 Hole Centres: 160mm Int 54 Hole Centres: 224mm Int 55 Hole Centres: 288mm



**Brushed Nickel** 

Int 19 Hole Centres: 160mm Int 20 Hole Centres: 192mm Int 21 Hole Centres: 256mm



#### **Brushed Stainless Steel**

Int 01 Hole Centres: 128mm Int 02 Hole Centres: 160mm Int 03 Hole Centres: 192mm Int 04 Hole Centres: 256mm Int 05 Hole Centres: 320mm Int 06 Hole Centres: 448mm



#### **Stainless Steel**

Int 46 Hole Centres: 128mm Int 47 Hole Centres: 160mm Int 48 Hole Centres: 256mm Int 49 Hole Centres: 356mm Int 50 Hole Centres: 512mm



**Polished Chrome** 

Int 65 Hole Centres: 128mm Int 66 Hole Centres: 160mm Int 67 Hole Centres: 288mm



Stainless Steel

Int 60 Hole Centres: 160mm Int 61 Hole Centres: 192mm Int 62 Hole Centres: 256mm Int 63 Hole Centres: 320mm Int 64 Hole Centres: 409mm



#### **Polished Chrome**

Int 39 Length: 80mm Int 40 Length: 250mm Int 41 Length: 350mm Int 42 Length: 550mm



**Matt Chrome** 

Int 17 Hole Centres: 128mm Int 18 Hole Centres: 160mm



**Polished Chrome** 

Int 26 Hole Centres: 128mm



**Polished Chrome** 

Int 27 32mm



Chrome

Int 28 Hole Centres: 160/192mm Int 285 Hole Centres: 288/320mm



Chrome

Int 29 57mm



**Polished Chrome** 

Int 315 Hole Centres: 76mm



**Polished Chrome** 

Int 316 32mm



Chrome Int 30 76mm



Chrome Int 31 38mm



Matt Nickel

Int 58 Hole Centres: 128mm



Stainless Steel

Int 44 Hole Centres: 128mm



Matt Nickel

Int 68 Hole Centres: 204mm



**Stainless Steel** 

Int 56 Hole Centres: 128mm



Aluminium

Int 45 Hole Centres: 192mm



**Aluminium** 

Int 16 Hole Centres: 192mm



**Matt Nickel** 

Int 84 Hole Centres: 160mm



Pewter

Int 43 Hole Centres: 96mm



Matt Nickel

Int 57 Hole Centres: 128mm

**Brushed Pewter** 

Int 85 Hole Centres: 160/192mm



**Brushed Copper** 

Int 80 Hole Centres: 320mm Int 81 Hole Centres: 160mm



**Brushed Copper** 

Int 82 Hole Centres: 128mm Int 83 Hole Centres: 160mm



Oak Int 07 34mm



**Matt Nickel** Int 12 30mm



**Matt Chrome** 

Int 13 32mm



**Polished Chrome** Int 10 25mm



**Crystal & Polished Chrome** 

Int 11 30mm



**Brushed Nickel** Int 155 32mm



**Crystal & Polished Chrome** 

Int 115 40mm



**Create Mugello Door Set** Handle (Aluminium)

Int 69 Hole Centres: 160mm



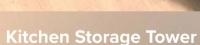
**Brushed Nickel** Int 15 Hole Centres: 64mm



Pewter Int 25 76mm

Storage Accessories Accessorie





Our new kitchen storage tower offers you a quality alternative to wirework pull-out larders with many benefits and significant cost savings.

- Durable scratch resistant finish
- Colour co-ordinated bottoms and back included
- 470mm deep maximising cabinet usage
- Each individual drawer can be loaded to 30kg
- Total loaded weight: 150kg
- Full extension of each drawer for easy access

- Soft closing
- Anthracite finish
- Available in 500, 600 and 800 widths
- Significant cost savings over traditional larder wirework solutions
- Manufactured in Germany
- FIRA tested



# Kitchen Storage


- 470mm Deep maximising cabinet usage
- Each individual drawer can be loaded to 30kg
- Available in two heights: 86mm and 170mm
- Full extension of each drawer for easy access
- Soft closing
- Anthracite finish
- Colour co-ordinated bottoms and backs available
- Modern square rails
- Manufactured in Germany
- FIRA tested



# **Bedroom Storage**

- Modern design in anthracite finish
- Loading up to to 30kg per drawer
- Available in two heights: 86 and 170mm
- 420mm Deep
- Full extension
- Manufactured in Germany FIRA tested

# ested





#### Kitchen Accessories



**Cutlery Trays**To fit Hettich drawers on Page 66

To fit Hettich drawers on Page 6 9194911 500mm 9194913 600mm 9194914 800mm



**Kitchen Corner Solutions** 

Soft closing • Carcase size: 900/1000mm Door opening: 450-500mm • Anti-slip INT-CNRLH Left Hand INT-CNRRH Right Hand



Pop-Up USB & Plug Socket

INT-PLUG

For bedroom, office or kitchen • 3m lead • 3-pin plug attached Easy Installation • 2 x USB sockets • 3 x plug sockets Customer Care Information Sketch Your Room Plan

Integral's door ranges are durable and easy to maintain. However, like most products, they do have limitations in certain applications.

It is our recommendation that all end users are made aware that if **high temperatures** or **excessive water** are present this may cause the edges to peel back, which can result in failure of the product.


#### Areas for particular caution

- If doors are fitted adjacent to ovens, always ensure that they are shielded from heat seepage by using heat protection strips.
  Doors must not be fitted any less than
  750mm above a hob. Contact your supplier if you require more information.
- Never use appliances that generate heat, such as a toaster, directly underneath Integral doors.
- Never allow concentrated steam (e.g. from a kettle) to be released directly underneath Integral doors.
- Never allow Integral doors to become saturated with water.
- For cleaning use a damp cloth and a nonabrasive domestic cleaner, do NOT use bleach.

With the correct care your doors will give you many years of trouble free service. This customer care information does not affect your statutory rights.









Door: Shaker No Grooves | Colour: Porcelain | Handle: Int 31















#### **Integral Surface Designs Ltd**

Units 7–10, 2 Potter Place, West Pimbo, Skelmersdale WN8 9PW

el: 01695 550 882

Fax: 01695 550 472

Email: sales@integralsurfacedesigns.co.uk

www.integralsurfacedesigns.co.uk

Due to the limitations of photography and the print production process, the colours you see in this catalogue may not be a totally accurate reproduction of the actual product. If you would like to see a sample of any product shown, please contact our sales team.