TELEPARA s accordice



KITCHEN & BEDROOM & BATHROOM & OFFICE

Vinyl Doors | Acrylic Doors | Slab Doors | Sliding Doors | Accessories



Contents

CREATE VINYL WRAPPED RANGE

PAGES 4 - 55

SLIDE SLIDING DOORS

PAGES 68 - 71

VISION ACRYLIC DOORS

PAGES 56 - 61

MILANO VENEER & STONE STYLE DOORS

PAGES 62-65

FUSION SLAB DOORS

PAGES 66 - 67

PAGES 72-73

HANDLES

STORAGE & ACCESSORIES

PAGES 74-77

CUSTOMER CARE PAGES 78 Our create doors are beautifully designed, bespoke and made to measure wrapped doors, with the choice of any door style, in any vinyl finish, we are sure you will find the perfect solution to your home.



Create

Create your perfect combination

BESPOKE DOORS - MADE TO MEASURE choose any size, any style, any colour

The Create range of doors are bespoke and made to measure, so you can choose your perfect combination with these easy steps.







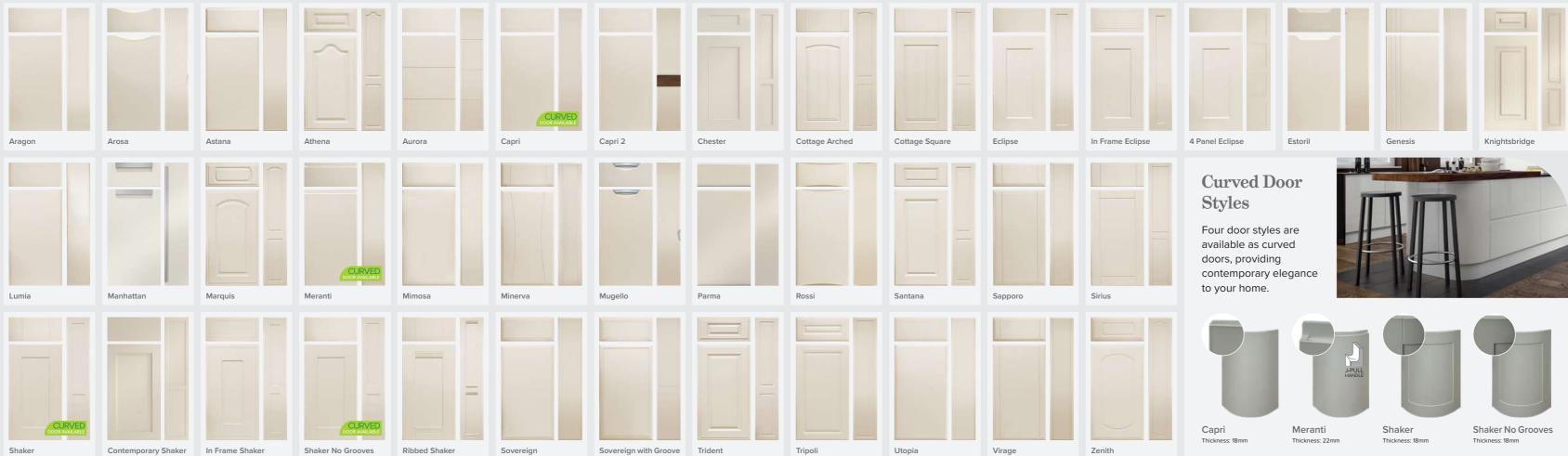







Choose your special features from Page 54-55

Create Door Styles



Create Colours



Please refer to our swatch books and wall charts to choose your colour. These images are for illustration purposes only. Appearances may vary.

Create Colours

CONTEMPORARY SHAKER





Create Colours

MERANTI

Door Style	Colour	Accessories
B	White Gloss See Page 5	Curved Door Flexible Plinth See Page 55
J-PULL HANDLE	Light Grey Gloss See Page 5	
CURVED DOOR AVAILABLE Meranti Thickness: 22mm See Page 4		





CONTEMPORARY SHAKER

BESPOKE DOORS - MADE TO MEASURE





Mesh Doors See Page 54



Create Colours

ESTORIL







SHAKER NO GROOVES

BESPOKE DOORS - MADE TO MEASURE



| Accessories

Curved Door Flexible Plinth Straight Pelmet/Cornice See Page 55





CHESTER

BESPOKE DOORS - MADE TO MEASURE choose any size, any style, any colour



Accessories

Contemporary Cornice

See Page 55





MANHATTAN

Door Style	Colours
	White Smooth See Page 5
	Sonoma Oak Horizontal or vertical grain can be specified on drawers. See Page 5
	Handle Style
Manhattan Thickness: 18mm See Page 4	Manhattan



Create Kitchens

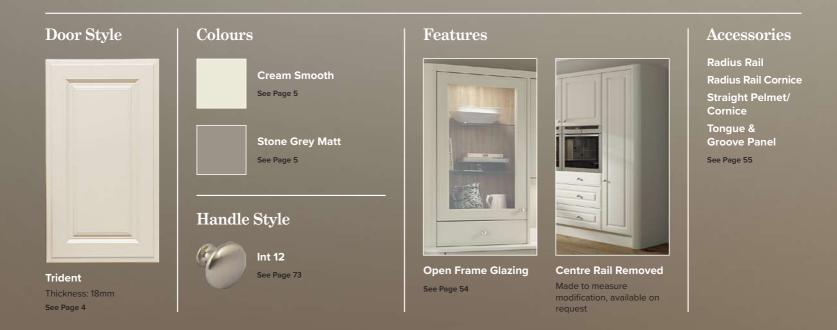
PARMA

Basalt Grey Supermatt
See Page 5
lle Style
See Page 72





TRIDENT





Create Kitchens

CAPRI & MERANTI

BESPOKE DOORS - MADE TO MEASURE

Door Styles

See Page 4



See Page 4

Colour



Vintage Marine Wood Horizontal or vertical grain can be specified on drawers. See Page 5





SHAKER





Create Kitchens

and the second second

CAPRI & ESTORIL

BESPOKE DOORS - MADE TO MEASURE


Door Styles



Colour



Light Concrete Horizontal or vertical grain can be specified on drawers. See Page 5





SHAKER **NO GROOVES**

BESPOKE DOORS - MADE TO MEASURE






Tongue & Groove





FOUR PANEL ECLIPSE

BESPOKE DOORS - MADE TO MEASURE








CHESTER







CONTEMPORARY SHAKER





Create Bedrooms

SANTANA

Do

San

Thick

See P

BESPOKE DOORS - MADE TO MEASURE choose any size, any style, any colour

Accessories

Grooved Pilaster Pilaster Block

See Page 55


Straight Pelmet/Cornice

r Style	Colour
	Light Artwood Horizontal or vertical grain can be specified on drawers. See Page 5
	Made to Measure Modification: Centre Rail Position Available on Request
	Handle Style
1a ss: 18mm ± 4	Int 25 See Page 73

eatures

Fretted Frame Fop Only Glazing See Page 54





FOUR PANEL ECLIPSE

BESPOKE DOORS - MADE TO MEASURE





Bedrooms

SANTANA

BESPOKE DOORS - MADE TO MEASURE



Santana Thickness: 18mm See Page 4



Colour

Swiss Elm Dark Horizontal or vertical grain can be specified on drawers.

Made to Measure Modification: **Centre Rail Position**

Available on Request

Handle Style



Features



Open Top Frame See Page 54

Accessories

Straight Pilaster **Pilaster Block Traditional Cornice Bespoke Headboard** See Page 55



Create Bedrooms

SHAKER NO GROOVES

BESPOKE DOORS - MADE TO MEASURE



Door Style	Colour	Features
	Basalt Grey Supermatt See Page 5	EF
	Made to Measure Modification: Centre Rail Removed Available on Request	
	Handle Style	
Shaker No Grooves Thickness: 18mm See Page 4	Int 46 See Page 72	Full Open Frame



Create Bedrooms

ASTANA


BESPOKE DOORS - MADE TO MEASURE choose any size, any style, any colour

Colour	Fea
Driftwood Horizontal or vertical grain can be specified on drawers. See Page 5	
Handle Style	
See Page 73	
	Angle See Pag
	Driftwood Horizontal or vertical grain can be specified on drawers. See Page 5 Handle Style

Features



Angled Door Full
See Page 54



Bedrooms

TRIDENT

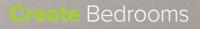
BESPOKE DOORS - MADE TO MEASURE choose any **size**, any **style**, any **colour**



Accessories

Straight Pelmet/Cornice **Radius Rail Cornice Radius Rail** See Page 55



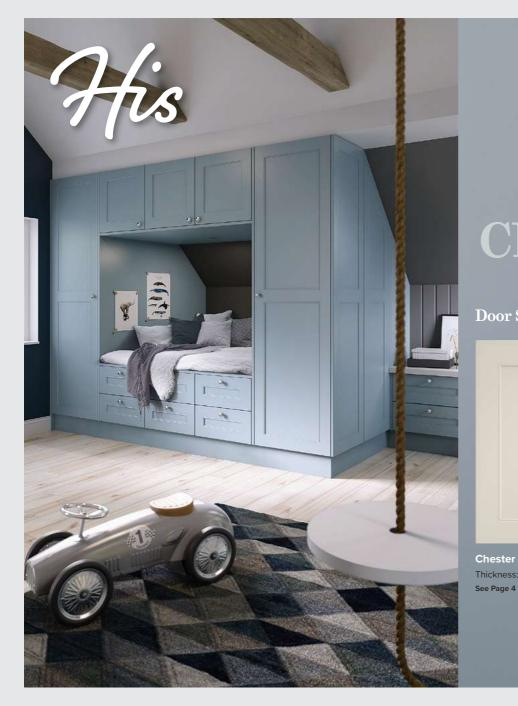


SHAKER

BESPOKE DOORS - MADE TO MEASURE







Bedrooms

BESPOKE DOORS - MADE TO MEASURE ose any **size**, any **style**, any **colour**

CHESTER

oor Style	Colour
	Denim See Page 5
	Handle Style Int 155 See Page 7
h ester ickness: 18mm	

Features

im Matt age 5

age 73



Angled Door Full See Page 54

Centre Rail Repositioned Made to measure modification, available on request

Create Bedrooms

BESPOKE DOORS - MADE TO MEASURE choose any **size**, any **style**, any **colour**

Features

CHESTER





Chester Thickness: 18mm See Page 4



Dusky Pink Supermatt See Page 5

Handle Style

Colour



See Page 73




See Page 54

Centre Rail Removed Made to measure modification, available on request



Create Feature Doors



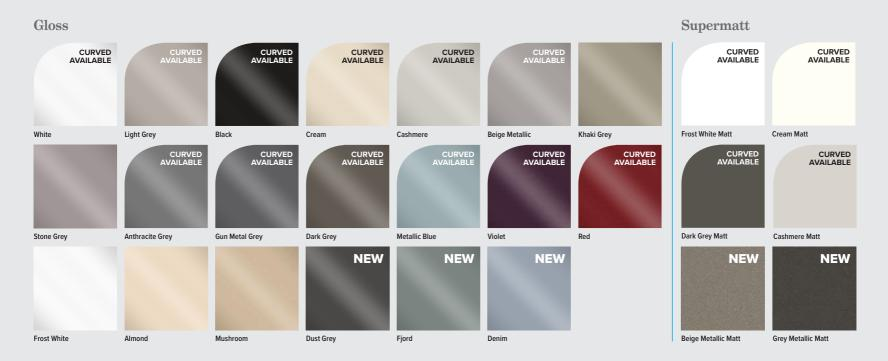


Vision Acrylic Doors

Vision is our modern and sleek acrylic, high-gloss and supermatt slab door range.

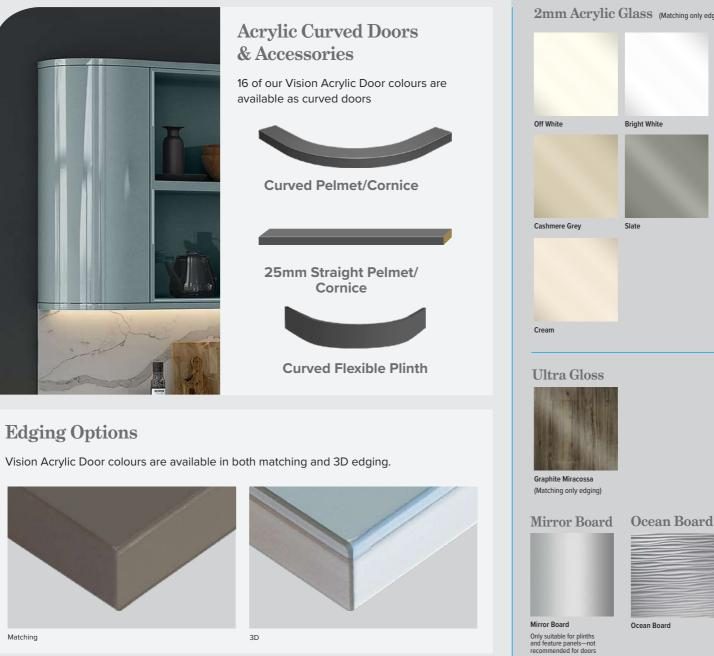
34 acrylic colours are available.

Curved doors are also available in 16 decors.



Vision Colours

Vision Colours



2mm Acrylic Glass (Matching only edging)



GLOSS ACRYLIC



See Page 57

Accessories

Flexible Plinth Straight Pelmet/Cornice

See Page 57





SUPERMATT ACRYLIC



Frost White Matt

Dark Grey Matt See Page 56

Features



Curved Doors
See Page 57

Accessories

Flexible Plinth Straight Pelmet/Cornice

See Page 57



Milano Veneer & Stone Style Doors

The new Milano range is Italian design at its best. The innovative design and textures create veneer and stone style doors that far outweigh any melamine door products previously available in the UK market.



Milano Colours

Woodgrain

The new Milano walnut veneer style slab doors are available in four natural walnut decors. With matching edges, they create a sleek, contemporary Italian design.



Bleached Milano Walnut



Natural Milano Walnut



Warm Milano Walnut



Dark Milano Walnut

Stone

New Milano stone style slab doors provide a fantastic stone look within the home.



Concrete Milano Stone



Oxide Milano Stone

Milano kitchens


MILANO STONE

Colour



Island Units Oxide Milano Stone See Page 63

Wall Units Create Estoril: Dusky Pink Supermatt See Page 4 & 5



Fusion Slab Doors

Our cost effective range of slab-edged doors are manufactured to the highest quality to ensure the perfect finish in a price sensitive environment.



Fusion Colours

Plain										
White Textured	White Smooth	Cream	lvory	Mussel Ca	ashmere Li	ght Grey	Aluminium	Stone Grey	Graphite B	lack
Painted O	ak Effect									
White	Creme	Mussel	Cashmere	Light Grey St	one Grey SI	ate Grey	Cobalt Grey	Dusk Blue	Petrol N	avy Blue
Mirror Glo	DSS			Wood Grai	ns					
Snow White	lvory	Cool Grey	Cashmere	White Craft Oak	Grey Craft Oak	Gold Craft Oak	Oyster Urban Oa	k Vintage marine wo	od Light Artwood	Dark Artwood
Macchiato	Slate Grey	Anthracite	Black	Elegance Endgrain Oak	Maple	Opera Walnut	Mangfall Beech	Windsor Oak	Oregon Oak	Gold Odessa Oak
	and the second									
Satin	Latte	Cobalt Grey	London Oak Silver	Sonoma Oak	White North Wood	Black North Woo	d Lissa Oak	Tiepolo Walnut	Westminster Oak	Grey Sonoma Oak
Fantasy										

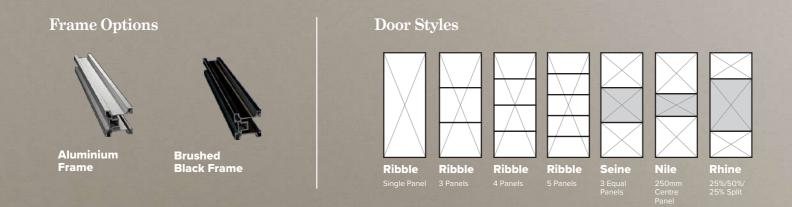
Fantasy Light Atelier Fantasy Dark Atelier

67

Slide Sliding doors

SLIDING DOORS


Our range of sliding doors are manufactured in our own state of the art factory. With years of expertise, we ensure that all products are of the very highest quality.




Board options

You can choose from a wide range of board options from the Vision, Milano and Fusion ranges (Pages 56 - 67) Glass and mirror options are available from our Reflect options below.

Reflect: 10 mirror/glass colours to choose from...

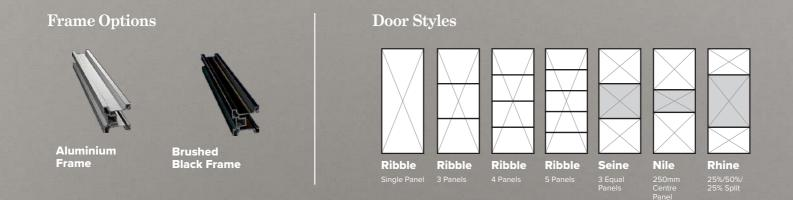




Slide Sliding doors

SLIDING DOORS

Our range of sliding doors are manufactured in our own state of the art factory. With years of expertise, we ensure that all products are of the very highest quality.




Board options

You can choose from a wide range of board options from the Vision, Milano and Fusion ranges (Pages 56 - 67) Glass and mirror options are available from our Reflect options below.

Reflect: 10 mirror/glass colours to choose from...





Handles



Brushed Nickel

Int 32 Hole Centres: 128mm Int 33 Hole Centres: 160mm Int 34 Hole Centres: 256mm Int 35 Hole Centres: 306mm Int 36 Hole Centres: 456mm Int 37 Hole Centres: 632mm Int 38 Hole Centres: 758mm



Polished Chrome

 Int 51
 Hole Centres: 96mm

 Int 52
 Hole Centres: 128mm

 Int 53
 Hole Centres: 160mm

 Int 54
 Hole Centres: 224mm

 Int 55
 Hole Centres: 288mm



Matt Chrome Int 17 Hole Centres: 128mm Int 18 Hole Centres: 160mm



Matt Nickel
Int 58 Hole Centres: 128mm



Stainless Steel Int 44 Hole Centres: 128mm



Matt Nickel
Int 68 Hole Centres: 204mm



Brushed Stainless Steel

 Int 01
 Hole Centres: 128mm

 Int 02
 Hole Centres: 160mm

 Int 03
 Hole Centres: 192mm

 Int 04
 Hole Centres: 256mm

 Int 05
 Hole Centres: 320mm

 Int 06
 Hole Centres: 448mm



Int 39 Length: 80mm Int 40 Length: 250mm Int 41 Length: 350mm Int 42 Length: 550mm



Knurled Black Int 92 Hole Centres: 160mm Int 93 Hole Centres: 256mm



Stainless Steel Int 56 Hole Centres: 128mm



Aluminium Int 45 Hole Centres: 192mm



Aluminium Int 16 Hole Centres: 192mm



Stainless Steel

Int 60 Hole Centres: 160mm Int 61 Hole Centres: 192mm Int 62 Hole Centres: 256mm Int 63 Hole Centres: 320mm Int 64 Hole Centres: 409mm



Brushed Nickel Int 19 Hole Centres: 160mm Int 20 Hole Centres: 192mm Int 21 Hole Centres: 256mm



Knurled Black & Copper Int 94 Hole Centres: 160mm Int 95 Hole Centres: 256mm



Matt Nickel Int 84 Hole Centres: 160mm



Pewter Int 43 Hole Centres: 96mm



Brushed Copper Int 80 Hole Centres: 320mm Int 81 Hole Centres: 160mm



Stainless Steel

 Int 46
 Hole Centres: 128mm

 Int 47
 Hole Centres: 160mm

 Int 48
 Hole Centres: 256mm

 Int 49
 Hole Centres: 356mm

 Int 50
 Hole Centres: 512mm



Polished Chrome Int 65 Hole Centres: 128mm Int 66 Hole Centres: 160mm Int 67 Hole Centres: 288mm



Knurled Steel Int 96 Hole Centres: 160mm Int 97 Hole Centres: 256mm



Matt Nickel Int 57 Hole Centres: 128mm



Brushed Pewter Int 85 Hole Centres: 160/192mm



Brushed Copper Int 82 Hole Centres: 128mm Int 83 Hole Centres: 160mm



Storage



Safe Drawer to Suit (600mm unit)

Cabinet Width	Dimensions (Adjustable Width)	Code
600mm	564–614 x 400 x 150mm	INT-SAFE





Jewellery Tray

Cabinet Width	Dimensions (Adjustable Width)	Code
600mm	564–614 x 475 x 80mm	INT-JT6
800mm	764–814 x 475 x 80mm	INT-JT8
900mm	864–914 x 475 x 80mm	INT-JT9





Robe Basket

Cabinet Width	Dimensions (Adjustable Width)	Code
600mm	564–614 x 475 x 100mm	INT-RBSK6
800mm	764–814 x 475 x 100mm	INT-RBSK8
900mm	864–914 x 475 x 100mm	INT-RBSK9





Trouser Basket

Cabinet Width	Dimensions (Adjustable Width)	Code
800mm	764–814 x 475 x 200mm	INT-TBSK8
900mm	864–914 x 475 x 200mm	INT-TBSK9





Shoe Rack

Cabinet Width	Dimensions (Adjustable Width)	Code
600mm	564–614 x 475 x 180mm	INT-SHR6
800mm	764–814 x 475 x 180mm	INT-SHR8
900mm	864–914 x 475 x 180mm	INT-SHR9



Storage



Kitchen Storage Tower

alternative to wirework pull-

- **Durable scratch** resistant finish
- Colour co-ordinated bottoms and back included
- 470mm deep maximising cabinet usage
- Each individual drawer can be loaded to 30kg
- Total loaded weight: 150kg

- Full extension of each drawer for easy access
- Soft closing
- Anthracite finish
- Available in 500, 600 and 800 widths
- Significant cost savings over traditional larder wirework solutions
- Manufactured in Germany
- **FIRA** tested

Full extension

Germany

FIRA tested

Manufactured in

Bedroom Storage

- Modern design in anthracite finish
- Loading up to to
- Available in two heights: 86 and



Kitchen Storage

- 470mm Deep maximising cabinet usage
- Each individual drawer can be loaded to 30kg
- Available in two heights: 86mm
- Full extension of each drawer for easy access
- Soft closing
- Anthracite finish
- Colour coordinated bottoms and backs available

rails Manufactured in Germany

Modern square

- **FIRA** tested
- and 170mm

- 30kg per drawer
 - 170mm
 - 420mm Deep



Accessories



Customer Care Information

All our door ranges are durable and easy to maintain.

However, like most products, they do have limitations in certain applications.

It is our recommendation that all end users are made aware that if **high temperatures** or **excessive water** are present this may cause the edges to peel back, which can result in failure of the product.

Areas for particular caution

- If doors are fitted adjacent to ovens, always ensure that they are shielded from heat seepage by using heat protection strips. Doors must not be fitted any less than 750mm above a hob. Contact your supplier if you require more information.
- Never use appliances that generate heat, such as a toaster, directly underneath Integral doors.
- Never allow concentrated steam (e.g. from a kettle) to be released directly underneath Integral doors.
- Never allow Integral doors to become saturated with water.
- For cleaning use a damp cloth and a non-abrasive domestic cleaner, do NOT use bleach.


With the correct care your doors will give you many years of trouble free service. This customer care information does not affect your statutory rights.













Integral Surface Designs Ltd Units 7-10, 2 Potter Place, West Pimbo, Skelmersdale WN8 9PW

Tel: 01695 550 882 Fax: 01695 550 472

Email: sales@integralsurfacedesigns.co.uk

www.integralsurfacedesigns.co.uk

integralvision 🖘

integralmilano 🖘

integral fusion 🖘

integralplas 🖘

integralslide 🍣

integralaccessories ⁽²⁾