
LEX32 Order Form

Date	Quote No.
AVFI Sales REP	Customer No.
Customer Signature	AVFI No

To generate your order form, please refer to the information provided below to insert the alphabetic and/or numeric code in the respective category boxes. Please note that without this filled out Order Form, your purchase **cannot** be processed.

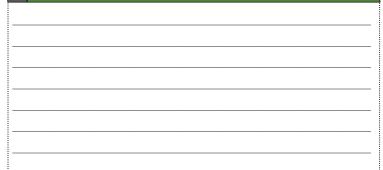
1	2	3							4 Custom		
Product Model	Finish	Chargeable Accessories (One Code Per Box)							Cutouts		
LEX32											



3 Chargeable Accessories (Check all that apply)						
Code OU	No Accessories					
Code D1	MIC-18 MX418 S/C MicrophoneQty					
Code D2	LIGHT-18 Gooseneck LightQty					
Code D3	FM3 Timer/ClockQty					
Code E1	PB 6 Outlet Power BarQty					
Code E3	CUB3 Round Cable WellQty					
Code E4	SF-PB3 3 Outlet Power BarQty					
Code E7	PC-PATCH Power-Data ModuleQty					
Code <mark>EA</mark>	CUB4S Silver Power PanelQty					
Code EB	CUB4B Black Power PanelQty					
Code Q1	LEV4A4X 4x Levelers for Non-Mobile ApplicationsQty					
	Code O0 Code D1 Code D2 Code D3 Code E1 Code E3 Code E4 Code E7 Code EA Code EB					

* Cutout Required (Extra Charges will apply)

Comments (Please use this section to provide additional information)

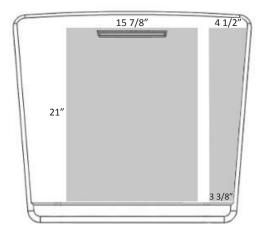


2 Choose Product Finish



4 Custom Cutout Option (Extra charges will apply)

Please indicate custom cutout location on the drawing below



Code CO No Custom Cutout

Code CC Custom Cutout (Specify on Cutout Area Above)

Cutout Area

Notes

CAD Drawings/Symbols

CAD drawings are available by request at sales@vegroup.net

Custom Cutouts

Estimated lead time within 20 business days from receipt of P.O. and signed drawings. Customizations

Modifications to design such as shape and/or size variations have to be quoted on a per case basis and are applicable for quantities of 10+ only.