

Flat and Tilt Universal Wall Mounts

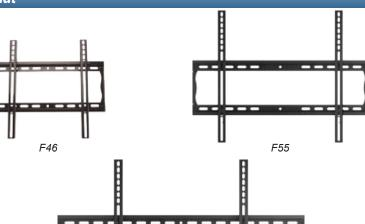
For 26" to 65"+ LCD, LED and Plasma TVs

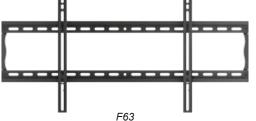


Flat

T63

T80





	Model	TV Sizes	Max Mounting Pattern (WxH)	Load Rating
	F46	26"-46"	452x401mm	150lb
	F55	32"-55"	660x501mm	200lb
	F63	37"-63"	838x501mm	200lb
	T:14			



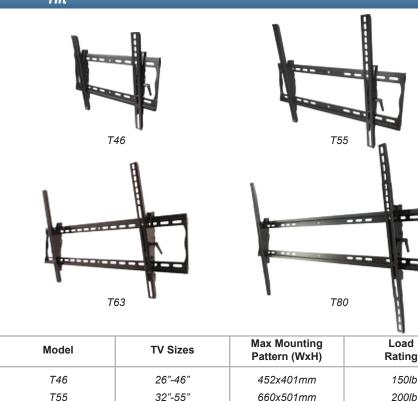
U





Kickstand for easy cord installation

Lock and key system available on tilting mounts



37"-63"

46"-65"+

838x501mm

1105x760mm

200lb

250lb

Installation

Quick, easy, and efficient installation. Flexible, open wall plate design with a kickstand for simple cable routing and lateral shift for easy positioning. Places display on flat models 1.2" and tilt models 2.2" from wall. Optional lock and key security system is available for tilt models.

Installation Surfaces

Double or triple wood stud structures, depending on model. Also mounts to structural concrete and cinder block surfaces. For metal stud installation, use Crimson HT toggle bolt hardware.

Tilt

Pre-tentioned tilt mechanism with ratcheting handle benefits bottom-heavy displays.

VESA Compatible Universal Design

Series covers all VESA patterns to 1100x700mm. Maximum universal mounting pattern 1105x760mm.

Construction

Fabricated from high-grade cold rolled steel with durable epoxy powder coat finish. Includes a complete array of high-grade fasterners, in a pre-sorted hardware pack for easy selection. UL Listed.



205 Westwood Ave, Long Branch, NJ 07740 Phone: 866-94 BOARDS (26273) / (732)-222-1511 Fax: (732)-222-7088 | E-mail: sales@touchboards.com