FLIR Thermal Imaging Cameras for Predictive Maintenance





Your Vision Is About to Go Thermal

FLIR thermal imaging cameras let you see amazing things that your eyes alone can't, taking you beyond the visible spectrum into the infrared world of hot and cold. With the power to detect and visualize heat issues, a FLIR can show you where potential trouble is brewing. By using a thermal imager to help you find hidden problems early, you have a chance to get them fixed before they cause "self-evident" damage, waste more energy, hurt someone, or shut things down.







Which Camera is Right for You?

Whether you're new to infrared inspections or already a Level III thermographer, a variety of important factors will figure into your thermal camera decision: how often you use the camera, what you're inspecting, the angles you're shooting from, target size, high temperatures, distance, and other considerations. That's why we've created this guide to help you determine the right fit for your application, budget, and the way you like to work.

For example, many utilities prefer our T640 because the camera's rotating lens system makes it comfortable to aim up at overhead components – significant when doing a full day of intensive substation inspections. 640 resolution and interchangeable lenses make detecting distant, small targets easier for them, too. Those same companies may also outfit crews with handy E4 or E6 cameras for quick scans and safety checks before entering underground vaults or using a disconnect stick.

Obviously, different requirements mean one thermal imager may or may not fit all. So, along with this guide, we encourage you to consult with your FLIR dealer or representative who will gladly help you hone your decision.





MSX: A Bold New Form of Thermal Imaging

If you plan to share saved images with customers or coworkers, a thermal image alone isn't always enough to help them understand what they're seeing. That's why FLIR developed MSX® Multi-Spectral Dynamic Imaging to bring together the best of both spectrums in a striking, innovative way. Now onboard the full line of new FLIR E-Series and T-Series cameras, MSX instantaneously generates a definitive, all-in-one thermal picture that easily orients you to the location of the problem as soon you see it on the screen or in a report. No more guesswork or messing around with extra photos.

Why You Need MSX

Key details apparent to the naked eye like numbers, labels, signage, and structural features can get lost in a regular thermal image, often requiring a separate digital photo to reference the location of the temperature issue you've found. Thermal imagers of the past have featured ways to blend or insert a portion of a thermal image into a visible light picture. But these modes have only provided a partial solution and typically take extra time to dial in and interpret. They also tend to limit or obscure the thermal view of the scene.

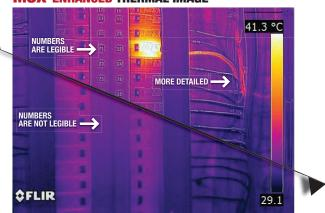
What Makes It Unique

MSX is completely different. Using FLIR's patented algorithm, MSX extracts the high-contrast highlights from the built-in visible camera's image and then virtually etches the skeletonized details onto the entire corresponding FLIR infrared image in real time, enhancing the clarity and maintaining the integrity across the whole frame instead of compromising it. The result: totally recognizable thermal video and snapshots integrated with all the texture, depth and definition you need to isolate the problem in one simple picture.

MSX Marks the Spot

Whether it's in person, on a smartphone, or delivered in a report, stunning and convincing MSX images give you an extra edge to help you tell a much better story, get a faster yes for repairs, save customers and companies money, and look like a hero in their eyes.


MSX ENHANCED THERMAL IMAGE




THERMAL IMAGE











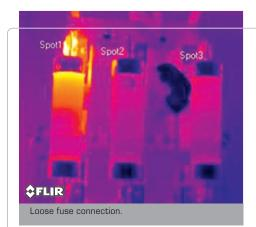




Thermal Imaging for Predictive Maintenance


The most effective tools for predictive maintenance applications, FLIR infrared cameras give you the amazing ability to see what other diagnostic instruments miss. Keep your facility operating at peak performance, avoid expensive equipment failures, improve safety, and prevent loss of production capacity.

Use FLIR thermal imaging to find hidden problems before they turn into serious trouble.



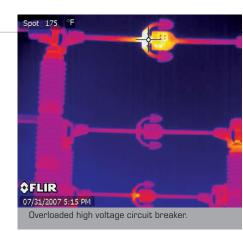
Electrical

Find hidden problems quickly, make timely repairs, prevent unscheduled shutdowns, and improve plant safety.

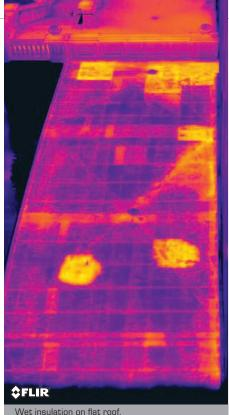


Mechanical

Discover overheated bearings, linkages, and other components before they can interrupt your operations or create safety hazards.



Scan large areas and hundreds of connections quickly and efficiently to prevent unexpected service outages and lost revenues.



Find compromised roofing areas at your facility, and repair it before problems quickly become a safety hazard or require replacing the entire structure.



Building Diagnostics

Even small areas of moisture intrusion can be easy to spot with an infrared camera. Locate and repair hidden water damage before a trickle turns into a flood.





Energy Loss

Discover missing insulation, faulty HVAC systems, and other issues that waste energy and lots of money.

E4 thru E8 for occasional IR inspections and reports Utility troublemen, HVAC pros, and facility maintenance

- Perfect for quick scans and safety checks
- Far more effective than IR temp guns
- Rugged and affordable enough for everyone



E40 thru E60 for more frequent inspections and reports

Plant maintenance, electricians, & facility

- Higher temperature ranges & extra sensitivity
- Interchangeable telephoto & wide angle lenses
- FLIR Wi-Fi app & touchscreen efficiency



T420 thru T640 for intensive inspection schedules and fast reporting Substation & solar farm surveys, roofing companies and RCM programs

- Ergonomic and hi-res for hero shots from any angle
- Long-range imaging of small, high-temp targets
- Feature-rich performance





Introducing the FLIR E4, E5, E6 and E8

Visible, and MSX Imaging

Now every technician can afford to keep an E-Series camera handy for quick equipment scans and safety checks. Easier to use than an iPhone, FLIR's newest line of economical thermal imagers offers everything you need for on-the-spot thermal inspections. These are invaluable tools that can help you clearly see and find hidden electrical and mechanical overheating in time to stop problems from turning into serious, expensive trouble. With an E4, E5, E6 or E8, you'll become a well-armed preventive action hero.

Excellent 3" Color LCD Shows the Whole MSX Scene

Focus-free IR and Visible
Camera for Point-andShoot Simplicity

Protective Lens Cover
Slides Open Easily

Trigger Captures
Radiometric JPEG Images

Ruggedness You Can Trust
Withstands 2 Meter Drop

Quick Button Access to Measurement, Parameter, and Imaging Tools




What New E4, E5, E6 & E8 Cameras Offer

- MSX Recognize problem locations instantly when you see thermal images enhanced with visible camera details such as numbers, signage, labels, and other identifiable features.
- IR Resolutions to Fit Your Application Choose from the E4's 4800 pixel resolution all the way up to the impressive 320 x 240 thermal imagery of the E8.
- Reliable Results FLIR's outstanding thermal accuracy (within 2% or +/- 2°C) and broad measurement range (-4°F to 482°F) for results you can count on.
- Fully Radiometric Images Stores hundreds of thermal, MSX and visible image JPEGs with all temperature data intact ready to download to your Mac or PC.
- Compact Design Light at about 20 ounces (575g) for easy one-handed operation yet tough enough to stow with the rest of your tools.



E6 and E8 meet RESNET standard



Reporting Software Included



USB Output for Fast Image Downloads






The New FLIR E40, E50 and E60

at Keeps Getting Better

If you're a busy electrician, plant maintenance engineer, or facilities technician who performs frequent thermal inspections, you need to work efficiently to cover your checklist and be able to share images and detailed reports of your findings immediately. FLIR's latest E40, E50 and E60 cameras with MSX can help you do just that, providing an excellent, new array of imaging, communication, and productivity tools to make your job a whole lot easier.



Connect to Smartphones and Tablets with FLIR Tools Mobile for Apple® and Android™ to Stream Video and Import, Process, and Share Images Fast



Large 3.5" Touchscreen Puts Thermal Details at Your Fingertips



Visible Light Pictures Align with Thermal Images



- LED Lamp
- Laser Pointer



Superior MSX Thermal Imaging up to 76,800 Pixels for Longer Range

Built Rugged to Withstand a 2 Meter Drop

Simple, One-Handed Operation

More E40, E50, and E60 Productivity and Imaging Features

- Incredible Choices Four models with resolutions ranging from 160 x 120 up to 320 x 240.
- MSX Every model allows you to view and save images in stunning MSX mode as well as picture-in-picture to overlay thermal onto visible images for easy location orientation and clearer documentation.
- Multiple Measurements Add up to 3 box areas and 3 moveable spots with the touchscreen to gather detailed temperature information.
- Perpetual Battery Operation 2-bay charger and spare battery option means plenty of power to keep you running
- MeterLink® Measure more than temperature by connecting compatible clamp & moisture meters to E-Series cameras via Bluetooth to annotate images to further support findings.
- Reliable Measurements Accuracy calibrated within 2% or +/-2°C to meet the standard you can always trust FLIR



Auto-Orientation Keeps Diagnostics Overlays Upright



FLIR T-Series

or Intensive IR Inspections

Look high and low comfortably all day and get those hero shots effortlessly with T-Series, thermal imaging's most flexible and highest resolution hand-held cameras. Scan targets from the toughest angles without stress with our unique rotating optical block that lets you point the lens up or down while keeping the display relaxed at eye level. And take advantage of FLIR's other industry-first features, including MSX enhancement to help you image more clearly and isolate problems even faster.



T420 & T440 Features

- Superior IR Images Sharp thermal resolution at 76,800 pixels for solid accuracy from farther away.
- Advanced Optics The widest array of lens options to fit the view and spot size you need for your application.
- MSX Enhancement Multi-Spectral Dynamic Imaging adds visible spectrum definition to IR images in real time for extraordinary thermal detail that instantly highlights and orients problem locations.
- Scalable P-i-P Overlay thermal images onto visible light pictures as an alternative reference.
- Delta T & Multiple Measurement Tools Powerful onscreen analytics include differential temperature, 5 measurement spots, 5 box areas, isotherm and more for detailed diagnostics
- Sketch on IR/Visual Draw circles and pointers on stored images right from the touchscreen to highlight points of interest*
- Annotation Add voice or text comments to images or use the touchscreen to sketch notes and drawings; include additional measurements with MeterLink -enabled clamp and moisture meters.
- Humidity & Insulation Alarms Available on bx models to quickly alert you to detected moisture intrusion and insulation issues.
- Compass Adds camera pointing direction to every image for additional location documentation



With MSX Enhancement



Joystick & Large Backlit
Buttons for Gloved Operation

3.5" Bright Touchscreen for
Quick Access to Images,
Camera Tools, & Analytics

T6 Su En

T640 Viewfinder Makes
Surveys in the Brightest
Environments Even Easier

Large 4.3" Touchscreen Puts Fast Tools at Your Fingertips

T640

FLIR Tools Mobile App Connectivity to Apple® and Android™ Devices for Fast Image Transfer, Processing, and Sharing Plus Streaming Video & Remote Control



T620 & T640 Features

- Highest IR Resolution in Its Class Crisp thermal images with 307,200 pixels (640×480) for the best detection, pictures, and temperature measurements from long range.
- Advanced Optics A range of lens options includes our new, light 7° telephoto lens that provides astounding clarity, accuracy, and portability for imaging overhead and distant targets.
- Continuous Auto Focus Keeps your image sharp automatically no matter where you aim for the highest clarity, accuracy, and efficiency*
- MSX Image Enhancement Onboard and real time, MSX adds visible spectrum definition
 to IR images for extraordinary thermal detail that instantly highlights and orients problem
 locations.
- Thermal Fusion & P-i-P Blend thermal and visible light images onscreen as another way to identify targets and locations easily; use fusion "threshold" to isolate hotspots in a scene.
- More Measurement Tools Report all the details with 10 measurement spots, 5 box areas, Delta T temperature differential, isotherm, and auto hot/cold markers
- Sketch on IR/Visual Draw circles, pointers, and notes on stored images using the touchscreen to highlight points of interest.*
- GPS Built-in GPS automatically adds location data to images for including in reports

*Available on T640 only



With MSX Enhancement



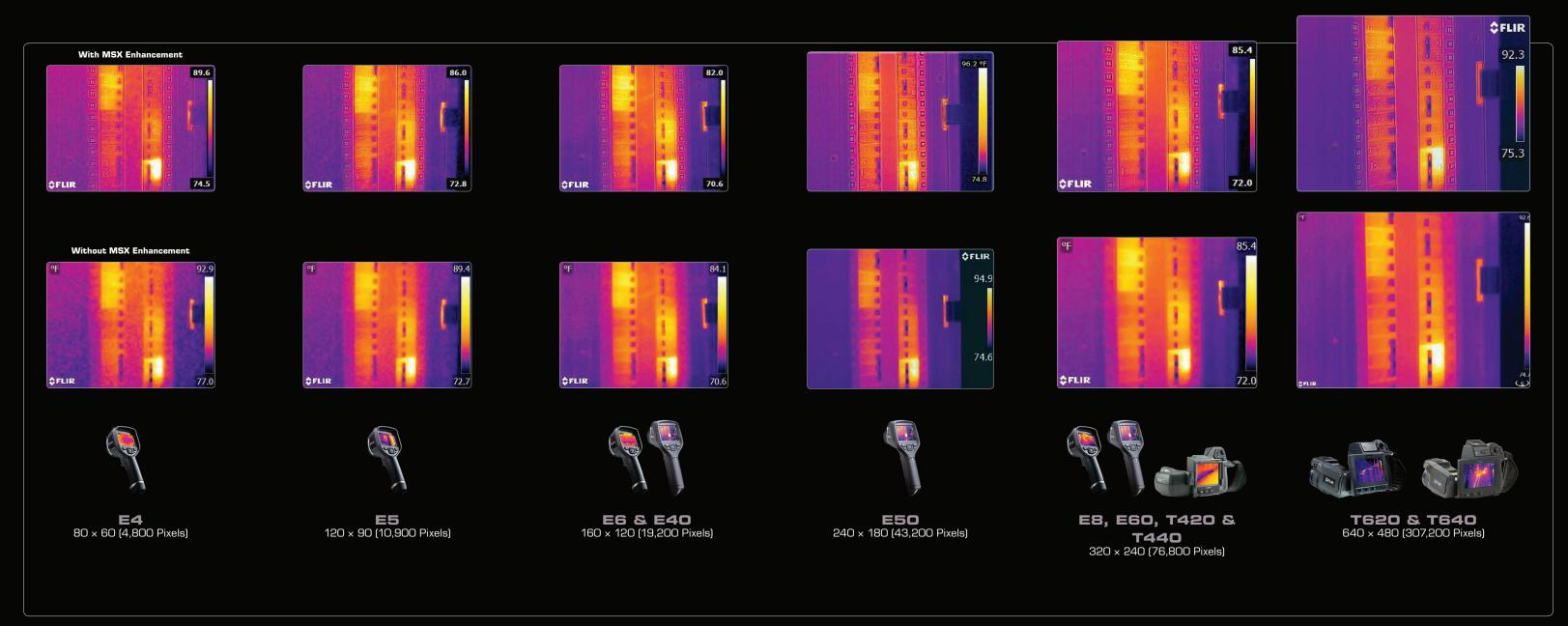
Sketch on IR

^{*}Available on T440 only

Which FLIR Thermal Camera Resolution is Right for You?

chool IR thermometer with a serious thermal imaging tool. Perhaps you andards and gives you a wider field of view to scan larger areas. Or

higher resolutions for greater image detail and temperature accuracy that helps tell the story even better. Whatever your infrared inspection program or business calls for, FLIR offers the best choice of resolutions, features, and innovations to create the right mix and the right fit.







Imaging Specifications







											THE REAL PROPERTY.
Specifications	Point & Shoot				Performance			High-Performance			
Model	E4	E5	E 6	E8	E40	E50	E60	T420	T440	T620	T640
Accuracy		±2% (r 2°C			±2% or 2°C			±2% or 2°C		
IR Pixel Resolution	4,800 10,800 19,200 76,800 (80 × 60) (120 × 90) (160 × 120) (320 × 240)			19,200 (160 × 120)			76,800 (320 × 240)		307,200 (640 × 480)		
Thermal Sensitivity	<0.15℃	<0.10°C	<0.06°C	<0.06°C	<0.07°C	<0.0	5°C	<0.045°C		<0.04°C	<0.035°C
Temperature Range	-4° F to 482°F (-20° to 250°C)				-4° F to 1,202°F (-20°C to 650°C)			-4°F to 1,202°F (-20°C to 650°C) Optional to 2,192°F (1,200°C)	-4°F to 2,192°F (-20°C to 1,200°C)	-40°F to 1,202°F (-40°C to 650°C) Optional: to 3,632°F (2,000°C)	-40°F to 3,632°F (-40°C to 2,000°C)
Display Size/Format	3.0"/Landscape				3.5"/ Landscape			3.5"/Landscape 4.3"		4.3"/Landsca	pe (Widescreen)
Auto Orientation	_	_	_	_	•	•	•	_	_	_	_
MSX® Thermal Image Enhancement	•	•	•	•	•	•	•	•	•	•	•
Viewfinder	_	_	_	_	_	_	_	_	_	_	•
Measurement Modes	Spot 2 modes: 1 Spot (center); 1 Area Box (Min/Max); (center) mode 2 modes: 1 Spot (center); 1 Area Box (Min/Max); (sotherm (above/below)			5 modes: 3 Spots; 3 Area Boxes (Min/Max); Color Alarm – blue below or red above set Temp.;Auto hot/cold spot; Delta T			6 modes: 5 Spotmeters, 5 Area Boxes, Isotherm, Auto hot/cold spot, Delta T and 1 live line profile		6 modes: 10 Spots, 5 Area Boxes/Circles, Isotherm, Auto hot/cold spot, Delta T and 1 live line profile		
Spot mode	Center/Fixed				3 moveable			5 moveable		10 moveable	
Frame Rate	9 Hz				60Hz			60 Hz		30 Hz	
Field of View	45° × 34°				25° × 19°			25° × 19°			
Optional Lenses	_	_	_	_	2: 15° Telephoto; 45° Wide Angle			6: 6°, 15° Tele, 45° Wide, 90°; 6: 7° & 15° Tele, 45° Wide; Close up: 100, 50 µm Close-up: 80, 100, 50µm			Tele, 45° Wide;), 100, 50µm
Focus		Focus	free			Manual			Manual 8	& Automatic	
Continuous Auto Focus	_	_	_	_	_	_	_	_	_	_	•
Min. Focus Distance		1.6 ft.	(O.5m)			1.31 ft (0.4 m)		1.31 ft	(0.4 m)	0.82 ft	(0.25 m)
Radiometric JPEG via USB	•	•	•	•	•	•	•	•	•	•	•
Radiometric JPEG to SD Card	_	_	_	_	•	•	•	•	•	•	•
MPEG4 to SD (non-radiometric IR)	_	_	_	_	•	•	•	•	•	•	•
Thermal color palettes	3: Iron, Rainbow, and Gray				7: Arctic, White hot, Black hot, Iron, Lava, Rainbow, and Rainbow High Contrast			6: Arctic, Gray, Iron, Lava, Rainbow, and Rainbow High Contrast			
FLIR Tools for PC and Mac	•	•	•	•	•	•	•	•	•	•	•
Battery Operating Time		~4	hrs			>4hrs		>4	lhrs	>2.5 hrs	>2.5 hrs
Built-in Digital Camera	640 x 480				3.1 MP			3.1 MP		5 MP	
Built-in Illuminator LED	_	_	_	_	•	•	•	•	•	•	•
Touchscreen	_	_	_	_	•	•	•	•	•	•	•
Digital Zoom	_	_	_	_	2×	4:	×	4×	8×	4x	8x
MeterLink® connectivity	_	_	_	_	•	•	•	•	•	•	•
Laser Pointer + Laser Locator (on IR image)	_	_	_	_	•	•	•	•	•	•	•
Compass	_	_	_	_	_	_	_	•	•	•	•
GPS	_	_	_	_	_	_	_	•	•	•	•
IR Window Correction	_	_	_	_	•	•	•	•	•	•	•
Delta T	_	_	_	_	•	•	•	•	•	•	•
Picture in Picture	_	_	Fixed PIP	Fixed PIP	Fixed PIP	Scalab	le PIP		Scalable 6	S. Moveable	
Thermal/Visual Fusion	_	_	_	_	_	_	_	•	•	•	•
Onscreen Sketching	_	_	_	_	_	_	_	•	•	•	•
Sketch on IR/Visual Image	_	_	_	_	_	_	_	_	•	_	•
Voice/Text Annotation	_	_	_	_	•	•	•	•	•	•	•
FLIR Tools Mobile Wi-Fi app	_	_	_	_	•	•	•	•	•	•	•
Streaming Video via Wi-Fi app	_	_	_	_	•	•	•	•	•	•	•
Remote Control via Wi-Fi app	_	_	_	_	_	_	_	•	•	•	•
Drop (2 meter/6.6 feet)	•	•	•	•	•	•	•	_	_	_	_
Weight (including battery)	1.27 lbs (0.575 kg)				1.94 lbs (0.88 kg)			1.94 lbs	1.94 lbs (0.88 kg) 2.87 lbs (1.3 kg)		



The Infrared Training Center

Thermal Imaging Heroes Needed: Be Ready to Answer the Call

Today's cameras are simple to turn on, point at a target, and start capturing stills or video clips. Determining whether you're seeing a problem, analyzing your images, navigating your free software, and developing an accurate, actionable report is what's going to make you a thermography hero. That's going to require some training. The Infrared Training Center (ITC)—FLIR Systems' education arm—wants to see you succeed.

The greater your knowledge about thermal imaging, the greater the dividends you'll realize for your company and your career. The ITC offers classes for practically every application, from free online courses to advanced training that can certify you as a thermography expert.

Come to classes at our training center or at one of our many regional classes. On-site training at your facility is also available if you would like to certify a group of 10 or more. For a complete list and schedule of courses and more information, visit www.infraredtraining.com or call 1.866.872.4647.







About FIIR

All infrared cameras are not created equal, because infrared camera manufacturers are not all the same. FLIR stands above the rest.

The largest commercial infrared company in the world, FLIR has nearly 50 years of experience building and integrating high-performance infrared cameras, giving us a command of these specialized technologies that no one else can touch.

FLIR's products are at work every day saving lives, protecting our troops overseas, and helping to keep borders and facilities safe.

Now, FLIR's cameras are available for your personal use, too. You can have a FLIR on your boat, your car, or even as a home security camera. The same FLIR technology in your maintenance camera is in Audi and BMW cars as a pedestrian detection system. And if you enjoy hunting and outdoor actives, there's an inexpensive FLIR for you too. You might not know FLIR by name, but you have been seeing our products at work since the 1960's.

If you are looking for infrared camera products, you've come to the right place.



